REVIEW ARTICLE

Evolutionary and pulsational properties of white dwarf stars

Leandro G. Althaus · Alejandro H. Córsico · Jordi Isern · Enrique García-Berro

Received: 1 January 2010 © Springer-Verlag 2010

Abstract White dwarf stars are the final evolutionary stage of the vast majority of stars, including our Sun. Since the coolest white dwarfs are very old objects, the present population of white dwarfs contains a wealth of information on the evolution of stars from birth to death, and on the star formation rate throughout the history of our Galaxy. Thus, the study of white dwarfs has potential applications in different fields of astrophysics. In particular, white dwarfs can be used as independent reliable cosmic clocks, and can also provide valuable information about the fundamental parameters of a wide variety of stellar populations, such as our Galaxy and open and globular clusters. In addition, the high densities and temperatures characterizing white dwarfs

L. G. Althaus (
) · A. H. Córsico

Facultad de Ciencias Astronómicas y Geofísicas, Universidad Nacional de La Plata, Paseo del Bosque s/n, La Plata 1900, Argentina

e-mail: althaus@fcaglp.unlp.edu.ar

L. G. Althaus · A. H. Córsico

Instituto de Astrofísica La Plata, IALP, CONICET-UNLP, La Plata, Argentina

A. H. Córsico

e-mail: acorsico@fcaglp.unlp.edu.ar

J. Isern

Facultat de Ciències, Institut de Ciències de l'Espai, CSIC, Campus de la UAB, Torre C-5, 08193 Bellaterra, Spain

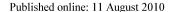
J. Isern · E. García-Berro

Institut d'Estudis Espacials de Catalunya, c/Gran Capità 2–4, Edif. Nexus 104, Barcelona 08034, Spain e-mail: isern@ieec.fcr.es

🖆 Springer

E. García-Berro

Departament de Física Aplicada, Universitat Politècnicade Catalunya, c/Esteve Terrades 5, Castelldefels 08860, Spain e-mail: garcia@fa.upc.edu



allow these stars to be used as cosmic laboratories for studying physical processes under extreme conditions that cannot be achieved in terrestrial laboratories. Last but not least, since many white dwarf stars undergo pulsational instabilities, the study of their properties constitutes a powerful tool for applications beyond stellar astrophysics. In particular, white dwarfs can be used to constrain fundamental properties of elementary particles such as axions and neutrinos and to study problems related to the variation of fundamental constants. These potential applications of white dwarfs have led to renewed interest in the calculation of very detailed evolutionary and pulsational models for these stars. In this work, we review the essentials of the physics of white dwarf stars. We enumerate the reasons that make these stars excellent chronometers, and we describe why white dwarfs provide tools for a wide variety of applications. Special emphasis is placed on the physical processes that lead to the formation of white dwarfs as well as on the different energy sources and processes responsible for chemical abundance changes that occur along their evolution. Moreover, in the course of their lives, white dwarfs cross different pulsational instability strips. The existence of these instability strips provides astronomers with a unique opportunity to peer into their internal structure that would otherwise remain hidden from observers. We will show that this allows one to measure stellar masses with unprecedented precision and to infer their envelope thicknesses, to probe the core chemical stratification, and to detect rotation rates and magnetic fields. Consequently, in this work, we also review the pulsational properties of white dwarfs and the most recent applications of white dwarf asteroseismology.

Keywords Stars: evolution · Stars: white dwarfs · Stars: interiors ·

Stars: oscillations

1 Introduction

White dwarf stars are the final evolutionary stage of the vast majority of stars. Indeed, more than 97% of all stars, including our Sun, are expected ultimately to end their lives passively, getting rid of their outer layers and forming white dwarfs. For this reason, the present population of white dwarfs contains valuable information about the evolution of individual stars from birth to death and about the star formation rate throughout the history of our Galaxy. These stellar remnants are the cores of low- and intermediate-mass hydrogen-burning stars, and have no appreciable sources of nuclear energy. Hence, as time passes by, white dwarfs will slowly cool and radiate the stored thermal energy, becoming dimmer and dimmer.

Interest in the study of white dwarf stars in recent years has been triggered in part by their importance with regard to some open questions in other fields of astrophysics—see the recent reviews of Winget and Kepler (2008) and Fontaine and Brassard (2008), and also the valuable early reviews on the physics and evolutionary properties of white dwarfs of Koester and Chanmugam (1990) and D'Antona and Mazzitelli (1990). The huge amount of high-quality observational data of these stars, obtained from both spaceborne observatories and ground-based telescopes, has made it possible to use the white dwarf cooling sequence as independent age and distance indicators for a



wide variety of stellar populations. In fact, accurate knowledge of the rate at which white dwarfs cool constitutes a fundamental issue and provides an independent cosmic clock to constrain the age and previous history of the Galactic populations including the disk (Winget et al. 1987; García-Berro et al. 1988a,b; Hernanz et al. 1994; Torres et al. 2002) and globular and open clusters (Richer et al. 1997; Von Hippel and Gilmore 2000; Hansen et al. 2002, 2007; Von Hippel et al. 2006; Winget et al. 2009; García-Berro et al. 2010). In addition, because white dwarf progenitors lose their outer layers—which are carbon, nitrogen, and oxygen rich—at the top of the asymptotic giant branch (AGB), they are significant contributors to the chemical evolution of the Galaxy. More than 10,000 spectroscopically identified white dwarfs with determined effective temperatures ($T_{\rm eff}$) and gravities (log g) have been detected to date (Kleinman et al. 2004; Kepler et al. 2007), giving us the opportunity to explore the white dwarf mass distribution, which ultimately provides insights into mass-loss processes during stellar evolution and the mass budget of the Galaxy.

White dwarfs usually play a key role in some types of interacting binaries, such as cataclysmic variables, where mass transfer from a companion star onto the white dwarf gives rise to very strong energetic events. In addition, white dwarfs in binary systems are the candidate progenitors of type Ia supernovae, which are thought to be the result of the explosion of a white dwarf exceeding the Chandrasekhar limit due to accretion from a mass-losing companion star. Understanding the evolutionary and structural properties of white dwarfs helps to improve our knowledge of supernova events, with important underlying implications for cosmology. Also, the presence of white dwarfs in binary systems with millisecond pulsar companions allows the age of millisecond pulsars to be constrained and thereby the timescale for magnetic field decay (van Kerkwijk et al. 2005).

Surveys carried out by the MACHO team (Alcock et al. 1995, 1997, 2000) suggest that a substantial fraction of halo dark matter could be in the form of very cool white dwarfs. Since then, the EROS (Lasserre et al. 2000; Goldman et al. 2002; Tisserand et al. 2007), OGLE (Udalski et al. 1994), MOA (Muraki et al. 1999), and SuperMA-CHO (Becker et al. 2005) teams have monitored millions of stars during several years in both the Large Magellanic Cloud (LMC) and the Small Magellanic Cloud (SMC) to search for microlensing events. Most of them have challenged the results of the MACHO experiment—see, for instance, Yoo et al. (2004) and references therein. In addition, there have been claims that white dwarfs could be the stellar objects reported in the Hubble Deep Field (Ibata et al. 1999; Méndez and Minniti 2000). However, these claims remain inconclusive for lack of spectroscopic identifications. The Hubble Deep Field South has provided another opportunity to test the contribution of white dwarfs to Galactic dark matter. In particular, three white dwarf candidates among several faint blue objects which exhibit significant proper motion have been found recently (Kilic et al. 2005). They are assumed to belong to the thick-disk or halo populations. If these are spectroscopically confirmed, this would imply that white dwarfs account for $\lesssim 10\%$ of Galactic dark matter, which would fit comfortably within the results of the EROS team. All in all, the study of the white dwarf population has important ramifications for our understanding of the structure and evolution of the Milky Way (Díaz-Pinto et al. 1994; Isern et al. 1998; Torres et al. 1998; Torres et al. 2001, 2002, 2008; García-Berro et al. 2004, 1999; Castanheira et al. 2007).



Besides the implications of the white dwarf cooling theory for the study of stellar populations, white dwarfs constitute also extremely interesting objects in their own right. Typically, the mass of white dwarfs is about half that of the Sun, and their size resembles that of a planet. Their compact nature translates into large average densities, large surface gravities, and low luminosities. At the extremely high densities of white dwarfs, electrons become degenerate and quantum mechanics—the Pauli principle—determines their equation of state, their structure, and the existence of a limiting mass above which no stable white dwarf can exist (Chandrasekhar 1939). These properties turn white dwarfs into extremely attractive objects as cosmic laboratories to study numerous physical processes under extreme conditions that cannot be achieved in terrestrial laboratories. Just to indicate a few, we mention the equation of state, crystallization, and physical separation processes at very high density (García-Berro et al. 1988a,b, 2010; Isern et al. 1991; Segretain et al. 1994; Isern et al. 1997; Winget et al. 2009), the physics of neutrino emission (Winget et al. 2004), the existence of axions (Isern et al. 2008), and the variation of fundamental constants (García-Berro et al. 1995). The study of the structure and evolution of white dwarfs thus allows us to test our current understanding of the behavior of matter at extreme densities and pressures.

In the course of their evolution, white dwarfs cross several pulsational instability phases. The pulsational pattern of variable white dwarfs has become a powerful tool for probing their inner regions that would otherwise remain inaccessible to direct observation (Fontaine and Brassard 2008; Winget and Kepler 2008). The recent development of white dwarf asteroseismological techniques, combined with improvements in the evolutionary models for these stars, have allowed some key problems in astrophysics to be addressed, such as the core chemical composition of low-mass stars and the implications for thermonuclear reaction rates, and the theory of crystallization at high densities. In addition, pulsating white dwarfs are powerful tools which have applications beyond stellar astrophysics. In particular, pulsating white dwarfs can be used to constrain the properties of elementary particles, such as axions and neutrinos (Isern et al. 1992, 2010; Córsico et al. 2001b).

All these potential applications of white dwarfs have led to renewed interest in the calculation of full evolutionary models for these stars. In this work we discuss the essentials of the physics of white dwarf evolution in order to understand the reasons that make these stars excellent chronometers and potential tools with a wide variety of applications. In Sect. 2, we describe a simple model for white dwarf evolution, making use of the fact that these stars are strongly degenerate stellar configurations, and thus taking advantage of the fact that the mechanical and thermal structures can be treated separately. This simple model will allow us to understand white dwarf evolution as a simple cooling process. In Sect. 4, we describe the predictions obtained from the full theory of stellar evolution, based on our present understanding of the physical processes occurring in the interior of these stars. In Sect. 5, special emphasis is placed on the formation and evolution of H-deficient white dwarfs. We discuss the pulsational properties and asteroseismological tools in Sects. 6-8. Furthermore, we discuss as well the most recent asteroseismological results for the different classes of pulsating white dwarfs, in Sect. 9. The observational aspects of white dwarfs are briefly touched upon. The interested reader is referred to the review articles of Koester



(2002) and Hansen and Liebert (2003) for general overviews of the field, Barstow (2006) for hot white dwarfs, and Winget and Kepler (2008) and Fontaine and Brassard (2008) for recent accounts of the observational aspects and applications of pulsating white dwarfs. However, we will discuss in some detail the statistical properties of the white dwarf population, and in particular the white dwarf luminosity function.

2 The essentials of white dwarfs

2.1 A historical perspective

White dwarf stars have captured the attention of astronomers since their early discovery in 1914, when H. Russell (Russell 1914) noticed that the star now known as 40 Eridani B was located well below the main sequence on the Hertzsprung–Russell diagram (Fig. 1). He rapidly realized that this star was characterized by a very small radius (hence the "dwarf" in the name), comparable to the size of the Earth. However, a major puzzle was posed by the discovery that the companion star to Sirius, Sirius B, was also a white dwarf. The determination of the spectral type (Adams 1915) and luminosity of Sirius B provided the first estimate of its radius. Because the mass of this star was known to be about $1 M_{\odot}$, it was possible to infer the mean density of a white dwarf for the first time: 5×10^4 g/cm³. The measurement of the gravitational redshift by Adams (1925) resulting from the strong gravity of Sirius B provided an independent test of the high density of this white dwarf, and at the same time a confirmation of general relativity. It is nonetheless interesting to note that nowadays the accepted value of the effective temperature of the star is much larger than the originally estimate, thus implying a much larger average density of about 10^6 g/cm³.

It was clear to astronomers that these stars were indeed a new class of star, quite different from ordinary stars. However, the extraordinary value of the density derived for Sirius B was difficult to explain at that time, and the answer had to wait until the advent of quantum mechanics. In fact, the existence of white dwarfs provided one of the first tests of the quantum theory of matter and a demonstration of the Pauli exclusion principle for electrons. The realization that completely degenerate electrons were the source of internal pressure in the interior of white dwarfs (Fowler 1926) led to the conclusion that white dwarfs should be stable objects, and established the study of the zerotemperature configurations. Subsequent investigations by Anderson (1929), Stoner (1930), and Chandrasekhar (1931) demonstrated the fundamental conceptual coupling of relativity and quantum statistical mechanics, which yielded another key breakthrough, i.e., the existence of a limiting mass, where gravitational forces overwhelm degenerate electron pressure, and above which no stable white dwarf can exist. This limiting mass, also known as the Chandrasekhar limiting mass, constitutes one of the most important concepts in stellar astrophysics, and it is responsible for the differences in the evolutionary properties of low- and high-mass stars and in their final outcomes.

2.2 Mass distribution

The number of known white dwarfs increased significantly from 1 in 1914 in the first Hertzsprung–Russell diagram to about 1,000 in the 1970s as a result of targeted



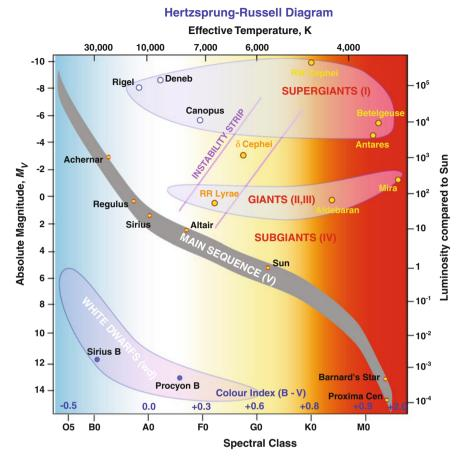


Fig. 1 Hertzsprung–Russell diagram. The location of white dwarfs is clearly seen below the main sequence. From R. Hollow, CSIRO

searches for high-proper-motion stars. More recently, imaging surveys provided by the Sloan Digital Sky Survey (SDSS) have greatly expanded the number of spectroscopically identified white dwarfs to about 10,000 (Eisenstein et al. 2006), including the detection of ultracool white dwarfs, pulsating H-rich white dwarfs, and H-deficient white dwarfs. This increase in the number of detected white dwarfs has extraordinarily improved our knowledge of the white dwarf luminosity and mass functions. In addition, spectroscopy of this much enlarged sample led to the discovery of new and interesting species of degenerate stars (Eisenstein et al. 2006; Koester et al. 2009).

It is now accepted that white dwarfs constitute the end-product of all stars with initial mass up to $\sim 11\,M_\odot$ (Siess 2007). Most of the mass of a typical white dwarf is contained in its core, which is made of the products of He burning, mostly carbon and oxygen. Small amounts of H and He are left over after the mass-loss phases have ended. Taking into account the previous thermonuclear history and the efficiency of gravitational settling, it is expected that the structure of a typical white dwarf



corresponds to that of a compositionally stratified object with mass of about $0.6\,M_\odot$, consisting of a carbon–oxygen core surrounded by a thin, He-rich envelope—of at most $0.01\,M_\odot$ —surrounded itself by a thinner H-rich layer of $\sim 10^{-4}\,M_\odot$. Although very thin, the outer layers are extremely opaque to radiation and regulate the energy outflow of the star, thus playing a crucial role in white dwarf evolution.

An important property of the white dwarf population is their mass distribution, which conveys information about the evolution of our Galaxy. From the mass distribution of white dwarfs it is possible to constrain the late stages of stellar evolution, since it reveals the amount of mass lost during the lifetime of the star from the main sequence (Liebert et al. 2005). The surface gravities and effective temperatures of white dwarfs are usually determined from model atmosphere fits to spectral lines. On average, it turns out that white dwarfs are characterized by surface gravities $\log g \simeq 8$. Coupled with theoretical mass-radius relations, this yields an average mass of $M \approx 0.6 M_{\odot}$. In passing, we note that, for cool white dwarfs, H and He spectral lines are not visible and the stellar radius (and mass) have to be inferred from accurate trigonometric parallaxes and mass-radius relations. Typical white dwarf mass distributions (Fig. 2) show that the values of the masses of most white dwarfs cluster around this value (Kepler et al. 2007), with a tail extending towards high stellar masses. The rather narrow mass distribution of white dwarfs is a remarkable characteristic of these stars. Massive white dwarfs have spectroscopically determined masses within 1.0 and 1.3 M_{\odot} and are believed to harbor cores composed mainly of oxygen and neon-at least for nonrotating stars (Domínguez et al. 1996; Ritossa et al. 1996)—in contrast to average-mass white dwarfs, for which carbon-oxygen cores are expected. The existence of such massive white dwarfs has been suggested to be the result of the merger of two average-mass white dwarfs in close binaries (Guerrero et al. 2004; Lorén-Aguilar et al. 2009) or of the evolution of heavy-weight intermediate-mass single stars that have experienced repeated carbon-burning shell flashes (Ritossa et al. 1999). Finally, the white dwarf mass distribution comprises a population of low-mass remnants. Because low-mass progenitors would need exceedingly high ages to reach the white dwarf stage, these low-mass white dwarfs are mostly produced in binary systems, where the stellar evolution has been truncated by mass transfer (Sarna et al. 1999).

2.3 The white dwarf luminosity function

Fifty years ago (Schmidt 1959) it was first recognized that the coolest and faintest white dwarfs are remnants of the earliest stars formed in the Solar neighborhood, and that the cooling theory which we will review below could be very useful to estimate the time elapsed since star formation started in the Galactic disk. The fundamental tool for studying the properties of the white dwarf population is the white dwarf luminosity function, which is defined as the number of white dwarfs per cubic parsec and unit bolometric magnitude (or luminosity) as a function of the bolometric magnitude (or luminosity). The white dwarf luminosity function not only can provide valuable information about the age, structure, and evolution of our Galaxy but also provides an independent test of the theory of dense plasmas (Isern et al. 1997, 1998). Also, it directly constrains the current death rate of low- and intermediate-mass stars



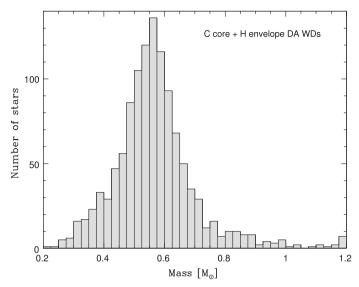


Fig. 2 Mass distribution of H-rich white dwarfs with $T_{\rm eff} > 12,000$ K. The peak mass is located at $M = 0.562 \, M_{\odot}$. From Madej et al. (2004). Reproduced by permission of ESO

in the local neighborhood which, in turn, provides an important tool to evaluate prewhite-dwarf stellar evolutionary sequences. Furthermore, the relative simplicity of the structure and evolution of white dwarfs makes them extremely useful as astroparticle physics laboratories (Raffelt 1996; Córsico et al. 2001b). However, in order to use the white dwarf luminosity function to attack these astrophysical problems, it is necessary to have good observational data, good evolutionary models, and good input physics. Three decades later, the white dwarf luminosity function has helped in dealing with all these problems and many more. The observational white dwarf luminosity function, and its uses and inherent limitations, have been discussed over the years in a number of excellent papers (Weidemann 2000; Méndez and Ruiz 2001; Bergeron et al. 2001; Hansen and Liebert 2003).

At the present time, the most promising source of large numbers of new white dwarfs in both the disk and halo is the SDSS (York et al. 2000). Thus far, about 10,000 white dwarfs have been identified in the SDSS (Harris et al. 2006; Eisenstein et al. 2006; DeGennaro et al. 2008) using the reduced proper-motion diagram first described in Luyten (1922). For this sample, the disk white dwarf luminosity function was constructed using improved proper motions based on comparison of positions between the SDSS and USNO surveys, high-quality ugriz photometry, and improved atmospheric models. The resulting white dwarf luminosity function is surprisingly smooth and drops off abruptly at $M_{\text{bol}} = 15.3$ (Fig. 3).

2.4 Spectroscopic classification

Traditionally, white dwarfs have been classified into two distinct families according to the main constituent of their surface. Spectroscopic observations reveal that the surface



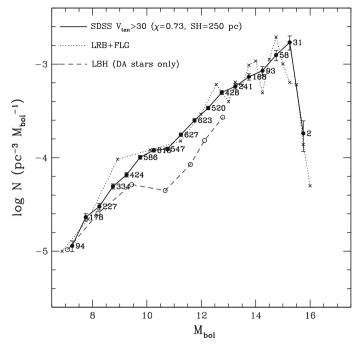


Fig. 3 Luminosity function of disk white dwarfs derived from the SDSS, from Harris et al. (2006). Reproduced by permission of the AAS

composition of most white dwarfs consists almost entirely of H with at most traces of other elements. These are the so-called DA white dwarfs, and they comprise about 85% of all white dwarfs (see Eisenstein et al. 2006 and references therein). To the other family belong the H-deficient white dwarfs with He-rich atmospheres, usually known as non-DA white dwarfs, which make up almost 15% of the total population. H-deficient white dwarfs are thought to be the result of late thermal flashes experienced by post-AGB progenitors or of merger episodes. The non-DA white dwarfs are usually divided into several different subclasses: the DO spectral type (with effective temperatures $45,000 \,\mathrm{K} \leq T_{\mathrm{eff}} \leq 200,000 \,\mathrm{K}$) that shows relatively strong lines of singly ionized He (HeII), the DB type (11,000 K $\leq T_{\rm eff} \leq 30,000$ K), with strong neutral He (HeI) lines, and the DC, DQ, and DZ types ($T_{\rm eff} < 11,000 \, {\rm K}$) showing traces of carbon and metals in their spectra. As a DO white dwarf evolves, the HeII recombines to form HeI, ultimately transforming into a DB white dwarf. The transition from DO to the cooler DB stage is interrupted by the non-DA gap (that occurs at $30,000 \,\mathrm{K} < T_{\mathrm{eff}} < 45,000 \,\mathrm{K}$) where few objects with H-deficient atmospheres have been observed (Eisenstein et al. 2006). To this list, we have to add those white dwarfs with hybrid atmospheres or peculiar abundances, and the recent discovery of two white dwarfs with oxygen-rich atmospheres (Gänsicke et al. 2010), and a new white dwarf spectral type with carbon-dominated atmosphere, the "hot DQ" white dwarfs, with $T_{\rm eff} \sim 20,000 \, {\rm K}$ (Dufour et al. 2007, 2008a). Hot DQ white dwarfs are thought to be



the cooler descendants of some PG 1159 stars, and the result of convective mixing at smaller effective temperatures (Dufour et al. 2008a; Althaus et al. 2009b).

Although this classification is in line with our understanding that most giant stars will evolve into white dwarfs with either H-rich atmospheres or H-deficient composition, the existence of some of these white dwarfs poses a real challenge to the theory of stellar evolution, which cannot adequately explain their origin. Finally, there is ample observational evidence that individual white dwarfs undergo spectral evolution, i.e., the surface composition of a given white dwarf may change as it evolves as a result of competing processes such as convection, mass-loss episodes, accretion, radiative levitation, and gravitational settling. The interplay between these processes may help to understand the different evolutionary paths that white dwarfs may follow as the surface temperature decreases (Fig. 4). For instance, the empirical evidence that the ratio of DA to non-DA white dwarfs changes with effective temperature and the existence of the non-DA gap are interpreted as results of changes in the surface composition from He-dominated to H-dominated and vice versa as evolution proceeds. Also, the presence of traces of H in the outer layers of the hot H-deficient white dwarfs like PG 1159s or DOs can turn the spectral type of these white dwarfs into that of a DA type as a result of gravitational settling.

White dwarfs span a wide range of both effective temperatures and luminosities. Values of $T_{\rm eff}$ range from about 150,000 K for the hottest members to 4,000 K for the coolest degenerate dwarfs. The stellar luminosity ranges from roughly 10^3 to about 10^{-5} L_{\odot} for the faintest observed white dwarfs. The majority of known white dwarfs have temperatures higher than the Sun (hence the "white" in their name). Because of the intrinsic faintness of most white dwarfs, quantitative studies of these stars, traditionally based on photometric and spectroscopic observations, are restricted to nearby objects. Hence, the vast majority of observed white dwarfs are representative of the solar neighborhood. Other observational techniques and the advent of large-scale ground-based surveys and deep Hubble Space Telescope exposures have revealed the presence of white dwarf populations located well beyond our own neighborhood, such as in distant open and globular clusters and, most probably, in the Galactic halo, thus enabling us to extract information and constrain the properties of such populations.

2.5 Simple treatment of white dwarf structure and evolution

As previously mentioned, white dwarfs have numerous applications in different fields of astrophysics. In particular, the use of white dwarfs as accurate cosmic clocks has led over the years to the development of detailed evolutionary models of these stars, including sophisticated constitutive microphysics. Before describing such models, we will discuss a simple treatment of white dwarf evolution. At the high densities of white dwarf interiors, matter is completely pressure-ionized and the chemical potential of the electron gas is much larger than the thermal energy. This means that the Fermi–Dirac distribution that characterizes electrons reduces to a step-like function. In particular, all the energy states up to the Fermi energy (ε_F) are occupied. Thus, to a very good approximation, electrons are almost completely degenerate, and those electrons with energies close to ε_F will make the largest contribution to the pressure. Hence, to a first



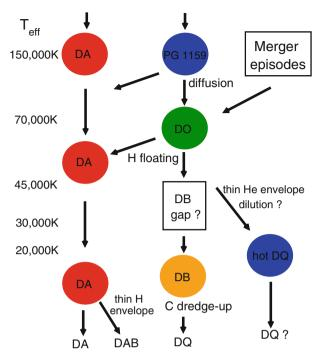


Fig. 4 Scheme of the several evolutionary paths that hot white dwarfs may follow as they evolve. The *left column* gives the effective temperature. Most white dwarfs are formed with H-rich envelopes (DA spectral type), and remain as such throughout their entire evolution (*second column*). H-deficient white dwarfs such as DOs may follow different paths, either from the hot and He-, carbon-, and oxygen-rich PG 1159 stars or from postmerger events. Traces of H in PG 1159s and DOs may lead to other white dwarf varieties. PG 1159 stars are also believed to be the predecessors of the recently discovered new class of white dwarfs: the hot DQs, with carbon-rich atmospheres. Accretion of metals by cool He-rich white dwarfs from interstellar medium or from circumstellar matter may lead to DZ white dwarfs

approximation, the mechanical structure of white dwarfs can be described in terms of a Fermi gas at zero temperature.

A key feature to understand the evolution of white dwarfs is that, in degenerate configurations, the mechanical and thermal structures are, to a good approximation, decoupled from each other and thus can be treated separately. This basic property of degenerate structures will allow us to derive a simple picture of how white dwarfs evolve with time and to discuss the role played by the different physical processes in the evolution of these stars. Indeed, the remaining thermal reservoir (which implies $T \neq 0$) is responsible for radiation and thus for the evolution of white dwarfs. Instead, for the mechanical structure, the limit T=0 is usually assumed. Accordingly, in what follows, we will treat the mechanical and thermal structures separately. We begin by describing the structure of white dwarfs, as given by the zero-temperature approximation. Then in Sect. 2.5.2 we will describe a simple model to understand the basic thermal properties of white dwarfs responsible for their evolution. We will show that evolution can be described essentially as a rather simple cooling process, where the



source of star luminosity is approximately provided by the change in the internal energy stored in the ions.

2.5.1 Zero-temperature approximation: Chandrasekhar's theory

In this approximation, the structure of a white dwarf is determined by the pressure of noninteracting, completely degenerate electrons. In the limit of complete degeneracy, the electron pressure can be easily derived by considering only the energy states up to ε_F . The pressure and mass density have the well-known form:

$$P = \frac{8\pi}{3h^3} \int_0^{p_F} \frac{(p^4/m_e) dp}{\sqrt{1 + (p/m_e c)^2}},$$

$$= A \left[x(x^2 + 1)^{1/2} (2x^2 - 3) + 3 \sinh^{-1}(x) \right]$$

$$\rho = C x^3,$$
(1)

where the dimensionless Fermi momentum is given by $x = p_F/m_e c$, $A = \pi m_e^4 c^5/3 h^3$, and $C = 8\pi m_e^3 c^3 \mu_e M_u/3 h^3$, and the rest of the symbols have their usual meaning. Note that this expression is valid for any relativistic degree.

For a spherically symmetric white dwarf at zero temperature, the equilibrium structure is specified by the equations of hydrostatic equilibrium and mass conservation

$$\frac{\mathrm{d}P}{\mathrm{d}r} = -\frac{Gm\rho}{r^2},$$

$$\frac{\mathrm{d}m}{\mathrm{d}r} = 4\pi r^2 \rho,$$
(2)

together with the equation of state given in Eq. 1 and the usual boundary conditions. Here, r is the radial coordinate and m is the mass inside a sphere of radius r.

Chandrasekhar (1939) showed that the problem can be reformulated into a secondorder differential equation for a dimensionless function with essentially two parameters that have to be specified: the chemical composition via the molecular weight per electron (μ_e) and the central density. To see this, note first that Eq. 2 can be recast in the form

$$\frac{\mathrm{d}}{\mathrm{d}r} \left(\frac{r^2}{\rho} \frac{\mathrm{d}P}{\mathrm{d}r} \right) = -4\pi G r^2 \rho. \tag{3}$$

Introducing the variables $\eta = r/\alpha$, $y = \sqrt{1 + x^2}$, and $\Phi = y/y_0$, it is straightforward to show

$$\frac{1}{\eta^2} \frac{\mathrm{d}}{\mathrm{d}\eta} \left(\eta^2 \frac{\mathrm{d}\Phi}{\mathrm{d}\eta} \right) = -\left(\Phi^2 - \frac{1}{y_0^2} \right)^{3/2},\tag{4}$$



where $y_0^2=x_0^2+1$ is related to the central density, ρ_0 , via Eq. 1, i.e., $\rho_0=C(y_0^2-1)^{3/2}$, and α is given by

$$\alpha = \left(\frac{2A}{\pi G}\right)^{1/2} \frac{1}{Cy_0}.\tag{5}$$

Equation 4 describes the structure of completely degenerate configurations based on the equation of state of a degenerate electron gas. It takes into account the gradual change from nonrelativistic to relativistic electrons, with increasing density. Equation 4 is solved numerically with the boundary conditions: $\Phi(0) = 1$ and $\Phi(\eta_I) = 1/y_0$, where $\eta_{\rm I}$ defines the radius of the stellar configuration, $R = \alpha \eta_{\rm I}$. For fixed value of $\mu_{\rm e}$, i.e., a given chemical composition, a one-parameter family of models is thus obtained by integrating Eq. 4 for different values of the central density, thus defining implicitly a relation between mass and radius such that, the more massive the star, the smaller its size. This is the famous mass-radius relation for white dwarf stars. In the limit $\rho \to \infty$, the relativistic "softening" of the equation of state (for relativistic electrons, $P \sim \rho^{4/3}$) causes the radius R to become zero, while the mass approaches a limiting value $5.826/\mu_e^2 M_{\odot}$, the Chandrasekhar limiting mass. According to our present understanding of stellar evolution, a core made of carbon and oxygen is expected for most white dwarfs. In this case, $\mu_e \approx 2$, and the Chandrasekhar mass becomes 1.45 M_{\odot} . For larger masses, gravitational forces overwhelm the electron pressure support, and no stable white dwarf can exist.

The theoretical mass-radius relation for white dwarfs, which can be improved by including corrections to the equation of state and finite-temperature effects, is an accepted underlying assumption in nearly all studies of white dwarfs properties, including the white dwarf mass distribution and the luminosity function, which in turn convey important information about Galactic evolution and about the late stages of stellar evolution. Because of this, it is essential to provide observational support for this theoretical relation. This means that it is necessary to obtain independent measures of the mass and radius of individual white dwarfs. The best way to do this is for white dwarfs in visual binaries, where the stellar mass can be inferred from Kepler's law and the radius can be obtained from a fit to the spectrum of the white dwarf atmosphere, once the distance to the binary system is known. Independent determinations of radius and mass can also be obtained from white dwarfs with measured gravitational redshifts in binary systems. Although independent mass and radius determinations are available for only a few white dwarfs, they strongly support the theoretical mass-radius relation and the existence of a limiting mass. Another remarkable consequence of these observational determinations is that they discard the existence of white dwarfs with H-rich cores. Note that, for white dwarfs with H-rich cores ($\mu_e \simeq 1$), the mass of the equilibrium configuration is much larger for a given stellar radius than that resulting from a carbon-oxygen composition. This is in agreement with the results of the stellar evolution theory, which predicts that H is burnt into heavier elements in evolutionary stages previous to white dwarf formation.

The Chandrasekhar limiting mass is one of the most important concepts in astrophysics. The existence of a limiting mass has strong implications not only for the theory of white dwarfs itself, but also for stellar evolution in general. This is particularly true



regarding the occurrence of mass-loss episodes: low-mass stars must lose a large fraction of their mass at some point of their evolution to end-up as white dwarfs with masses smaller than 1.4 M_{\odot} . Finally, the concept of the Chandrasekhar limiting mass is intimately connected with the most energetic events known in the Universe: supernovae. Those supernovae which do not show H in their spectra—known as type I supernova (SNIa), or thermonuclear supernovae—are thought to be the result of an instability of a white dwarf with a mass close to the Chandrasekhar mass. One of the two proposed mechanisms to explain the properties of SNIa involves a massive white dwarf progenitor in a binary system accreting from a nondegenerate companion—see Branch et al. (1995) and Kotak (2008) for a recent review. The second mechanism involves the merger of two white dwarfs with sufficiently large stellar masses due to the secular radiation of gravitational waves in a close binary system—see Lorén-Aguilar et al. (2009) and references therein for recent three-dimensional calculations of this phenomenon. In the first scenario, mass transfer from an accretion disk onto the massive white dwarf may cause the white dwarf to exceed the Chandrasekhar mass, thus leading to thermonuclear runaway and an explosion that completely disrupts the white dwarf. In the second scenario, the coalescence process may lead to high enough temperatures to ignite the degenerate merger remnant, leading again to the same final output. On the other hand, core-collapse supernovae arise from stars with degenerate cores with masses larger than the Chandrasekhar limiting mass.

2.5.2 Mestel's model of white dwarf evolution

The zero-temperature model described in the previous section provides an appropriate description of the mechanical structure of white dwarfs. However, white dwarfs are not zero-temperature stars. In fact, they are observed to have high surface temperatures and to lose energy, which implies the existence of temperature gradients, and consequently of higher interior temperatures. Thus, white dwarfs are not static objects and are expected to experience some kind of evolution. As we already mentioned, the advantage of dealing with degenerate configurations is that the mechanical and thermal properties are effectively decoupled from each other. This allows us to capture the main features of white dwarf evolution by means of a very simple model, which is often referred to as Mestel's model (Mestel 1952). Here, the problem of the evolution of white dwarfs reduces essentially to two main aspects. The first of these consists in the determination of the total energy content, *E*, of the star, whilst the second one is the determination of the rate at which this energy is radiated away.

The first problem involves detailed knowledge of the thermodynamics of the degenerate core of the white dwarf, which contains more than 99% of the mass, and the structure of which is specified, as mentioned above, by completely degenerate electrons (T=0). An important property of the core, which simplifies the evaluation of E, is that it is characterized by an almost constant temperature, T_c . This is because degenerate electrons are very efficient at transporting energy, and thus a very small temperature gradient is required to transport energy flux in the core. Although the assumption of an isothermal core is not valid in young and hot white dwarfs, where neutrinos constitute a main energy sink, it is completely justified in evolved and cool white dwarfs. The second problem involves the solution of the equation of energy



transfer through the nondegenerate envelope above the core. In the envelope, energy is transferred by radiation and/or convection, which are less efficient mechanisms than electron conduction. In fact, the extremely large temperature drop between the core and the surface occurs mainly in the opaque envelope. Because of this, the envelopes of white dwarfs play a key role in white dwarf evolution, since they control the rate at which energy is transferred from the core into space.

In what follows, a simple approach to solve the problem of energy transfer in the outer layers of a white dwarf will be explained. By making reasonable simplifications, simple power-law relations between the surface luminosity, the stellar mass, and the central temperature of the white dwarf will be derived. The first of these simplifications concerns the way in which energy is transported throughout the envelope. We will assume that energy is transferred only by radiation, which is true except for cool white dwarfs, where convection is the dominant mechanism of transport in the outer layers. In this case, the structure of the envelope is specified by the equation of hydrostatic equilibrium, Eq. 2, and the equation of radiative transfer, as given by the photon diffusion equation (Kippenhahn and Weigert 1990)

$$\frac{\mathrm{d}T}{\mathrm{d}r} = -\frac{3}{4ac} \frac{\kappa \rho}{T^3} \frac{L_r}{4\pi r^2},\tag{6}$$

where L_r is the luminosity or the net flux of energy transported through the sphere of radius r (erg/s), and κ is the radiative opacity. A common approximation for the radiative opacity is to adopt Kramers' law for bound–free and free–free processes: $\kappa = \kappa_0 \rho \ T^{-3.5}$, where κ_0 depends on the chemical composition of the envelope. We will also assume that the envelope is thin enough that $m \approx M$ (low density), and that any source or sink of energy can be neglected in the envelope, so that $L_r \approx L$, where L means the surface luminosity. Under these assumptions, the equation for the thermal structure of the envelope can be derived by dividing the hydrostatic equilibrium equation by Eq. 6:

$$\frac{\mathrm{d}P}{\mathrm{d}T} = \frac{16\pi ac}{3\kappa_0} \frac{GMT^{6.5}}{\rho L}.\tag{7}$$

To integrate this equation, the equation of state for the envelope must be specified. Because white dwarfs are observed to have high effective temperatures, and considering the lower densities characterizing the very outer layers, we expect the envelope to be nondegenerate. Thus, we will assume that the equation of state is that of a nondegenerate, ideal gas (ions and electrons), which is given by

$$P = \frac{\Re}{\mu} \rho T \quad \text{with } \mu^{-1} = \sum_{i} (1 + Z_i) \frac{X_i}{A_i}.$$
 (8)

Here \Re is the gas constant, μ is the mean molecular weight, A_i is the atomic weight, Z_i is the charge number, and X_i is the abundance by mass fraction of chemical species i. Thus, Eq. 7 now becomes



$$P \, dP = \frac{16\pi ac}{3\kappa_0} \, \frac{\Re GM}{L\mu} \, T^{7.5} \, dT. \tag{9}$$

We integrate this equation from the surface, where we assume P=0 and T=0, to the base of the envelope as defined by the transition layer. This layer is an idealized representation of the abrupt transition that separates the inner degenerate core from the thin, nondegenerate envelope. The integration yields

$$\rho_{\rm tr} = \left(\frac{32\pi ac}{8.53\kappa_0} \frac{\mu}{\Re} \frac{GM}{L}\right)^{1/2} T_{\rm tr}^{3.25},\tag{10}$$

which provides a relation between the density and temperature at the transition layer ($\rho_{\rm tr}$ and $T_{\rm tr}$, respectively) for a white dwarf characterized by stellar mass M and surface luminosity L. At the transition layer, the pressure of degenerate electrons is equal to the pressure of an ideal gas (pressure is continuous across the transition layer). This gives us another relation between density and temperature at the transition layer. Note that we consider nonrelativistic electrons. In the nonrelativistic limit, $x \to 0$ and Eq. 1 reduce to $P \sim (\rho/\mu_{\rm e})^{5/3}$. Thus, we have

$$10^{13} \left(\frac{\rho_{\rm tr}}{\mu_{\rm e}}\right)^{5/3} = \frac{\Re}{\mu_{\rm e}} \rho_{\rm tr} T_{\rm tr} \Longrightarrow \rho_{\rm tr} = 2.4 \times 10^{-8} \mu_{\rm e} \ T_{\rm tr}^{3/2}. \tag{11}$$

Because we have assumed that the entire core is isothermal, we can replace $T_{\rm tr}$ by the core temperature, $T_{\rm c}$. Finally, from the last two equations we arrive at a simple power-law relation between the surface luminosity, the stellar mass, and the central temperature of the white dwarf:

$$L = 5.7 \times 10^5 \, \frac{\mu}{\mu_e^2} \, \frac{1}{Z(1+X)} \, \frac{M}{M_\odot} \, T_c^{3.5} \, \text{erg/s}, \tag{12}$$

where Z and X are, respectively, the metallicity of the envelope and the H abundance by mass.

Although some of the assumptions made in the treatment of the envelope are not usually verified in white dwarfs, the simple relation given by Eq. 12 enables us to infer some important features of these stars. Specifically, for typical compositions and a stellar mass of $M=1\,M_\odot$, we find that, for $L=10\,L_\odot$ and $L=10^{-4}\,L_\odot$, the central temperatures are of the order of $T_{\rm c}\approx 10^8\,{\rm K}$ and $T_{\rm c}\approx 4\times 10^6\,{\rm K}$, respectively. The high central temperatures expected for high-luminosity white dwarfs discard the presence of H in the degenerate core. In fact, simple stability arguments show that, at the high densities of the core, stable nuclear burning is not possible, because the white dwarf would be destroyed by thermal runaway (Mestel 1952). The fact that no nuclear sources can be present in the core of white dwarfs at their birth constrains their origin and suggests that white dwarfs must be the result of complete H exhaustion that occurred at some point in the evolution of their progenitors.

Before proceeding, we can make a simple estimate of the radial extent of the envelope of a typical white dwarf. To this end, we use Eqs. 6 and 10, and Kramers' law to obtain



$$dT = -\frac{1}{4.25} \frac{GM\mu}{\Re} \frac{1}{r^2} dr.$$
 (13)

We integrate this equation over the radial extent of the envelope

$$\int_{0}^{T_{\rm tr}} dT = -\frac{1}{4.25} \frac{GM\mu}{\Re} \int_{R}^{R_{\rm tr}} \frac{1}{r^2} dr,$$
(14)

to obtain

$$T_{\rm tr} = \frac{1}{4.25} \frac{G\mu}{\Re} \frac{M}{R} \left(\frac{R}{r_{\rm tr}} - 1 \right).$$
 (15)

For a low-luminosity white dwarf with $M=1\,M_\odot$, $R=0.01\,R_\odot$, and $T_{\rm c}=4\times10^6$ K, we get $R-r_{\rm tr}\approx30$ km. Thus, a very thin envelope isolates the degenerate core from the outer space. Through this thin envelope, the temperature drops appreciably from the central to surface values. Although the envelope controls the rate at which energy is transferred from the core to space, it has nevertheless little influence on the structure of the white dwarf. In fact, the radius of a white dwarf is well approximated by the calculations that assume complete degeneracy throughout.

The absence of nuclear energy sources in white dwarf interiors brings us to our first point, namely the total energy content, E, of a white dwarf. The precise question to be answered is the following: If there is no stable nuclear burning, which energy sources are involved when a normal white dwarf radiates energy? It is clear that some energy source or reservoir must be present, since if this were not the case it would not shine. We will focus on this issue in what follows. The first point to be noted is that, although white dwarfs cannot contract appreciably, because of electron degeneracy—under the conditions of strong degeneracy, pressure is almost independent of temperature—the residual contraction resulting from the gradually decreasing ion pressure plays an important role in the energy budget of the star. This is because white dwarfs are compact objects, and hence a small change of the radius releases an important amount of gravitational energy. For instance, for a white dwarf with $M=1\ M_{\odot}$, a change of 1% in the radius produces a change in the gravitational energy

$$\left|\Delta E_{\rm grav}\right| \propto \frac{GM^2}{R} \frac{\Delta R}{R} \sim 10^{48} \, {\rm erg.}$$
 (16)

At a typical luminosity of $L=0.1\,L_\odot$, this energy would be lost in about 10^8 years. Thus, the energy released by contraction is by no means negligible. It can be shown from the virial theorem for degenerate configurations that the gravitational energy released during contraction is of the same order of magnitude as the stellar luminosity L.



If we neglect neutrino losses, the total energy content of the white dwarf results from contributions of ions, electrons, and gravitational energy, i.e., $E = E_{\rm ion} + E_{\rm elec} + E_{\rm grav}$. The luminosity is given by the temporal decrease of the total energy E:

$$L = -\frac{\mathrm{d}E}{\mathrm{d}t} = -\frac{\mathrm{d}}{\mathrm{d}t}(E_{\mathrm{ion}} + E_{\mathrm{elec}} + E_{\mathrm{grav}}). \tag{17}$$

According to the virial theorem for degenerate configurations, the release of gravitational energy is used to increase the Fermi energy of the electrons, ε_F —specifically the density-dependent contribution of the energy of electrons (Koester 1978). This behavior is different from that of a nondegenerate gas, where the released gravitational energy is used to increase the internal energy of both ions and electrons. This gives rise to an important simplification of the treatment, since in order to compute the temporal change of E, only changes in the *thermal* contribution to E need to be considered. Indeed, if we assume that the core is isothermal, the luminosity of the star can be written in terms of the decrease of the central temperature as

$$L = -\frac{\partial}{\partial T_c} \left(E_{\text{ion}}^{\text{T}} + E_{\text{elec}}^{\text{T}} \right) \frac{dT_c}{dt}, \tag{18}$$

where $E_{\rm ion}^{\rm T}$ and $E_{\rm elec}^{\rm T}$ are the total ion and electron thermal energies, respectively. Thus, in terms of the specific heat of ions and electrons, the luminosity equation becomes

$$L = -\langle C_V \rangle M \frac{\mathrm{d}T_c}{\mathrm{d}t},\tag{19}$$

where $\langle C_V \rangle = C_V^{\rm elec} + C_V^{\rm ion}$ and M is the white dwarf mass. Thus, we have a simple relation between the luminosity and the rate of change of the central temperature. Clearly, the source of luminosity of a white dwarf is essentially the decrease in the thermal energy of ions and electrons. Because of this, white dwarf evolution is described as a cooling process. However, at low temperatures, $C_V^{\rm elec} \ll C_V^{\rm ion}$, since strongly degenerate electrons barely contribute to the specific heat. In fact, for strongly degenerate electrons, we have

$$C_V^{\rm elec} \propto \frac{k_{\rm B}T}{\varepsilon_{\rm F}} \to 0.$$
 (20)

Thus, we arrive at the core feature of white dwarf evolution: the source of luminosity of a cool white dwarf is basically the change of the internal energy stored in the ions.

Using the relation between luminosity and central temperature given by Eq. 12, which reads $L = CMT_c^{3.5}$, where C is a constant, we get

$$CMT_{c}^{3.5} = -\langle C_{V}^{\text{ion}} \rangle M \frac{\mathrm{d}T_{c}}{\mathrm{d}t}.$$
 (21)

We now assume an ideal gas for a single ion. That is, we adopt $C_V^{\text{ion}} = 3\Re/2A$, where A is the atomic weight, and integrate Eq. 21 from an initial time t_0 to the present time t. We define the *cooling time* as $t_{\text{cool}} = t - t_0$, and the following cooling law is obtained



$$t_{\rm cool} \approx \frac{10^8}{A} \left(\frac{M/M_{\odot}}{L/L_{\odot}}\right)^{5/7} \text{ years,}$$
 (22)

where it has been assumed that the central temperature at the beginning of white dwarf formation is much larger than the present central temperature of the white dwarf. This is Mestel's model of white dwarf evolution (Mestel 1952), and it provides a simple power-law relation between the cooling time of a white dwarf and its stellar mass, surface luminosity, and core chemical composition. For A=12 (a pure carbon core), typical cooling ages for the faintest observed white dwarfs ($L\sim 10^{-4.5}\,L_\odot$) of 10^{10} years are derived. These evolutionary timescales are sufficiently long that white dwarfs remain visible for a long time. Thus, the white dwarf phase constitutes a major phase in stellar life. Cool white dwarfs are very old objects, and considering the relative simplicity of the physical processes responsible for their evolution, these stars turn out to be robust tools to date stellar populations.

Although Mestel's model is the simplest picture of how white dwarfs evolve, it captures the essentials of the physics of white dwarf evolution. It shows that the cooling time of a white dwarf is related essentially to its core chemical composition, its mass, and its luminosity. The following major features emerge:

- 1. The cooling times depend on the core chemical composition (*A*) of the white dwarf: oxygen white dwarfs are expected to cool faster than carbon white dwarfs, because the specific heat per gram of oxygen is smaller than that of carbon—there are more ions in a gram of carbon than in a gram of oxygen.
- Because of their larger thermal content, in principle, massive white dwarfs are characterized by longer cooling times. Moreover, it has to be taken into account as well that these white dwarfs also have much smaller radii and thus smaller luminosities.
- 3. Cooling times increase as luminosity decreases.

2.5.3 Improvements to Mestel's model

As previously mentioned, the white dwarf luminosity function gives the number of white dwarfs per unit volume and interval of magnitude, as a function of the magnitude. To a first approximation, this number is proportional to the characteristic cooling time, $\tau_{\rm cool} = {\rm d}t_{\rm cool}/{\rm d}\log(L/L_{\odot})$. According to Mestel's law, more and more white dwarfs should be observed at fainter luminosities, as is indeed the case (Fig. 3). Nonetheless, as clearly shown in Fig. 3, the white dwarf luminosity function presents an abrupt drop-off at very low luminosities ($L \sim 10^{-4.5}\,L_{\odot}$). This steep cutoff cannot be explained within the framework of Mestel's theory. Figure 5 depicts a schematic view of the observed white dwarf luminosity function together with the prediction given by the Mestel cooling law. Clearly, the theoretical model predicts that the number of white dwarfs should increase monotonically with decreasing luminosity. This discrepancy between theory and observation motivated the exploration of physical effects that might be responsible for shortening the cooling times at very low luminosities. However, nowadays we know that this shortage of white dwarfs at very low luminosities is a consequence of the finite age of the Galactic disk. Namely, we know that the



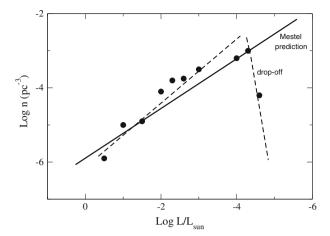


Fig. 5 Schematic view of the observed white dwarf luminosity function (*dots*). The prediction of the Mestel law is shown as *solid line*. Note the sharp cutoff at low luminosities

origin of the cutoff is due entirely to the fact that the coolest white dwarfs have not had enough time to cool down to luminosities lower than that of the observed drop-off.

However, let us go step by step. The Mestel model is a reasonable description of the behavior of real white dwarfs only at intermediate luminosities, where the assumptions of ideal gas, isothermal core, and nondegenerate radiative envelope are more or less valid. Nevertheless, it requires major improvements if we want to use cool white dwarfs as reliable cosmic clocks. In what follows, we will comment on the main basic improvements to be considered in the physics of white dwarfs and on the expected impact on cooling times.

2.5.4 Coulomb interactions and Debye cooling

At the high densities characteristic of white dwarf interiors, matter is completely pressure-ionized. As recognized early on (Kirshnitz 1960; Abrikosov 1961; Salpeter 1961), Coulomb interactions modify the thermodynamical properties of the ion gas, in particular the specific heat. This, in turn, modifies the cooling times of white dwarfs, see Eq. 21. The strength of Coulomb interactions—relative to the thermal kinetic energy—is determined by the Coulomb coupling parameter $\Gamma = (Ze)^2/ak_BT =$ $2.26 \times 10^5 Z^{5/3} \rho^{1/3} / T$, where a is the interionic separation and $k_{\rm B}$ is the Boltzmann constant. For small values of Γ , Coulomb forces are of minor importance (relative to thermal motions) and the ions behave like an ideal noninteracting gas. However, once Γ becomes of order unity, ions begin to undergo short-range correlations, eventually behaving like a liquid. For large enough Γ (\sim 180), they form a lattice structure, experiencing a first-order phase transition with the corresponding release of latent heat. This results in a new source of energy, which introduces an extra delay in the cooling of white dwarfs. In the case of Coulomb plasmas, the latent heat is small, of the order of $k_{\rm B}T_{\rm s}$ per ion, where $T_{\rm s}$ is the temperature of solidification. Its contribution to the total luminosity is small, \sim 5%, but not negligible (Shaviv and Kovetz 1976). In addition,



there is an increase in the specific heat of ions in the crystallized region (according to the Dulong–Petit law) due to the extra degree of freedom associated with lattice vibration. However, most importantly, as the white dwarf cools further, fewer modes of the lattice are excited, and the heat capacity drops according to the Debye law. This reduced heat capacity starts to manifest once the temperature drops below the Debye temperature ($\theta_D = 4 \times 10^3 \rho^{1/2}$), resulting in a fast cooling phase ($C_V \propto T^3$) once $\theta_D/T > 15$. As a result, the thermal content of the white dwarf gets smaller. This fast cooling is expected to take place in very cool white dwarfs, that is, those characterized by very low surface luminosities.

We can estimate the importance of Debye cooling for white dwarfs as follows. From Eq. 21, and approximating the specific heat of ions in the Debye regime by $C_V^{\rm ion} \sim 3.2\pi^4 \, (T_{\rm c}/\theta_{\rm D})^3 \, \Re/A$, to a first approximation we obtain:

$$C \int_{t_0}^{t} dt' = -\frac{16\pi^4}{5} \frac{\Re}{A} \frac{1}{\theta_D^3} \int_{T_0}^{T} T_c^{-1/2} dT_c,$$
 (23)

where T_0 is the initial temperature from which Debye cooling begins ($T_0 < \theta_D$) and $T < T_0$. The integration yields the cooling time during the Debye phase

$$t_{\rm D} \sim \frac{32\pi^4}{5} \left(\frac{T}{\theta_{\rm D}}\right)^3 \left[\left(\frac{T_0}{T}\right)^{1/2} - 1\right] \frac{TM}{L} \frac{\Re}{A}.$$
 (24)

Note that the cooling time during the Debye phase is shorter than the result obtained from Mestel's law (given by the last factor) when T is smaller than about $0.1\theta_D$; for instance, if $T=0.05\theta_D$, then t_D is a factor of 4 smaller than that obtained using Mestel's law. It was hoped that this reduction in the cooling times would explain the deficit of observed white dwarfs below $\sim 10^{-4.5} L_{\odot}$. However, it is difficult to attribute the deficiency of white dwarfs observed at low luminosities to the onset of Debye cooling. This can be easily shown by computing, for given white dwarf mass, the luminosity at which Debye cooling becomes relevant, using again the relation between the luminosity and the central temperature ($L=CMT_c^{3.5}$), and adopting the central temperature corresponding to the onset of rapid Debye cooling (of about $0.1\theta_D$, as just shown). We use Chandrasekhar's model to estimate the central density to compute θ_D . Table 1 lists, for a given stellar mass, the Debye temperature, θ_D , and the luminosity at the onset of the rapid Debye cooling phase. Note that, for a typical white dwarf, fast Debye cooling occurs at extremely low luminosities, and thus no observable consequences are expected in this case. Debye cooling is relevant at observable luminosities only for very massive white dwarfs, which are much less abundant (Fig. 2).

From these simple estimates it can be concluded that the shortage of dim white dwarfs is difficult to explain in terms of a rapid cooling. The absence of very low-luminosity white dwarfs suggests instead that the Galaxy is not sufficiently old to contain cooler (and thus older) white dwarfs. This means that the cutoff of the white dwarf luminosity function is the result of the finite age of the Galaxy—see, for instance, Winget et al. (1987) and García-Berro et al. (1988b), and references therein, for a



Table 1	Onset of Debye
cooling	

\overline{M} (M_{\odot})	$\theta_{\mathrm{D}}\left(\mathrm{K}\right)$	$L(L_{\odot})$
0.6	7.0×10^{6}	10^{-7}
1.0	2.2×10^{7}	$10^{-5.1}$
1.2	4.0×10^{7}	$10^{-4.1}$

discussion. This feature has been extensively and quantitatively explored by numerous investigations to construct detailed white dwarf luminosity functions on the basis of sophisticated evolutionary models in order to constrain the age of the disk of our Galaxy and to understand crucial aspects of the history of the Galactic disk, such as the past star formation rate.

2.5.5 Physical separation processes

As already mentioned, when the Coulomb coupling parameter reaches the critical value $\Gamma \simeq 180$, crystallization at the center of the white dwarf sets in. Coulomb interactions lead quite naturally to crystallization, and the subsequent release of latent heat affects the evolution of white dwarfs, as shown in the pioneering works of van Horn (1968) and Lamb and Van Horn (1975). The typical luminosities at which this occurs are $\log(L/L_{\odot}) \lesssim -3$. Later, Stevenson (1980) and Mochkovitch (1983) examined the release of gravitational energy associated with changes in the chemical composition induced by crystallization in carbon-oxygen mixtures. Because of the spindle shape of the phase diagram of carbon-oxygen mixtures, the solid formed upon crystallization is richer in oxygen than the liquid. As the solid (oxygen-rich) core grows at the center of the white dwarf, the lighter carbon-rich liquid left behind is efficiently redistributed by Rayleigh-Taylor instabilities (Isern et al. 1997). In addition, the effects of sedimentation during the liquid phase of minor species such as ²²Ne, the most abundant impurity present in the central regions of a white dwarf, and of ⁵⁶Fe, the second most important impurity, have also been studied—see Isern et al. (1991) and Xu and Van Horn (1992), respectively, and also Deloye and Bildsten (2002) and García-Berro et al. (2008) for the impact of ²²Ne sedimentation on the cooling times of white dwarfs. All these works show that a change in the composition of the cores of white dwarfs, either by phase separation upon crystallization or by sedimentation during the liquid phase, introduces an additional source of energy: the release of gravitational energy due to chemical differentiation.

Strong empirical evidence for the occurrence of these physical separation processes in the cores of white dwarfs has recently been presented by García-Berro et al. (2010), who convincingly showed that these processes constitute an important piece of physics that has to be considered to date stellar populations using white dwarf cooling times. In particular, the contribution to white dwarf cooling times of phase separation of carbon–oxygen mixtures upon crystallization can be assessed as follows. The local energy budget of the white dwarf can be written as:



$$\frac{\mathrm{d}L_r}{\mathrm{d}m} = -\varepsilon_v - P \frac{\mathrm{d}V}{\mathrm{d}t} - \frac{\mathrm{d}E}{\mathrm{d}t},\tag{25}$$

where $L_{\rm r}$ is the local luminosity, ε_{ν} corresponds to the energy per unit mass per second due to neutrino losses, $V=1/\rho$, and E is the internal energy per unit mass. If the white dwarf is made of two chemical species with atomic numbers Z_0 and Z_1 , mass numbers A_0 and A_1 , and abundances by mass X_0 and X_1 , respectively, $(X_0+X_1=1)$, where the suffix "0" refers to the heavier component, this equation can be written as:

$$-\left(\frac{\mathrm{d}L_r}{\mathrm{d}m} + \varepsilon_v\right) = C_v \frac{\mathrm{d}T}{\mathrm{d}t} + T\left(\frac{\partial P}{\partial T}\right) \frac{\mathrm{d}V}{\mathrm{d}t} - l_s \frac{\mathrm{d}M_s}{\mathrm{d}t} \delta(m - M_s) + \left(\frac{\partial E}{\partial X_0}\right) \frac{\mathrm{d}X_0}{\mathrm{d}t},\tag{26}$$

where l_s is the latent heat and \dot{M}_s is the rate at which the solid core grows. The delta function indicates that the latent heat is released at the solidification front (Isern et al. 1997, 2000). Chemical differentiation contributes to the luminosity not only through compressional work, which is negligible, but also via the change in the chemical abundances, which leads to the last term of this equation. We mention that, to first order, the largest contribution to L_r from the change in E cancels the $P \, dV$ work for any evolutionary change (with or without a compositional change). This is, of course, a well-known result that can be related to the release of gravitational energy. Integrating over the whole star, the following expression is obtained:

$$L + L_{\nu} = -\int_{0}^{M} C_{\nu} \frac{dT}{dt} dm - \int_{0}^{M} T \left(\frac{\partial P}{\partial T}\right) \frac{dV}{dt} dm$$
$$+ l_{s} \frac{dM_{s}}{dt} - \int_{0}^{M} \left(\frac{\partial E}{\partial X_{0}}\right) \frac{dX_{0}}{dt} dm. \tag{27}$$

The first term of the equation is the well-known contribution of the heat capacity of the star to the total luminosity. The second term represents the contribution to the luminosity due to the change of volume. It is in general small, since only the thermal part of the electronic pressure, the ideal part of the ions, and the Coulomb terms contribute. However, when the white dwarf enters the Debye regime, this term provides about 80% of the total luminosity, preventing the sudden disappearance of the star (D'Antona and Mazzitelli 1990). The third term represents the contribution of the latent heat to the total luminosity at freezing, Since the latent heat of a Coulomb plasma is small, its contribution to the total luminosity is modest, although not negligible. The last term is the energy released by the chemical readjustment of the white dwarf, that is, the release of energy stored in the form of chemical potentials. In normal stars the last term is usually negligible, since it is much smaller than the energy released by nuclear reactions, but it must be taken into account when all other energy sources are small. It can be further expanded and related to the difference between the chemical abundance of the liquid and the solid as (Isern et al. 1997):



$$\int_{0}^{M} \left(\frac{\partial E}{\partial X_{0}} \right) \frac{\mathrm{d}X_{0}}{\mathrm{d}t} \, \mathrm{d}m = \left(X_{0}^{\text{sol}} - X_{0}^{\text{liq}} \right) \left[\left(\frac{\partial E}{\partial X_{0}} \right)_{M_{s}} - \left\langle \frac{\partial E}{\partial X_{0}} \right\rangle \right] \frac{\mathrm{d}M_{s}}{\mathrm{d}t}, \tag{28}$$

where $(\partial E/\partial X_0)_{M_s}$ is evaluated at the boundary of the solid core, and

$$\left\langle \frac{\partial E}{\partial X_0} \right\rangle = \frac{1}{\Delta M} \int_{\Delta M} \left(\frac{\partial E}{\partial X_0} \right) dm \tag{29}$$

The first term in the square bracket in Eq. 28 represents the energy released in the crystallizing layer—as a result of the increasing concentration of oxygen—and the second term is the energy absorbed on average in the convective region (ΔM) driven by the Rayleigh–Taylor instability above the crystallization front, as a result of the decreasing concentration of oxygen. Because $(\partial E/\partial X_0)$ is negative—since it is dominated by the ionic contributions, which are negative—and essentially depends on the density, the square bracket is negative, and thus the process of phase separation results in a net release of energy. It is clear that the energy released by this process will be dependent on the initial oxygen profile at the beginning of the white dwarf phase, resulting in a smaller contribution in the case of initially higher oxygen abundances. Note that a change in the initial chemical profile may also affect the degree of mixing in the liquid layers and thus the energy absorbed there, hence altering the net energy released by the process.

Furthermore, it is possible to define the total energy released per gram of crystallized matter due to the change in chemical composition as:

$$\varepsilon_{\rm g} = -\left(X_0^{\rm sol} - X_0^{\rm liq}\right) \left[\left(\frac{\partial E}{\partial X_0}\right)_{M_{\rm s}} - \left(\frac{\partial E}{\partial X_0}\right)\right]. \tag{30}$$

From this, the decrease in the cooling rate introduced by chemical differentiation upon solidification can be easily estimated to a good approximation if it is assumed that the luminosity of the white dwarf only depends on the temperature of the nearly isothermal core. In this case:

$$\Delta t = \int_{0}^{M} \frac{\varepsilon_{\rm g}(T_{\rm c})}{L(T_{\rm c})} \,\mathrm{d}m,\tag{31}$$

where $\varepsilon_{\rm g}$ is the energy released per unit of crystallized mass, and $T_{\rm c}$ is the temperature of the core when the crystallization front is located at m. For the case of an otherwise typical $0.6\,M_{\odot}$ white dwarf, the total energy released by chemical differentiation amounts to $\Delta E \sim 2\times 10^{46}$ erg and the corresponding time delay at $L=10^{-4.5}\,L_{\odot}$ is $\Delta t \sim 1.8$ Gyr. Of course, the total increase in the cooling times depends on the initial chemical profile and on the transparency of the envelope as well. The importance of the envelope is crucial for two reasons. Clearly, more transparent envelopes result in faster energy losses and shorter cooling times. The second reason is more subtle and



has been largely overlooked until recently (Fontaine et al. 2001). At approximately the same evolutionary stage at which crystallization sets in, the external convection zone penetrates the region where thermal conduction by degenerate electrons is very efficient. Such an occurrence (known as convective coupling) initially produces a further decrease in the cooling rate, but this will be the subject of our next section.

2.5.6 Convection

In the envelope of cool white dwarfs, energy is transferred not only by radiation but also by convection, which is a consequence of the recombination of the main atmospheric constituents. With decreasing temperature, the base of the convection zone gradually moves deeper into the star, following the region of partial ionization. As long as convection does not reach the degenerate core, the convergence of the envelope temperature profile to the radiative temperature gradient causes the central temperature to be independent of the outer boundary conditions, namely the chemical stratification of the envelope or the detailed treatment of convection. When this is the case the heat flow depends basically on the opacity at the edge of the degenerate core, as assumed in the Mestel approximation. However, at low luminosities, convection reaches the degenerate core and the radiative gradient convergence is lost. The thermal profile of an old white dwarf thus becomes strongly constrained, with the consequence that changes in the atmospheric parameters are reflected in changes in the core temperature. In fact, the degenerate core is isothermal, and convection—which extends from the atmosphere to the outer edge of the core—is essentially adiabatic. This so-called convective coupling modifies the relationship between the luminosity of the white dwarf and its core temperature, and thus the rate of cooling of cool white dwarfs (D'Antona and Mazzitelli 1989; Fontaine et al. 2001). In particular, the core temperature becomes smaller—convection is much more efficient than radiation at transporting energy—as compared with the predictions of purely radiative envelopes. Due to the lower central temperature, the star has initially an excess of thermal energy that it has to get rid of. This causes a decrease in the cooling rate at low luminosities. Depending on the chemical stratification of the outer layer, convective coupling occurs at different times in the lives of white dwarfs (D'Antona and Mazzitelli 1989). This is critical to understanding the different cooling speeds of cool white dwarfs with different envelope compositions. Finally, convection, and the corresponding mixing episodes, plays a key role in the interpretation of spectral evolution (the observed change in surface composition of a white dwarf as it evolves) of these stars. This is particularly true if the white dwarf is formed with a thin H envelope, and convection penetrates beyond the surface H layers (Fontaine et al. 2001).

2.5.7 Specific heat of electrons

The Mestel model assumes that electrons are completely degenerate and so $C_V^{\rm elec} \ll C_V^{\rm ion}$. This is true for low-luminosity (low $T_{\rm c}$) white dwarfs, for which the specific heat of strongly degenerate electrons is $C_V^{\rm elec} \propto k_{\rm B}T/\varepsilon_{\rm F} \rightarrow 0$. However, at high luminosities and particularly for low-mass white dwarfs, the energy of electrons is



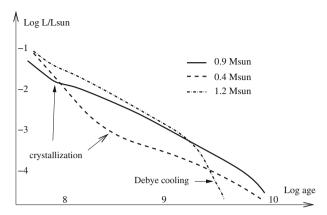


Fig. 6 Surface luminosity as a function of cooling time for white dwarfs with a carbon core and different stellar masses. The onset of crystallization and Debye cooling are indicated. These cooling curves are based on reliable relationships between the luminosity and the central temperature, and better input physics than those assumed in the Mestel model (see text for details)

not completely independent of temperature. Hence, the specific heat of electrons must be considered in the calculation of the thermal energy content of the white dwarf. For instance, for a 0.5 M_{\odot} carbon-rich white dwarf at $T_{\rm c} \sim 10^7 \, {\rm K} \, (L \sim 10^{-3} L_{\odot})$, $C_V^{\rm elec} \sim 0.25 C_V^{\rm ion}$.

2.5.8 Changes in the Mestel cooling law

All the previously described physical processes alter the cooling times of white dwarfs given by the simple Mestel cooling law. Improved cooling times can be obtained by considering L– T_c relations that take into account energy transfer by convection in the envelope of cool white dwarfs, and a better treatment of the opacity and of the equation of state in the envelope than that assumed in the Mestel model. These improved L– T_c relations together with a more realistic treatment of the thermal energy content that considers the effects of Coulomb interactions (plus the release of latent heat of crystallization) and Debye cooling, as well as the specific heat of electrons, can be used to calculate improved cooling times. The results of these calculations are depicted in Fig. 6—see, for instance, Koester (1972). The main conclusions are:

- 1. The dependence of cooling times on the stellar mass is different from that predicted by the Mestel model ($\tau \propto M^{5/7}$). This is especially true at high luminosities, where the contribution of electrons to the specific heat increases the cooling times of low-mass white dwarfs—because of their smaller electron degeneracy—and at low luminosities, where massive white dwarfs cool faster as a result of Debye cooling.
- 2. The impact of crystallization on the cooling times is strongly dependent on the stellar mass and core composition. In particular, massive white dwarfs crystallize at very high luminosities because of their larger densities. Thus, the corresponding delay introduced by the release of latent heat has a smaller effect on the cooling times.



- 3. The cooling times strongly depend on core chemical composition, as predicted by the Mestel model ($\tau \propto 1/A$).
- 4. At observable luminosities, Debye cooling is relevant only for $M > 1 M_{\odot}$.

3 The progenitors of white dwarfs

3.1 Which stars become white dwarfs?

It is generally accepted that the immediate progenitors of the vast majority of white dwarfs are nuclei of planetary nebulae, which are products of intermediate- and low-mass main-sequence star evolution. Stars that begin their lives with masses less than about $10\pm2~M_{\odot}$ are expected to become white dwarfs (Ritossa et al. 1999; Siess 2007). Comparing this limit with the mass distribution on the main sequence at birth, this means that certainly more than 95% of all stars will become white dwarfs. Typically, a $8~M_{\odot}$ progenitor seems to lead to a remnant of $\sim 1~M_{\odot}$ and a $1~M_{\odot}$ star to one of about $0.5~M_{\odot}$. Because of the exceedingly long time required for a low-mass main-sequence star (less than $0.8~M_{\odot}$) to become a white dwarf, most white dwarfs with stellar masses smaller than $0.4~M_{\odot}$ are expected not to be the result of single stellar evolution, but instead the result of mass transfer in binary systems.

The fact that the maximum mass of a white dwarf is about 1.4 M_{\odot} —the Chandrase-khar limiting mass—hints at the occurrence of strong mass loss during the progenitor star evolution, particularly during the AGB stage, in agreement with the existing observations for this evolutionary phase. For instance, in the famous Hyades cluster, stars with about 2 M_{\odot} , the turn-off point, are still on the main sequence, but the cluster contains several white dwarfs. These white dwarfs have typical masses of $0.6 \, M_{\odot}$, but on the main sequence their progenitors must have been more massive than the turn-off point, or they would not have evolved—see, for instance, Weidemann (2000) and references therein. The difference between the turn-off age of the cluster and the cooling age of white dwarfs determines the time that the progenitor of the white dwarf spent on the main sequence and on the giant phase and thus determines the original progenitor mass. In this way a relation between initial and final masses can be constructed—see, Catalán et al. (2008), Casewell et al. (2009), and Salaris et al. (2009) for recent determinations of the initial and final masses as inferred from white dwarfs in stellar clusters.

3.2 Previous history of a typical white dwarf

The main phases in the life of a typical white dwarf progenitor are visualized in the Hertzsprung–Russell diagram shown in Fig. 7. After the long-lived stage of central H burning during the main sequence phase, the progenitor star evolves to the red giant region to burn He in its core. Here, the carbon–oxygen core composition that will characterize the emerging white dwarf remnant is built up. After the end of core He burning, evolution proceeds to the AGB. There, the He burning shell becomes unstable and the star undergoes recurrent thermal instabilities commonly referred to as *thermal pulses*. As evolution proceeds along the AGB, the mass of the carbon–oxygen



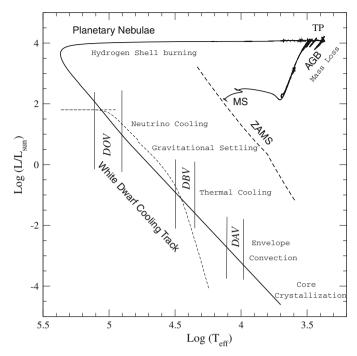


Fig. 7 Hertzsprung–Russell diagram for the full evolution of a $3.5 \, M_{\odot}$ star from the ZAMS to the white dwarf domain. Mass-loss episodes at the thermally pulsing AGB reduce the stellar mass to $0.66 \, M_{\odot}$. The various physical processes which occur as white dwarfs cool as well as the domain of the pulsating instability strips for the DOV, DBV, and DAV are indicated. *Thin dashed line* indicates the neutrino luminosity

core increases considerably by virtue of the outward-moving He-burning shell. Also, during this stage most of the remaining H-rich envelope is ejected through very strong mass-loss episodes. When the mass fraction of the remaining envelope is reduced to $\sim 10^{-3}~M_{\odot}$ the remnant star moves rapidly to the left in the Hertzsprung–Russell diagram to the domain of the planetary nebulae. If the departure from the AGB takes place at an advanced stage in the He shell flash cycle, the post-AGB remnant may experience a last He thermal pulse on its early cooling branch, and eventually totally exhausts its residual H content, thus giving rise to a H-deficient white dwarf (see below). When the remaining H envelope is reduced to $\sim 10^{-4}~M_{\odot}$, nuclear energy generation becomes virtually extinct. The surface luminosity decreases rapidly, and the star enters the terminal phase of its life as a white dwarf.

The newly formed white dwarf is left mostly with only gravitational and thermal energy sources available. In fact, during most of its final evolution, the gravothermal (gravitational plus thermal energy) contribution drives the evolution, see Sect. 4. Since electrons are already degenerate in the interior, the stellar radius is not far from the equilibrium radius of the zero-temperature model, and the remaining contraction is small, but not entirely negligible. Hence, the star evolves almost at constant radius along a diagonal straight line in the white dwarf region of the Hertzsprung–Russell diagram.



3.3 Formation of white dwarfs with low H content

An important fraction of white dwarf stars are characterized by H-deficient composition. In agreement with their DA counterparts, the mass distribution of these stars exhibits a sharp peak near $0.6 M_{\odot}$, but it almost entirely lacks the low- and highmass components—see Sect. 5. The accepted mechanism for the formation of most H-deficient white dwarfs is the born-again scenario, that is, the occurrence of a very late thermal pulse (VLTP) during the early stages of white dwarf evolution when H burning has almost ceased (Fujimoto 1977; Schönberner 1979; Iben et al. 1983; Herwig et al. 1999; Althaus et al. 2005a). During the VLTP, an outward-growing convection zone powered by the He-burning shell develops and reaches the H-rich envelope of the star, with the consequence that most of the H content of the remnant is violently burned in the He flash-driven convection zone (Herwig et al. 1999; Miller Bertolami et al. 2006). The resulting H-burning luminosity, due mainly to proton captures by ¹²C, may reach about $10^{11} L_{\odot}$ in a matter of a few hours. The star is then forced to evolve rapidly back to the AGB and finally into the domain of the He-, carbon-, and oxygen-rich PG 1159 stars (Werner and Herwig 2006) at high T_{eff}. Afterwards, the remnant evolves to the white dwarf domain, as a H-deficient star. We postpone discussion of the evolutionary properties of H-deficient white dwarfs to Sect. 5.

Late thermal pulses (LTP) may also lead to the formation of white dwarfs with small H-rich envelopes. In contrast to a VLTP, a LTP occurs before the remnant star reaches the white dwarf stage, while the H-burning shell is still active. This has the consequence that H will not be completely and violently burnt. Specifically, in a LTP, the low H content results from the dilution of the residual H-rich envelope as a result of a dredge-up episode—when the remnant returns to the giant phase—and following stable proton burning at high effective temperatures. After a LTP episode, a large fraction of the residual H envelope is burnt. This is an important point, since there is mounting evidence that some DA white dwarfs appear to be characterized by H-rich envelopes many orders of magnitude smaller than those predicted by the standard theory of stellar evolution. The hypothesis that LTPs may be responsible for the existence of such white dwarfs has been quantitatively explored by Althaus et al. (2005b), who have shown that a large fraction of the original H-rich material of a post-AGB remnant is indeed burned during the post-LTP evolution, with the result that, on the white dwarf cooling track, the remaining H envelope becomes $10^{-6} M_{\odot}$, in agreement with asteroseismological inferences for some ZZ Ceti stars—see Sect. 9.1 in this review and also Winget and Kepler (2008) and Castanheira and Kepler (2009).

This evolutionary scenario is illustrated in Fig. 8. Shortly after the occurrence of the LTP (A), the stellar remnant returns to the region of giant stars, where H is diluted by surface convection and mixed inwards with the underlying intershell region formerly enriched in He, carbon, and oxygen (B). Afterwards, evolution proceeds into the domain of the central stars of planetary nebulae at high $T_{\rm eff}$ to become a hybrid PG 1159 star. In the meantime, H is reignited and, after the point of maximum effective temperature is reached on the early white dwarf cooling track (C), the H content is reduced to $8 \times 10^{-7}~M_{\odot}$, that is, about two orders of magnitude smaller than the amount of H predicted by the standard theory of stellar evolution. This value is the amount of H with which the star enters the white dwarf domain. The temporal evolution of the H



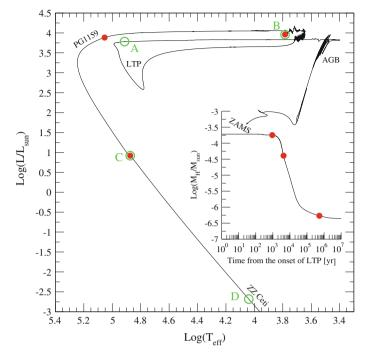


Fig. 8 Evolutionary scenario for the formation of a DA white dwarf with a thin H envelope. The Hertzsprung–Russell diagram for the complete evolution of the initially $2.7\,M_{\odot}$ stellar model from the ZAMS to the ZZ Ceti domain is shown. The star undergoes a LTP after leaving the AGB at $\log T_{\rm eff} = 4.9\,$ (A). As a result, the remnant evolves back to the red-giant domain, where the H envelope is diluted by surface convection (B). After that, the remnant evolves to the white dwarf state (C) and finally to the domain of the ZZ Ceti stars (D). Inset: temporal evolution of the H mass in solar units. Filled dots correspond to those stages indicated along the evolutionary track. Most of H is processed by nuclear burning during the PG 1159 stage (from Miller Bertolami et al. 2005)

content is illustrated in the inset to Fig. 8. Most of the residual H material is burnt over a period of roughly 100,000 years during the PG 1159 stage. On the cooling track, H diffuses outwards, turning the white dwarf into one of the DA type with a thin pure H envelope of a few $10^{-7} M_*$.

3.4 The formation of low-mass white dwarfs

About 10% of the white dwarf population is characterized by stellar masses below $0.4 M_{\odot}$ (Liebert et al. 2005). A handful of such white dwarfs have masses below $0.2 M_{\odot}$ (Kawka and Vennes 2009). These low-mass white dwarfs constitute a separate sequence of white dwarfs with He cores (because the core mass is below that required for He ignition), necessarily resulting from binary star evolution. Indeed, the Galaxy is not old enough for these objects to have formed via single-star evolution. Instead, a companion has stripped the envelope from the now-visible white dwarf before it completed its red giant evolution. The binary nature has been confirmed by the numerous discoveries of periodic radial velocity variations of the H_{α} lines of low-mass DA white dwarfs (Marsh et al. 1995). Low-mass white dwarfs are usually



found as companions to millisecond pulsars (van Kerkwijk et al. 2005). This offers the possibility of constraining the ages and initial spin periods of the millisecond pulsars (Driebe et al. 1998; Hansen and Phinney 1998; Althaus et al. 2001; Benvenuto and De Vito 2005). In fact, millisecond pulsars are thought to be recycled during the mass transfer stage. When mass transfer ends, the pulsar begins to spin down, and from then on, the ages of the white dwarf and the pulsar component as inferred from its rate of period variation (spin-down age) should be the same. Finally, the existence of some low-mass white dwarfs ($\sim 0.3 \, M_{\odot}$) with carbon–oxygen cores resulting from single-star evolution is not discarded (Prada Moroni and Straniero 2009).

4 Detailed models of white dwarf evolution

Mestel's model with the improvements we have previously described provides a reasonable description of white dwarf evolution. However, if we want to use white dwarfs as reliable cosmic clocks to infer the age of stellar populations, we need to consider more elaborate treatments that include all the potential energy sources and the way energy is transported within the star. The main points to be considered are:

- 1. The thermal and hydrostatic evolution have to be treated simultaneously. In fact, the structure of a white dwarf changes with time in response to the energy radiated. This means that pressure is a function of density and temperature.
- 2. The thermal energy is not the only source of white dwarf luminosity. There are additional energy sources and sinks: residual contraction of the outer layers, nuclear burning, neutrino losses, and the gravitational energy released from physical separation processes in the core such as carbon—oxygen phase separation upon crystallization and diffusion of minor species in the liquid phase.
- The core of a white dwarf is never strictly isothermal, particularly in hot white dwarfs.
- 4. Changes in chemical composition during white dwarf evolution due to convective mixing, diffusion processes, nuclear reactions, and accretion are expected to influence the cooling of white dwarfs.

A proper treatment of these issues requires detailed knowledge of the previous history of the white dwarf. This is particularly true regarding the calculation of the early phases of white dwarf evolution at high luminosities where contraction is not negligible. In addition, the mass and chemical composition of the core and outer layers—which, as we saw, have a marked influence on white dwarf evolution—are specified by the evolutionary history of the progenitor star. Thus, an accurate treatment of white dwarf evolutionary history of the progenitor stars all the way from the main sequence to the mass-loss and planetary nebula phases. In what follows, we will comment on the main aspects to be considered in a detailed treatment of white dwarf evolution.

4.1 Chemical abundance distribution

The chemical composition of a white dwarf is determined by the nuclear history of the white dwarf progenitor. The chemical composition expected in a typical DA white



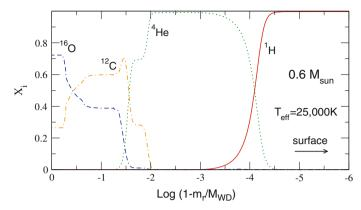


Fig. 9 1 H, 4 He, 12 C, and 16 O distributions within a typical DA white dwarf in terms of the outer mass fraction q=1-m/M

dwarf is displayed in Fig. 9 in terms of the outer mass fraction q. The election of this coordinate strongly emphasizes the outer layers of the model. Three different regions can be distinguished: the carbon-oxygen core (95% of the mass), which is the result of convective He core burning and the subsequent steady He-burning shell of prior evolutionary stages. Because of the larger temperatures in the helium-burning shell, the oxygen abundance decreases in the outer regions of the carbon-oxygen core. Possible extra mixing episodes during core He burning—such as overshooting and semiconvection (Straniero et al. 2003)—and the existing uncertainties in the 12 C(α , γ) 16 O reaction rate turn the carbon-oxygen composition of the core into one of the main sources of uncertainty in the determination of white dwarf cooling times. The core chemical composition depends also on the initial stellar mass of the progenitor star. Lower oxygen abundances are generally expected in more massive white dwarf progenitors. In the case of massive white dwarfs, that is, those with $M \gtrsim 1.05 M_{\odot}$, oxygen-neon cores are expected (Ritossa et al. 1996), while very low-mass white dwarfs are characterized by He cores. On top of the carbon-oxygen core is the He- and C-rich intershell, which is built up by mixing and burning episodes during the last thermal pulse on the AGB. The abundance of carbon in the intershell region, which stems from the short-lived convective mixing that has driven the carbon-rich zone upward during the peak of the last helium pulse on the AGB, depends on the occurrence of overshooting in the Heflash convection zone and on the number of previous thermal pulses. Except for the less massive white dwarfs, this intershell region is eroded by diffusion by the time that evolution has reached the domain of the pulsating ZZ Ceti stars by $T_{\rm eff} \approx 12,000\,{\rm K}$ (Althaus et al. 2010a). Above the intershell and below the H envelope, the He-rich buffer which results from prior H burning can be found. During the AGB, the mass of this buffer goes from almost zero—at the pulse peak when the He-flash convection zone is driven close to the base of the H layer—to $0.01 M_{\odot}$.

The theory of stellar evolution provides upper limits for the mass of the various intershells. For a typical white dwarf of $0.6 M_{\odot}$, the maximum H envelope mass that survives the hot pre-white-dwarf stages is about $10^{-4} M_{\odot}$, and the total mass of the He buffer and the He intershell amounts to $\sim 0.02 M_{\odot}$. These values strongly depend



on the stellar mass of the white dwarf (Renedo et al. 2010), and on the occurrence of LTP episodes, which may reduce the mass of the remnant H and He buffer considerably, see Sect. 3.3. Asteroseismological inferences on individual pulsating white dwarfs provide in some cases constraints on the thickness of the H and He envelopes and the core composition of white dwarfs (Winget and Kepler 2008). For instance, asteroseismological studies of DAVs carried out by Costa and Kepler (2008) and Castanheira and Kepler (2009) indicate that the mass of the H envelope is in the range $10^{-4} \gtrsim M_{\rm H}/M_* \gtrsim 10^{-10}$, with a mean value of $M_{\rm H}/M_* = 5 \times 10^{-7}$, thus suggesting that an important fraction of DAs characterized by envelopes substantially thinner than those predicted by standard evolution could exist. We emphasize that the initial chemical stratification of white dwarfs is not known with sufficient detail from the stellar evolution theory or from observations. This, in turn, leads to some uncertainties in the evaluation of the cooling times.

4.2 Changes in the chemical abundance distribution

There are numerous physical processes that alter the chemical abundance distribution with which a white dwarf is formed. The effects of these changes on the evolutionary properties of white dwarfs may be important depending on the cooling stage or luminosity at which they occur. The most important of these processes is element diffusion. In particular, gravitational settling and chemical diffusion strongly influence the abundances produced by prior evolution. Gravitational settling is responsible for the purity of the outer layers that characterize most white dwarfs. In fact, because of the extremely large surface gravity of white dwarfs, gravitational settling rapidly leads to the formation of a pure H envelope, the thickness of which gradually increases as evolution proceeds. In some cases, the occurrence of accretion processes may lead to the existence of cool white dwarfs with traces of heavy elements in their outer layers. At the chemical interfaces, characterized by large chemical gradients, chemical diffusion strongly smears the chemical profile (Fig. 9). Here, the diffusion time scale is comparable to the white dwarf evolutionary time scale, so equations describing diffusion have to be solved simultaneously with the equations describing white dwarf evolution (Iben and MacDonald 1985; Althaus et al. 2003, 2005a).

Under certain circumstances, diffusion processes may trigger the occurrence of thermonuclear flashes in white dwarfs. In particular, note from Fig. 9 that, inside the He buffer, chemical diffusion has led to a tail of H extending from the top layers and a tail of carbon from the bottom layers. If the white dwarf is formed with a thin enough He-rich buffer, a diffusion-induced H shell flash may be initiated, thus leading to the formation of a self-induced nova, during which the white dwarf increases its luminosity by many orders of magnitude in a very short time (Iben and MacDonald 1986). During this process, the mass of the H envelope is believed to be strongly reduced. Another physical process that may alter the chemical composition of a white dwarf is convection. Specifically, for cool white dwarfs with thin enough ($<10^{-6} M_{\odot}$) H envelopes, convective mixing will lead to dilution of H with the underlying He layer, thus leading to the formation of He-rich outer layers. In addition, changes in the outer-layer chemical composition are expected during the hot stages of white dwarf



evolution as a result of residual nuclear burning. Finally, efficient redistribution of carbon and oxygen upon crystallization, and sedimentation of minor species such as ²²Ne, are expected to occur in the white dwarf core, with important consequences for energetics; see Sects. 2.5.5 and 4.3.4.

4.3 Energy sources of white dwarfs

As we saw in Sect. 2.5.2, white dwarf evolution can be described essentially as a cooling process where the source of star luminosity is approximately provided by the change in the internal energy stored in the ions. However, there are additional energy sources and sinks that may impact considerably on the cooling times, and hence they must be taken into account in detailed calculations:

4.3.1 Gravitational energy

Although white dwarfs evolve at almost constant radius, the role of contraction is by no means negligible. The radius at the beginning of the white dwarf phase can be up to twice the zero-temperature degenerate radius, and thus the contribution of compression to the energy output of the star can be important in very hot white dwarfs. In addition, changes in the internal density distribution owing to the increase in the core mass from H burning via the CNO cycle lead to an important release of gravitational potential energy from the core of pre-white-dwarfs (or very young white dwarfs). Gravitational contraction is also relevant in the final evolutionary phases when Debye cooling has already depleted the thermal energy content of the core. Here, the residual contraction of the thin subatmospheric layers may provide up to 30% of the star luminosity. However, as mentioned in 2.5.2, for most of white dwarf evolution, compression barely contributes to the surface luminosity. This stems from the fact that the compression work released in the core is almost completely employed by degenerate electrons to increase their Fermi energy.

4.3.2 Nuclear energy

Stable H shell burning via the CNO cycle and He shell burning are the main sources of luminosity during the evolutionary stages preceding white dwarf formation. As a result of CNO burning, the H-rich envelope is consumed. Thus, below $\sim\!100\,L_\odot$ nuclear burning becomes a minor contribution to surface luminosity—the density and temperature at the base of the H-rich envelope become too low once $M_{\rm H}\sim10^{-4}\,M_\odot$. Thus, in a typical white dwarf, the role of nuclear burning as a main energy source ceases as soon as the hot white dwarf cooling branch is reached. However, it never stops completely, and depending on the stellar mass and the exact amount of H left by prior evolution, it may become a nonnegligible energy source for old DA white dwarfs. Detailed evolutionary calculations show that, for white dwarfs having low-metallicity progenitors, stable H burning via the proton–proton chains may contribute more than 50% of surface luminosity by the time cooling has proceeded down to luminosities ranging from $L\sim10^{-2}\,L_\odot$ to $10^{-3}\,L_\odot$ (Iben and MacDonald 1985). More recent full calculations



show that this H-burning contribution at such low luminosities reaches 30% in the case of white dwarfs resulting from progenitors stars with metallicity Z=0.001 (Renedo et al. 2010). However, predictions of the exact value of $M_{\rm H}$ and hence of the role of residual H burning are tied to the precise mass loss history along the previous AGB and post-AGB phases, and particularly to the occurrence of late thermal pulses. In this sense it is worth mentioning that a small reduction in the H envelope by a factor of about 2 with respect to the upper theoretical limit is sufficient to strongly inhibit H burning, a fact that explains the different roles of H burning obtained by different authors. Hence, a correct assessment of nuclear burning during the white dwarf stage requires the computation of the pre-white-dwarf evolution, something that has not been possible until recently.

During the early stages of white dwarf evolution, unstable nuclear burning may also be relevant. As we mentioned in 3.3, a late He thermonuclear flash may take place after H burning is almost completely extinguished, thus eventually leading to a born-again episode and to the consumption of most of the H content. Also, a diffusion-induced H shell flash may occur at intermediate luminosities on the white dwarf cooling track, resulting in the formation of a self-induced nova (Sect. 4.2). Again, a proper assessment of these nuclear burning episodes and their impact on subsequent white dwarf evolution requires detailed knowledge of the history of the progenitor star.

Finally, stable H burning may be dominant in low-mass white dwarfs, delaying their cooling for significant periods of time (Driebe et al. 1998; Althaus et al. 2001). These stars are the result of binary evolution and are characterized by thick H envelopes. In these low-mass white dwarfs, H burning can also become unstable, thus giving rise to thermonuclear flashes at early stages of white dwarf evolution. This has important consequences for the interpretation of low-mass white dwarf companions to millisecond pulsars.

4.3.3 Neutrino losses

Energy is lost from white dwarfs not only in the form of photons but also through the emission of neutrinos. Neutrinos are created in the very deep interior of white dwarfs and provide a main energy sink for hot white dwarfs. Because of their extremely small cross-sections for interaction with matter—at a central density of 10^6 g/cm³, typical of white dwarfs, the mean free path of neutrinos is $l_{\nu} \approx 3,000 R_{\odot}$ —once created, neutrinos leave the white dwarf core without interactions, carrying away their energy. In young white dwarfs, neutrinos increase the cooling rate and produce a temperature inversion. Neutrinos result from pure leptonic processes as a consequence of the electro-weak interaction. Under the conditions prevailing in hot white dwarfs the plasma-neutrino process is usually dominant, but for massive white dwarfs neutrino bremsstrahlung must also be taken into account (Itoh et al. 1996).

4.3.4 Additional energy sources

As discussed in Sect. 2.5.5, the energy balance during crystallization of the white dwarf core must take into account additional energy sources that have to be considered in a



detailed treatment of white dwarf evolution. This comprises the release of latent heat and the release of gravitational energy associated with changes in the carbon–oxygen profile induced by crystallization (Salaris et al. 1997). As previously explained in that section, partial separation of carbon and oxygen, and hence changes of the initial distribution of these elements, is expected to occur after crystallization. The resulting release of gravitational potential energy depends on the initial fractions of carbon and oxygen and their distribution in the interior. The impact of these two energy sources on white dwarf cooling times depends on the stellar mass of the white dwarf, resulting less relevant for the case of more massive white dwarfs, due to their larger luminosities at crystallization.

Finally, the gravitational settling of minor species in the core also make a contribution to white dwarf luminosity. In particular, the slow diffusion of ²²Ne in the liquid white dwarf core releases enough gravitational potential energy to impact on the cooling times of massive white dwarfs (Deloye and Bildsten 2002; García-Berro et al. 2008; Althaus et al. 2010b). In fact, ²²Ne, which is the product of He burning on ¹⁴N during prior evolution, has two extra neutrons (relative to A=2Z). This results in an imbalance between the gravitational and electric fields, and leads to slow gravitational settling of ²²Ne towards the center. As predicted by Deloye and Bildsten (2002), the possible impact of ²²Ne sedimentation on white dwarf cooling could be better seen in old, metal-rich clusters, such as NGC 6791, where the ²²Ne abundance expected in the cores of its white dwarfs could be as high as $\sim 4\%$ by mass. In fact, the occurrence of these physical separation processes—carbon-oxygen phase separation upon crystallization and ²²Ne sedimentation—in the core of cool white dwarfs and the associated slow down of the cooling rate has recently been demonstrated by García-Berro et al. (2010) to be a fundamental aspect to reconcile the longstanding age discrepancy in NGC 6791 (Bedin et al. 2008).

4.4 Energy transport in the outer layers

Although very thin, the nondegenerate outer layers control the rate at which energy flows from the interior into space. Because of this, detailed knowledge of the processes responsible for energy transport in the outer layers constitutes a crucial aspect for an appropriate assessment of the cooling times (D'Antona and Mazzitelli 1990). The treatment is difficult because it involves energy transfer by radiation and/or convection in a partially degenerate, partially ionized, and highly nonideal gas. This difficulty becomes particularly relevant in cool white dwarfs, where convection has reached the degenerate core. In this case, the central temperature, and thus the cooling of white dwarfs, will be influenced by the thermal and pressure profiles of the subatmospheric layers, which have to be provided by nongray model atmospheres. Over the years, detailed model atmospheres that include nonideal effects in the gas equation of state and chemical equilibrium, and a complete treatment of energy absorption processes such as collision-induced opacity, have been developed (Bergeron et al. 1991; Saumon and Jacoboson 1999; Rohrmann et al. 2002). In particular, the use of nongray model atmospheres to derive outer boundary conditions gives rise to shallower outer convection zones, as compared with the standard gray treatment of the atmosphere. Finally,



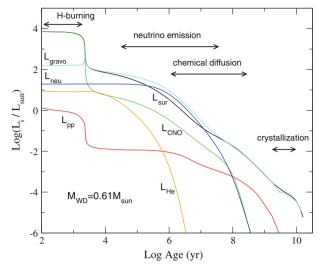


Fig. 10 Time dependence of the different luminosity contributions for a 0.61 M_{\odot} white dwarf: photon luminosity, $L_{\rm sur}$; luminosity due to nuclear reactions (proton–proton, $L_{\rm pp}$, CNO bicycle, $L_{\rm CNO}$, He burning, $L_{\rm He}$); neutrino losses, $L_{\rm neu}$; and rate of gravothermal (compressional plus thermal) energy release $L_{\rm gravo}$. The white dwarf progenitor corresponds to an initially $2 M_{\odot}$ star with metallicity Z=0.01. Calculations include element diffusion, release of latent heat upon crystallization, and outer boundary conditions as given by nongray model atmospheres. The different physical processes of relevance during white dwarf evolution are indicated

as a result of collision-induced absorption by molecular collisions at low effective temperatures, the emergent spectrum departs significantly from blackbody emission and becomes blue as the effective temperature is lowered (Saumon et al. 1994; Hansen 1998; Rohrmann 2001), a prediction corroborated by deep Hubble Space Telescope exposures in globular clusters (Richer et al. 2006).

4.5 Results from detailed calculations

The time dependence of the luminosity contributions due to H burning ($L_{\rm nuc}$) via proton–proton and CNO nuclear reactions, He burning ($L_{\rm He}$), neutrino losses ($L_{\rm neu}$), gravothermal energy ($L_{\rm gravo}$)—the release of thermal plus gravitational potential energy—and photon emission (surface luminosity, $L_{\rm sur}$) for a typical white dwarf is shown in Fig. 10. The evolution from the planetary nebulae stage to the domain of the very cool white dwarfs is shown. Luminosities are in solar units, and age is expressed in years from the moment at which the remnant reaches $\log T_{\rm eff} = 4.87$ at high luminosity.

At early times, that is, for young white dwarfs, nuclear burning via CNO is the first contributor to the surface luminosity of the star. Here, there is a near balance between $L_{\rm nuc}$ and $L_{\rm sur}$ and between $L_{\rm gravo}$ and $L_{\rm neu}$ (like in an AGB star). During this stage, $L_{\rm gravo}$ results from the release of gravitational potential energy owing to the change in the internal density caused by the increase in the core mass from CNO H burning. This a short-lived phase (a few thousand years) and, thus, given the long cooling times of white dwarfs, is totally negligible in terms of age. Nevertheless, this



phase is important as it configures the final thickness of the hydrogen-rich envelope of the white dwarf. After $\sim 10^4$ years of evolution, nuclear reactions abruptly cease and the star begins to descend to the white dwarf domain and the surface luminosity of the star begins to decline steeply. Thereafter, the evolution is dictated by neutrino losses and the release of gravothermal energy—now essentially the release of internal energy from the core. Nuclear burning (via CNO) is a minor contribution. Note that, during this stage, neutrino losses are the dominant energy sink ($L_{\rm gravo} \approx L_{\nu}$). In fact, $L_{\nu} \approx 5 L_{\rm sur}$, and as a result, the white dwarf cooling is strongly accelerated. To this stage belong the pulsating DOV and DBV white dwarfs, so an eventual measurement of the rate of period change in some of these stars would allow plasma-neutrino production rates to be constrained (Winget et al. 2004). The time scale for CNO burning is larger than the evolutionary time scale. Burning occurs in the tail of the H distribution, and as a result, the mass of the H envelope is not reduced by burning during this stage.

When $t_{\rm cool} \sim 10^7$ years, the white dwarf is cool enough that neutrinos are no longer relevant. $L_{\rm gravo} \approx L_{\rm sur}$ and the white dwarf satisfies the Mestel approximations. This is the best understood stage in the life of a white dwarf. During it the star is characterized by a core still in the weakly coupled Coulomb regime and a radiative envelope. There is no convection, nor neutrinos or nuclear burning or crystallization, and the ion thermal energy is the main source of energy. Below $\log(L/L_{\odot}) \sim -3$, the picture changes appreciably, as exemplified in Fig. 11 for the case of a massive white dwarf. At this luminosity, envelope convection becomes relevant and core crystallization sets in. As already mentioned, crystallization leads to the release of both latent heat and gravitational energy from phase separation, and convection eventually leads to the onset of convective coupling, with the consequent release of excess thermal energy, and the resulting slow down in the cooling rate. In intermediate-mass white dwarfs, convective coupling and crystallization take place more or less simultaneously, thus markedly changing the slope of the cooling curve. However, in massive white dwarfs, convective coupling occurs after most of the white dwarf has crystallized, as can be seen in Fig. 11 (Renedo et al. 2010). In this case, both energy contributions influence the cooling rate at different evolutionary stages. In addition, during these stages, appreciable energy release from ²²Ne sedimentation in the white dwarf core takes place in the case of white dwarfs stemming from metal-rich progenitors (see Sect. 4.3.4), notably impacting the rate of cooling (Althaus et al. 2010b).

The proton–proton burning shell may still make a contribution to surface luminosity at advanced stages, thus reducing the cooling rate of the white dwarf. As already discussed, this is relevant in the case of white dwarfs with low-metallicity progenitors, which are left with larger H envelopes on the cooling track. For a typical white dwarf resulting from a solar-metallicity progenitor, as shown in Fig. 10, residual proton–proton burning is a minor contribution. Eventually, H burning becomes virtually extinct at the lowest luminosities, and the surface luminosity is given by the release of internal energy from the core. During these stages the contraction of the very outer layers may contribute to the surface luminosity. Finally, in the case of massive white dwarfs, the onset of Debye cooling, with the consequent rapid decrease in the thermal energy content of the white dwarf core, is expected to occur at observable luminosities, as shown in Fig. 11.



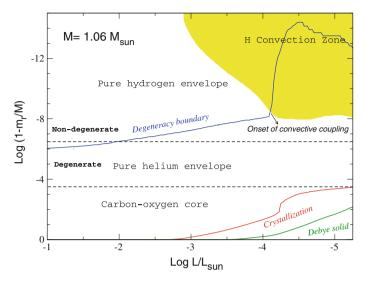


Fig. 11 The logarithm of the outer mass fraction of an evolving massive white dwarf as a function of surface luminosity. The location of the different chemical regions and the domain of the physical processes relevant for the white dwarf evolution are indicated

5 H-deficient white dwarfs

5.1 PG 1159 stars and DO white dwarfs

White dwarf stars with H-deficient He-rich atmospheres constitute about 15% of the white dwarf population, and are usually known as non-DA white dwarfs (Sect. 2.4). Most of these white dwarfs are thought to be progeny of PG 1159 stars (Dreizler and Werner 1996; Unglaub and Bues 2000; Althaus et al. 2005a), hot and luminous stars with H-deficient, He-, carbon-, and oxygen-rich surface layers that constitute a transition stage between post-AGB stars and most of the H-deficient white dwarfs (Werner and Herwig 2006). Typical mass abundances observed in PG 1159 stars are $X_{\rm He} \simeq 0.33, X_{\rm C} \simeq 0.5$, and $X_{\rm O} \simeq 0.17$, though notable variations are found from star to star (Dreizler and Heber 1998; Werner 2001). A large fraction of PG 1159 stars are believed to be the result of a born-again episode—a VLTP (Sect. 3.3)—which causes a hot white dwarf star to return to the AGB and then to the domain of the central stars of a planetary nebula as a hot H-deficient object and with a surface composition resembling that of the intershell region chemistry of AGB stars. Eventually, gravitational settling acting during the early stages of white dwarf evolution causes He to float and heavier elements to sink, giving rise to a He-dominated surface, and turning the PG 1159 star into a DO white dwarf (Unglaub and Bues 2000). During this stage, the evolution of the star is dictated essentially by neutrino losses and the release of gravothermal energy (O'Brien and Kawaler 2000; Althaus et al. 2005a). Because these white dwarfs are the hottest ones, the evolution during the DO stage proceeds very fast, with typical evolutionary time scales \sim 1 Myr.



Several works have been devoted to the identification and spectral analysis of H-deficient objects such as PG 1159 and DO white dwarfs—see Dreizler and Werner (1996); Dreizler et al. (1997) and references therein for earlier studies of spectroscopically confirmed DO white dwarfs. With the advent of large surveys, such as the SDSS, the number of spectroscopically identified H-deficient stars has increased considerably—see Hügelmeyer et al. (2006) and Kepler et al. (2007) for DO and DB white dwarfs, respectively. The determination of basic parameters of H-deficient white dwarfs, such as their mass and age, requires detailed evolutionary calculations appropriate for these stars. Such evolutionary calculations need to consider the evolutionary history that leads to the formation of H-deficient stars. Moreover, if consistent mass determinations of DO white dwarfs and PG 1159 stars are to be done, such calculations need to cover the entire evolution from the domain of luminous PG 1159 to the hot white dwarf stage (Dreizler and Werner 1996). Evolutionary tracks and massradius relations appropriate for both non-DA white dwarfs and PG 1159 stars have recently been computed by Althaus et al. (2009a). These sequences have been derived from models which cover the complete evolutionary history of progenitor stars with different initial masses evolved through the born-again episode and an up-to-date constitutive physics. The evolution of these white dwarf sequences in the $\log T_{\rm eff}$ – $\log g$ plane is shown in Fig. 12, together with the effective temperature and gravity of all known DO white dwarfs and the approximate location of PG 1159 stars in this plane. The departure of the white dwarf cooling tracks from the zero-temperature predictions is noticeable during the early evolutionary stages at high effective temperatures, particularly in the case of low-mass sequences. Note that the bulk of observed DO white dwarfs have ages between 0.6 and 2.5 Myr, though the hottest members of the sample are indeed very young, with ages less than 0.10 Myr.

The mass distributions for DO white dwarfs and PG 1159 stars resulting from the evolutionary tracks shown in Fig. 12 are illustrated in Fig. 13 by shaded region and solid line, respectively. The size of the bins in both distributions is 0.1 M_{\odot} . Note that massive DOs outnumber massive PG 1159 stars. A mean DO mass of $0.644 M_{\odot}$ is obtained, considerably higher (by 0.071 M_{\odot}) than the mean mass of PG 1159 stars $(0.573 \, M_{\odot})$. A possible explanation for this difference is simply that evolution through the PG 1159 stage proceeds considerably faster for massive stars (Miller Bertolami and Althaus 2006), thus decreasing the possibility of detection. However, analyzing the PG 1159 + DO group as a whole, it can be seen that the difference in the mass distribution reflects the existence of some other important evolutionary channels operating within PG 1159 and DO stars (Althaus et al. 2009a); for instance, it is possible that not all PG 1159 stars evolve to DOs. In particular, those PG 1159 stars resulting from a LTP—low-mass remnants are more prone to experience a LTP episode—are expected to evolve into DA white dwarfs (near the wind limits shown in Fig. 12 by solid dashed lines), thus avoiding the DO stage, as shown by Unglaub and Bues (2000). This is so because, in contrast to a VLTP event, in a LTP, H is not burned but instead diluted to low surface abundances (Miller Bertolami and Althaus 2006). Alternatively, some DO white dwarfs could result from evolutionary channels that do not involve only PG 1159 stars; for instance, they could be the result of postmerger evolution involving the giant, H-deficient RCrB stars, via the evolutionary link $RCrB \rightarrow EHe \text{ (extreme He stars)} \rightarrow He-SdO^+ \rightarrow O(He) \rightarrow DO$ —see Rauch et al.



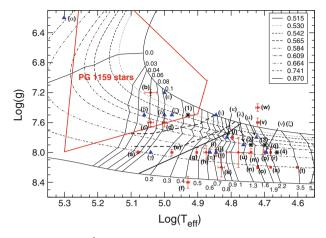


Fig. 12 Surface gravity, g (in cm/s²), as a function of $T_{\rm eff}$ for the H-deficient white dwarf sequences of Althaus et al. (2009a). From bottom to top, curves correspond to sequences with stellar masses from 0.870 to 0.515 M_{\odot} . Also plotted are isochrones ranging from 0.03 to 5 Myr measured from the highest effective temperature point. The observed DO white dwarfs with spectroscopically determined effective temperature and gravity as analyzed by Hügelmeyer et al. (2006), Dreizler and Werner (1996), and Dreizler et al. (1997) are also shown (filled circles, triangles, and star symbols, respectively). The thick solid line corresponds to the wind limit for PG 1159 stars taken from Unglaub and Bues (2000), and the two thick dashed lines to the wind limits for PG 1159 stars with H/He = 0.1 and 0.01 (upper and lower line, respectively). The region occupied by PG 1159 stars is also shown (from Althaus et al. 2009a)

(2006) for a connection between O(He) stars and RCrB stars. This is reinforced by the recent study by Werner et al. (2008a,b) of the star KPD0005+5106, the hottest known DO white dwarf. These authors present evidence that KPD0005+5106 is not a descendant of PG 1159 stars, but more probably related to the O(He) stars and RCrB stars.

The group of young hot DO white dwarfs is particularly relevant. Note that they are located considerably above the wind limit for PG 1159 stars (Fig. 12). In fact, above this line, mass loss is large enough to prevent gravitational settling. Hence, the transformation of a PG 1159 star into a DO white dwarf should be expected approximately below this line. Although the estimated mass-loss rates could be overestimated by more than a factor of ten—in which case the transition from PG 1159 to DO would be near a line with $\log g \approx 7.5$ (Unglaub and Bues 2000)—it could be possible that the less massive and young DOs are not the descendants of PG 1159 stars. Also relevant is the fact that, for ages less than about 0.3-0.4 Myr, the DO white dwarf population is markedly less massive than at greater ages. Indeed the number of detected old, less massive DOs is smaller than the number of young, less massive DOs, despite the evolutionary timescales being a factor of about 5 longer for the former. This could indicate that some of the less massive DOs experience a transformation in their spectral type after $\approx 0.3-0.4$ Myr of evolution. In particular, traces of H could turn the white dwarf spectral type from DO to DA as a result of gravitational settling. An approximate location where this transformation should occur is indicated by the thick dashed lines in Fig. 12, which provides the wind limits for PG 1159 stars with different initial H abundances (Unglaub and Bues 2000). It is possible that the origin of low-mass, hot DOs could



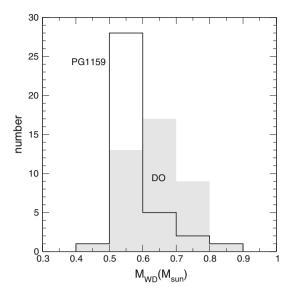


Fig. 13 The *solid line* and the *shaded histogram* show, respectively, the mass distribution for PG 1159 and DO stars as inferred from the evolutionary calculations for these stars by Althaus et al. (2009a). Clearly, massive DO white dwarfs outnumber massive PG 1159 stars (from Althaus et al. 2009a)

be connected with the merger of two low-mass, He-core white dwarfs (Guerrero et al. 2004; Lorén-Aguilar et al. 2009), which will evolve to become a low-gravity extreme He star and then a hot subdwarf (Saio and Jeffery 2000). The presence of H expected in this case could lead to transformation of the DO white dwarfs into DA ones.

Finally, Fig. 14 shows age (in Myr) as a function of luminosity (in solar units) for the H-deficient sequences of Althaus et al. (2009a). At very high luminosities, residual He shell burning contributes an appreciable fraction of the surface luminosity. Except for these very high-luminosity stages, evolution during the early stages is driven by neutrino emission and the release of gravothermal energy. In particular, neutrino losses exceed photon luminosity during most of the hot white dwarf stages. In fact, except for the hot, low-gravity DO sample shown in Fig. 12, it is during this "neutrino epoch" that most DO white dwarfs are observed. Note from Fig. 14 that the imprints of neutrino emission on the cooling curve are more noticeable as the mass increases. Less massive sequences are older than more massive sequences for $\log(L/L_{\odot}) \gtrsim -1$. At this stage, neutrino emission arrives at its end, thus causing a change in the slope in the cooling curve around $\log(L/L_{\odot}) \sim -1$, and later for the less massive sequences. At lower luminosities, Coulomb interactions become more important, increasing the specific heat, until crystallization and the associated release of energy start at the center. At this point, cooling can be well understood on the basis of the simple cooling theory of Mestel, which predicts that less massive white dwarfs cool faster (Sect. 2.5.2).

5.2 Hot DQ white dwarfs

The recent discovery of a new lukewarm population of white dwarfs with carbon-rich atmospheres—known as hot DQs (Dufour et al. 2007, 2008a)—has sparked



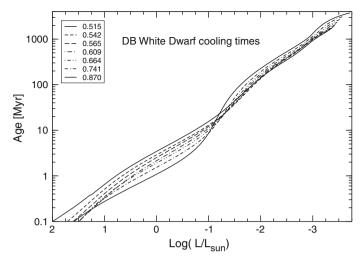


Fig. 14 Age (in Myr) versus luminosity (in solar units) for the H-deficient white dwarf sequences from Althaus et al. (2009a)

the attention of researchers, since it has raised the possibility of the existence of a new evolutionary channel of formation of H-deficient white dwarfs. Dufour et al. (2008a) reported that nine hot white dwarfs identified in the Fourth Data Release of the SDSS are characterized by atmospheres dominated by carbon. The existence of these new white dwarfs—all of them found in a narrow effective temperature strip (between \approx 18,000 K and 24,000 K)—poses a challenge to the stellar evolution theory, which cannot adequately explain their origin. As proposed by Dufour et al. (2008a) the hot DQ population could be related to the very hot (≈ 200,000 K) and massive $(0.83 M_{\odot})$ member of the PG 1159 family, the enigmatic star H1504+65, for which a post-born-again origin is not discarded (Althaus et al. 2009c). Interestingly enough, H1504+65 was the only known star with no traces of either H or He until the discovery of the hot DQ white dwarfs. Dufour et al. (2008a) outlined an evolutionary scenario in which undetected traces of He remaining in the carbon- and oxygen-rich outer layers of H1504+65 would diffuse upwards, leading to a He-rich white dwarf. In this picture, a carbon-rich atmosphere should eventually emerge as a result of convective mixing at lower effective temperatures. The first quantitative assessment of such an evolutionary scenario was presented by Althaus et al. (2009b), who demonstrated that mixing between the outer He convection zone with the underlying convective carbon intershell gives rise to white dwarf structures with the appropriate effective temperatures and surface compositions inferred from the observation of hot DQs. With the help of detailed born-again simulations for massive remnants, the study of Althaus et al. (2009b) provides the first theoretical evidence for an evolutionary link between the H- and He-deficient PG 1159 star H1504+65 and the high-gravity DQ white dwarf SDSS J142625.70+575218.4, a connection that can be traced back to strong mass-loss episodes after the VLTP. For the intermediate-gravity DQ white dwarfs, the scenario predicts the formation of carbon-dominated envelopes for residual He contents of the order of $M_{\rm He}=10^{-8}\,M_*$ or smaller. The existence of H-deficient white dwarfs with



such low He content could be indicative of the existence of a new evolutionary scenario for the formation of white dwarfs, as suggested by Dufour et al. (2008a). Alternatively, in view of the evolutionary connection between H1504+65 and the high-gravity SDSS J142625.70+575218.4, it cannot be discarded that the hot DQ white dwarf population with intermediate gravity could be descendants of some PG 1159 stars with low He content. Finally, it is worth mentioning the recent discovery of the two white dwarfs with oxygen-rich atmospheres by Gänsicke et al. (2010) for which a post-super AGB origen is plausible. In closing, we recall that some of the possible evolutionary paths that H-deficient white dwarfs may follow are outlined in Fig. 4.

6 Stellar pulsations and variable white dwarfs

Until a couple of decades ago, almost all that we knew about the properties of stars was derived from observations of their surface layers. Fortunately, the useful circumstance that many stars pulsate opened a new opportunity to probe the interior of stars. The study of stellar pulsations, also called *stellar seismology* or *asteroseismology*, is a relatively young field of stellar astrophysics that, by means of the confrontation between the observed frequencies (periods) of pulsating stars and appropriate theoretical models, is able to infer details about their origin, internal structure, and evolution. The larger the number of frequencies detected in a given star, the more powerful asteroseismology becomes. Asteroseismological inferences are not limited to global quantities, such as gravity, effective temperature or stellar mass; they provide, in addition, information about the internal rotation profile, the chemical composition, the run of the local sound speed, the presence and strength of magnetic fields, the extent of convective regions, and several other interesting properties. It is important to note that the main observable of asteroseismology, the oscillation frequencies, are the quantities that one can most accurately measure for a star.

Stellar pulsations are the eigenmodes of stars, that is, standing waves characterized by specific discrete values of frequency—the eigenfrequencies of the star—and the associated time-dependent perturbations in displacement, pressure, density, gravitational field, etc. are called eigenfunctions. Each star has a unique spectrum of eigenfrequencies, which is fixed by the details of its structure. Pulsation modes that maintain spherical symmetry are called radial modes. These are the simplest oscillations that a star is able to sustain, and are the type of pulsations exhibited by classical variable stars such as Cepheids and RR Lyra. When pulsations depart from spherical symmetry, the modes are called nonradial modes. Radial pulsations can be considered as a special case of nonradial modes. In recent years it has been realized that different kinds of stellar objects at different locations in the Hertzsprung-Russell diagram and evolutionary stages undergo nonradial pulsations: solar-like, γ Doradus, δ Scuti, roAp, SPB, β Cephei, R CrB, WR/LBV, V361 Hya, V1093 Her, and, relevant for this review, variable white dwarf stars. For specific details, we refer the reader to the excellent reviews of Cox (1980), Unno et al. (1989), Brown and Gilliland (1994), and Gautschy and Saio (1995, 1996).

In the course of their lives, white dwarfs cross several instability strips where they become nonradial pulsating variable stars. Pulsations manifest themselves as



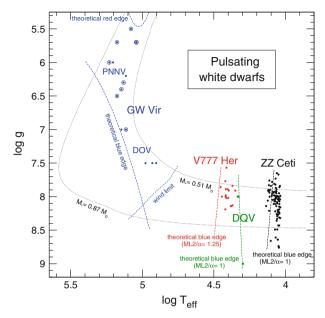


Fig. 15 The location of the several classes of pulsating white dwarf stars in the $\log T_{\rm eff} - \log g$ plane. Two post-VLTP (H-deficient) evolutionary tracks are plotted for reference. Also shown is the theoretical blue edge of the instability strip for the GW Vir stars (Córsico et al. 2006), the V777 Her stars (Córsico et al. 2009a), the DQV stars (Córsico et al. 2009d), and the ZZ Ceti stars (Fontaine and Brassard 2008)

periodic bright variations in the optical and also in the far-ultraviolet (FUV) regions of the electromagnetic spectrum. Typical light curves show peak-to-peak amplitudes between 0.4 mmag and 0.3 mag. Pulsating white dwarfs are found at four regimes of effective temperature and gravity (Fig. 15). The hottest known class (80,000 K < $T_{\rm eff} \leq 180,000 \, {\rm K}$ and $5.5 \leq \log g \leq 7.5$) is constituted by variable H-deficient, C-, O- and He-rich atmosphere pre-white-dwarf stars, named pulsating PG 1159 stars. This family includes some objects that are still surrounded by a nebula; they are the variable planetary nebula nuclei, designed as PNNVs. Pulsating PG 1159 stars that lack a nebula are called DOVs. Both groups (DOVs and PNNVs) are frequently referred to as GW Vir variable stars after the prototype of the class, PG 1159-035 (McGraw et al. 1979). At substantially lower effective temperatures and higher gravities $(22,000 \,\mathrm{K} \le T_{\mathrm{eff}} \le 29,000 \,\mathrm{K}$ and $7.6 \le \log g \le 8.2$), we find the pulsating DB (He-rich atmospheres) white dwarfs, also called DBVs or V777 Her variable stars, the existence of which was theoretically predicted by Winget et al. (1982b) before their discovery. The next class of degenerate pulsators are the cool (10,500 K \leq $T_{\rm eff} \leq 12{,}500\,{\rm K}$ and $7.8 \leq \log g \leq 8.8$) pulsating DA (H-rich atmospheres) white dwarfs, also called DAVs or ZZ Ceti variable stars. This was the first class of pulsating white dwarfs to be observed (Landolt 1968). Between the DBV and the DAV instability strips, we find the recently discovered class of hot DQ variable white dwarfs, or DQVs (19,000 K $\leq T_{\rm eff} \leq$ 22,000 K). They are white dwarfs with C- and He-rich atmospheres. The analysis of the prototype of this class (SDSS J142625.71+575218.3) carried out by Green et al. (2009) appeared to confirm the pulsating nature of this star,



Class	Known pulsators	Visual magnitudes	T _{eff} (kK)	Periods (min)	Amplitudes (mag)	Driving mechanism
PNNV (1984)	10	11.8–16.6	110–170	7–100	0.01-0.15	κ-γ (C/O)
DOV (1979)	6	14.8-16.7	80-160	5-43	0.02-0.1	<i>κ</i> − <i>γ</i> (C/O)
V777 Her (1982	2) 20	13.6–16.7	22.4–28.4	2–18	0.05-0.3	κ– $γ$ (HeII) (convection?)
DQV (2008)	3	17.7–19.6 ^a	19–22	4–18	0.005-0.015	κ – γ (C) (convection?)
ZZ Ceti (1968)	145	12.2–16.6	10.4–12.4	1.6–23.3	0.01-0.3	$\kappa - \gamma$ (HI) convection

Table 2 Properties of pulsating white dwarfs

thus unequivocally ruling out the interacting binary hypothesis that was initially put forward by Montgomery et al. (2008) in the discovery paper. Table 2, adapted from O'Brien (2003), presents a summary of the main characteristics of each class of pulsating white dwarf stars. The first column corresponds to the name of each class and the year of discovery of the first member of the group, the second column shows the number of members, columns 3–6 list the visual magnitudes, effective temperatures, periods, and amplitudes, respectively, and the last column shows the driving mechanism supposed to act in each case.

Among the several classes of pulsating stars, the study of pulsating white dwarfs is probably the area that has experienced the most rapid progress. According to the classical review of Winget (1988), this has been the result of several fortunate facts: (1) the relatively simple physical structure of white dwarfs, combined with the apparently slow rotation rate and weak magnetic field, which ensures simplicity also in their pulsation properties; (2) the pulsation amplitudes are small enough to be treated in the framework of linear theory, but large enough still to be readily detectable; (3) the multiperiodic nature of white dwarf pulsations, which provides many independent clues to their underlying stellar structures; and (4) the periods are typically short enough, thus enabling observers to detect many cycles in a single run. For recent excellent reviews about pulsating white dwarf stars we refer the reader to the papers of Winget and Kepler (2008) and Fontaine and Brassard (2008).

6.1 Brief history of discovery

A full account of the history of discovery of pulsating white dwarf stars can be found in the work of Vuille (1998) and in the review articles of Winget (1988) and Winget and Kepler (2008). The notion of pulsations in white dwarfs goes back to the mid-20th century, when Sauvenier-Goffin (1949) and Ledoux and Sauvenier-Goffin (1950) explored for the first time the possibility that white dwarfs could undergo stellar pulsations. They found that rapid variability, associated to radial modes driven by H burning, should be exhibited by white dwarfs. The absence of high-frequency variability typical of radial modes in these stars led to the conclusion that the energy source of



^a g Magnitude of the SDSS ugriz system

white dwarfs could not be nuclear reactions. This, in turn, clarified the role of release of thermal energy as the main agent of white dwarf evolution, paving the way for the development of Mestel's (1952) model of white dwarf cooling (Sect. 2.5.2).

The first variable white dwarf, HL Tau 76, was serendipitously discovered by Landolt (1968), who did not even suspect that the finding would later result in a new and fascinating field of stellar research. In fact, in the abstract of his paper, Landolt just announced: "Photoelectric data which point to a 12^m.5 variation in the brightness of a white-dwarf-like star are discussed." The luminosity variations detected in HL Tau 76, with a period of about 740 s, were too long to be attributed to radial modes, according to the theoretical studies available at that time (Faulkner and Gribbin 1968; Ostriker and Tassoul 1968). Two other variable white dwarfs were discovered in the meantime by Lasker and Hesser (1969, 1971): G 44–32 (with periods in the range 600–800 s) and R 548 (with periods in the range 200–300 s). The newly discovered variabilities in these compact objects were attributed to nonradial gravity modes rather than purely radial modes (Warner and Robinson 1972; Chanmugam 1972), in agreement with the theoretical estimations of Baglin and Schatzman (1969) and Harper and Rose (1970) available at that time.

Further confirmation that the variability of white dwarfs was due to nonradial gravity modes came from the detection of rotational splitting in R 548 (Robinson et al. 1976), where rotation breaks the mode degeneracy and each frequency is split into multiplets of frequencies. McGraw (1979) carried out very important observational work that provided strong confirmation of the gravity-mode nature of variable white dwarfs. The multicolor Strömgen high-speed photometric data of that work suggested that the bright variations were entirely due to surface temperature variations, and not to changes in radius, in line with the fact that gravity modes are characterized by a predominantly tangential displacement (Sect. 7). The very important work by Robinson et al. (1982) provided unequivocal theoretical support for the idea that the luminosity variations are entirely due to surface temperature variations, and that the variations of radius are as small as $\delta R_*/R_* \sim 10^{-4}$. Note that the linear theory of nonradial pulsations does not provide any clue to the value of the fractional change in radius, since the governing equations are homogeneous and the normalization of the eigenfunctions is arbitrary (Cox 1980).

A breakthrough in the field of white dwarf pulsations was the foundation of the Whole Earth Telescope consortium (Nather et al. 1990), most commonly known as WET, the first of several global networks for asteroseismology that enabled uninterrupted light curves spanning 1–2 weeks to be obtained, thus avoiding the regular gaps in data caused by the inevitable regular appearance at each site of the Sun. Details about WET and its first applications are described in Nather et al. (1990) and Winget et al. (1991, 1994).

The study of pulsating white dwarf stars through asteroseismology has in recent years enabled astronomers to access a wealth of details about the internal structure of white dwarfs, otherwise inaccessible by means of traditional techniques. Before moving onto the pulsational properties of white dwarfs and corresponding asteroseismological tools and applications, we briefly review below the theory of stellar pulsations, with the emphasis on nonradial gravity-mode pulsations.



7 Overview of nonradial pulsations

In what follows, we briefly describe the basic properties of nonradial modes. This overview will be necessarily succinct, so we refer the reader to the excellent monographs by Unno et al. (1989) and Cox (1980) for further details about the theory of linear nonradial stellar pulsations. Nonradial modes are the most general kind of stellar oscillations. There exist two subclasses of nonradial pulsations, namely, *spheroidal* modes, for which $(\nabla \times \xi)_r = 0$ and $\sigma \neq 0$, and *toroidal* modes, for which $(\nabla \cdot \xi) = 0$ and $\sigma = 0$, where ξ is the displacement vector and σ is the pulsation frequency. Of interest in this review are the spheroidal modes, which are further classified into g-, f-, and p-modes according to the main restoring force acting on the oscillations, being gravity (buoyancy) for the g- and f-modes and pressure gradients for the p-modes.

For a spherically symmetric star, a linear nonradial pulsation mode can be represented as a three-dimensional standing wave of the form:

$$\psi'_{k\ell m}(r,\theta,\phi,t) = \psi'_{k\ell m}(r) Y_{\ell}^{m}(\theta,\phi) e^{i\sigma_{k\ell m}t}, \tag{32}$$

where the prime indicates a small Eulerian perturbation of a given quantity ψ (pressure, gravitational potential, etc.) and $Y_{\ell}^{m}(\theta,\phi)$ are the corresponding spherical harmonics. Geometrically, $\ell = 0, 1, 2, \dots$ is the number of nodal lines in the stellar surface and $m=0,\pm 1,\ldots,\pm \ell$ is the number of such nodal lines in longitude. Note that radial pulsations are recovered when $\ell = 0$. In the absence of any physical agent able to remove spherical symmetry (such as magnetic fields or rotation), the eigenfrequencies $\sigma_{k\ell m}$ are dependent upon ℓ but are $(2\ell+1)$ -fold degenerate in m. Finally, $\psi'_{k\ell m}(r)$ is the radial part of the eigenfunctions, which for realistic models must be necessarily computed numerically together with $\sigma_{k\ell m}$. The eigenfunctions and eigenvalues are obtained as solutions of an eigenvalue problem of fourth order in space, if we are considering the adiabatic approximation (dS = 0), which has analytical solution only for an unrealistic star model consisting of a homogeneous compressible sphere (Pekeris 1938). The index $k = 0, 1, \ldots$, known as the radial order of the mode, represents (in the framework of simple stellar models such as those of white dwarf stars) the number of nodes in the radial component of the eigenfunction. They constitute concentric spherical surfaces where radial displacement is null. For g-modes, the larger the value of k, the lower the oscillation frequency, while for p-modes the opposite holds.

White dwarf and pre-white-dwarf stars pulsate in nonradial g-modes with periods between about 100 and 1,200 s, although PNNVs are able to pulsate with much longer periods, up to about 6,000 s. Curiously, the g-mode periods of white dwarfs are of the order of magnitude of p-mode periods for nondegenerate pulsating stars. It is interesting to note that radial modes and p-modes with periods between 0.1 and 10 s have been found to be pulsationally unstable in a number of theoretical stability analyses (Saio et al. 1983; Kawaler 1993); however, these short-period modes have never been observed in any white dwarf star, although interest in this topic has recently been renewed (Silvotti et al. 2007). Finally, we mention that, until now, only modes with $\ell=1$ and $\ell=2$ have been identified with high confidence in pulsating white



dwarfs. Modes with higher values of ℓ are thought to be excited, but due to geometric cancelation effects (Dziembowski 1977), they would be very difficult to detect (however, see Sect. 7.5).

7.1 Classes of spheroidal modes and critical frequencies

Generally speaking, *g*-modes are characterized by low oscillation frequencies (long periods) and by displacements of the stellar fluid essentially in the horizontal direction. The structure of the *g*-mode period spectrum is governed by the Brunt–Väisälä frequency, given by

$$N^{2} = g \left(\frac{1}{\Gamma_{1}} \frac{\mathrm{d} \ln p}{\mathrm{d}r} - \frac{\mathrm{d} \ln \rho}{\mathrm{d}r} \right), \tag{33}$$

where g is the local gravitational acceleration. If $N^2 > 0$ then N is the (real) frequency of oscillation of a parcel of stellar fluid around its equilibrium level under gravity (Unno et al. 1989). On the other hand, p-modes have high frequencies (short periods) and are characterized by essentially radial displacements of the stellar fluid. The critical frequency for p-modes is the Lamb frequency, defined as

$$L_{\ell}^{2} = \ell(\ell+1)\frac{c_{\rm s}^{2}}{r^{2}},\tag{34}$$

 $c_{\rm s}$ being the local adiabatic sound speed, defined as $c_{\rm s}^2 = \Gamma_1 p/\rho$, with $\Gamma_1 = ({\rm d} \ln \rho){\rm d} \ln \rho)_{\rm ad}$. A sound wave travels a distance $\approx 2\pi r/\ell$ horizontally in a time interval of $\approx 2\pi/L_\ell$ (Unno et al. 1989).

Finally, there is a single f-mode for a given $\ell \geq 2$ value. Usually, this mode does not have any node in the radial direction (k = 0) and possesses an intermediate character between g- and p-modes. In fact, its eigenfrequency lies between that of the low-order g- and p-modes, and generally slowly increases when ℓ increases.

7.2 Asymptotic behavior for high radial order

When the radial order is high enough $(k \gg 1)$ and for a small value of ℓ , the frequency of *p*-modes is approximately given by (Tassoul 1980)

$$\sigma_{k\ell} \approx \frac{\pi}{2} \left(2k + \ell + n + \frac{1}{2} \right) \left[\int_{0}^{R_*} \frac{1}{c_s(r)} \, \mathrm{d}r \right]^{-1}. \tag{35}$$

Here n is the polytropic index characterizing the structure of the surface layers of a stellar model. On the other hand, for completely radiative or completely convective and chemically homogeneous stellar models, the frequency of g-modes for $k \gg 1$ is given by



$$\frac{1}{\sigma_{k\ell}} \approx \frac{\pi}{2} \left(2k + \ell + n + \frac{1}{2} \right) \frac{1}{\sqrt{\ell(\ell+1)}} \left[\int_{0}^{R_*} \frac{N(r)}{r} \, \mathrm{d}r \right]^{-1}. \tag{36}$$

From Eq. 35 we have, for p-modes with fixed ℓ ,

$$\Delta \sigma^{a} = \sigma_{k+1\ell} - \sigma_{k\ell} = \pi \left[\int_{0}^{R_*} \frac{1}{c_s(r)} dr \right]^{-1} = \text{constant}, \tag{37}$$

that is, the asymptotic frequency spacing of p-modes is constant (and not dependent on ℓ) in the limit of high radial order. The value of the constant depends only on the profile of the adiabatic sound speed, $c_s(r)$, in the interior of the star. Similarly, from Eq. 36 we have, for g-modes with fixed ℓ ,

$$\Delta \Pi_{\ell}^{a} = \Pi_{k+1\ell} - \Pi_{k\ell} = \frac{2\pi^{2}}{\sqrt{\ell(\ell+1)}} \left[\int_{0}^{R_{*}} \frac{N(r)}{r} \, dr \right]^{-1} = \text{constant}, \quad (38)$$

where $\Pi_{k\ell}=2\pi/\sigma_{k\ell}$ is the pulsation period. Thus, the asymptotic period spacing of g-modes is a constant value (which depends on ℓ) in the limit of high radial order. This constant value is fixed by the Brunt–Väisälä frequency.

7.3 Local analysis and propagation diagrams

Important insights into the properties of nonradial pulsation modes can be derived by means of a "local analysis." If we consider modes with very short wavelengths (large wavenumber k_r), that is, high-radial-order modes ($k \gg 1$), and in the framework of the Cowling approximation— $\Phi'=0$, Φ being the gravitational potential (Cowling 1941)—the coefficients in the pulsation equations vary slowly in comparison with the eigenfunctions, and then the solutions are proportional to $e^{ik_r r}$. The result of this local analysis is the following dispersion relation:

$$k_r^2 = \frac{1}{\sigma^2 c_s^2} \left(\sigma^2 - L_\ell^2 \right) \left(\sigma^2 - N^2 \right).$$
 (39)

If $\sigma^2 > N^2$, L_ℓ^2 or $\sigma^2 < N^2$, L_ℓ^2 , then $k_r^2 > 0$ and $k_r \in \text{Re}$, and the solutions can propagate radially. These inequalities define two propagation regions or "resonant cavities" in the interior of the star: the p-region (corresponding to propagating p-modes) and the g-region (associated with propagating g-modes). If, on the contrary, $N^2 > \sigma^2 > L_\ell^2$ or $L_\ell^2 > \sigma^2 > N^2$ then $k_r^2 < 0$ and $k_r \in \text{Im}$, and thus the solutions are evanescent, that is, the amplitude of oscillation increases or decreases exponentially with r.



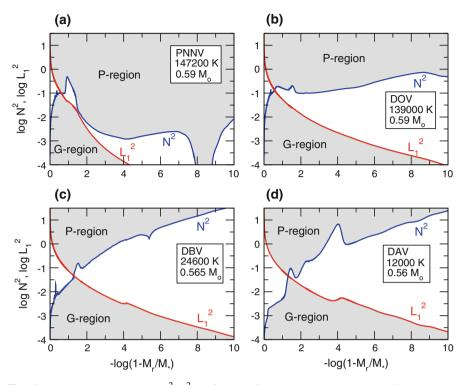


Fig. 16 Propagation diagrams ($\log N^2$, L_ℓ^2 as a function of $-\log(1-M_r/M_*)$) corresponding to selected pre-white-dwarf and white dwarf stellar models. Panel **a** depicts the situation of a PNNV star, panel **b** corresponds to a DOV star, panel **c** is representative of a DBV star, and panel **d** depicts the case of a DAV star. *Gray zones* correspond to wave propagation regions

To illustrate the behavior described by the dispersion relation Eq. 39 in the specific case of white dwarfs, we display in Fig. 16 the propagation diagrams corresponding to four selected pre-white-dwarf and white dwarf stellar models. Panel (a) corresponds to a PG 1159 model at stages before the evolutionary knee (Fig. 15), which is representative of a PNNV star; panel (b) shows the situation of a PG 1159 model located after the evolutionary knee, representative of a DOV star; panel (c) is representative of a DBV star; and finally, panel (d) corresponds to a DAV star. In each diagram, the profile of the Brunt–Väisälä frequency and the Lamb frequency (for $\ell=1$) are plotted.

Two outstanding features shown in this figure are worthy of comment. To begin with, while the Lamb frequency exhibits similar qualitative behavior for all four models, the Brunt–Väisälä frequency shows very important differences, basically produced by changes in the strength of electronic degeneracy at the different evolutionary stages considered. This is particularly noticeable when we compare the case of the DOV model with the DBV model, and, in turn, with the DAV model. The changes in the Brunt–Väisälä frequency lead to important changes in the extension and location of the propagation cavities. For instance, in the case of the PNNV and DOV models, *g*-modes are allowed to propagate mainly at the deep regions of the core due to the



large values of N^2 there. This is because electron degeneracy is not important at these stages. The p-modes, on the other hand, are able to propagate in more external regions. This behavior is shared by all "normal" (nondegenerate) pulsating stars. Note that, in the case of the PNNV model, there is a range of frequencies for which the modes are allowed to propagate in the p-region as well as in the g-region. These correspond to modes with mixed (p and g) character. In the case of the DAV model, the most degenerate configuration, the Brunt–Väisälä frequency is very small at the core region, forcing g-modes to propagate mainly in the stellar envelope. On the contrary, p-modes are restricted to propagate in the inner zones of the star. In summary, while g-modes probe mainly the central regions in the case of PNNV and DOV stars, they are strongly sensitive to the outer layers in the case of DBV and DAV stars. Note, however, that some g-modes with low-order k are still able to probe the deep interior of DAVs and DBVs, thus allowing some inferences on the structure of the carbon–oxygen core to be made.

The second important feature exhibited by the propagation diagrams of Fig. 16 is the presence of several bumps and peaks in the Brunt–Väisälä frequency. These are due to the presence of steep density gradients in the interior of white dwarf models, induced by several chemical transition regions (see Sect. 4.1). If white dwarfs were chemically homogeneous, then the Brunt–Väisälä frequency should exhibit very smooth behavior. The chemical structure of realistic white dwarf and pre-white-dwarf models (with different evolutionary histories) described in Fig. 16 is shown in Fig. 17. This figure shows the fractional abundances of the main chemical species. For white dwarfs and pre-white-dwarfs, the Brunt–Väisälä frequency must be numerically assessed by means of the relation (Tassoul et al. 1990; Brassard et al. 1991)

$$N^2 = \frac{g^2 \rho}{P} \frac{\chi_T}{\chi_\rho} \left(\nabla_{\text{ad}} - \nabla + B \right), \tag{40}$$

where $\chi_T = (\partial \ln P / \partial \ln T)_{\rho}$ and $\chi_{\rho} = (\partial \ln P / \partial \ln \rho)_T$, ∇ and ∇_{ad} are the actual and adiabatic temperature gradients, respectively, and B, the Ledoux term, is given by

$$B = -\frac{1}{\chi_T} \sum_{i=1}^{n-1} \chi_{X_i} \frac{d \ln X_i}{d \ln P}.$$
 (41)

Here X_i is the abundance by mass of species i, n is the total number of species considered, and

$$\chi_{X_i} = \left(\frac{\partial \ln P}{\partial \ln X_i}\right)_{\rho, T, \{X_{i \neq i}\}}.$$
(42)

This formulation (the "modified Ledoux" treatment) has the advantage of avoiding the numerical problems that appear when Eq. 33 is employed to compute N in the strongly degenerate matter typical of white dwarf interiors (Brassard et al. 1991), and at the same time it explicitly accounts for the contribution to N by any change in composition in the interior of the model (zones of chemical transition) by means of the Ledoux term B of Eq. 41. The correct treatment of the Brunt–Väisälä frequency



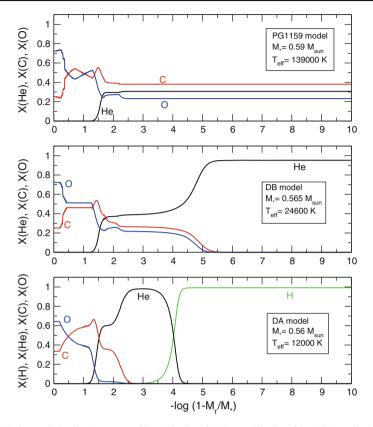


Fig. 17 The internal chemical structure of the white dwarf and pre-white-dwarf models described in Fig. 16

in the interfaces of chemical composition in stratified white dwarfs is very important, particularly in connection with the resonance effect of modes known as "mode trapping" (see Sect. 8.2 below).

7.4 Effects of slow rotation and weak magnetic fields

We have seen that, in the absence of rotation and/or magnetic fields, each eigenfrequency is $(2\ell+1)$ -fold degenerate. This degeneracy occurs due to the absence of a preferential axis of symmetry for oscillations. In the presence of slow rotation, as appears to be the case for most white dwarfs, we have $\Omega \ll \sigma_{k\ell m}$, where Ω is the angular frequency of rotation. In this case, perturbation theory can be applied to first order, and then each frequency is split into $(2\ell+1)$ equally spaced components, thus completely lifting the degeneracy in frequency. Each component of the multiplet is given by

$$\sigma_{k\ell m}(\Omega) = \sigma_{k\ell}(\Omega = 0) + \delta \sigma_{k\ell m}. \tag{43}$$



If rotation is rigid ($\Omega = \text{constant}$), the correction to the eigenfrequencies is expressed as

$$\delta \sigma_{k\ell m} = -m \ \Omega (1 - C_{k\ell}), \tag{44}$$

with $m = 0, \pm 1, ..., \pm \ell$ and $C_{k\ell}$ being coefficients that depend on the details of the stellar structure and the eigenfunctions obtained in the nonrotating case. Such coefficients are given by (Cowling and Newing 1949; Ledoux 1951)

$$C_{k\ell} = \frac{\int_0^{R_*} \rho r^2 \left[2\xi_r \xi_t + \xi_t^2 \right] dr}{\int_0^{R_*} \rho r^2 \left[\xi_r^2 + \ell(\ell+1)\xi_t^2 \right] dr},\tag{45}$$

where ξ_r and ξ_t are the radial and the tangential eigenfunctions, respectively. We note that, in the case of p-modes, if k increases then $\xi_r \gg \xi_t$ and thus $C_{k\ell} \to 0$. In the case of g-modes, on the other hand, when k is large, then $\xi_r \ll \xi_t$ in such a way that $C_{k\ell} \to 1/\ell(\ell+1)$.

If the condition of rigid rotation is relaxed and we assume spherically symmetric rotation, $\Omega = \Omega(r)$, the correction to the eigenfrequencies is given by (Hansen et al. 1997)

$$\delta \sigma_{k\ell m} = -m \int_{0}^{R_*} \Omega(r) K_{k\ell}(r) \, \mathrm{d}r, \tag{46}$$

where $K_{k\ell}(r)$ is the first-order rotation kernel computed from the rotationally unperturbed eigenfunctions according to

$$K_{k\ell}(r) = \frac{\rho r^2 \left\{ \xi_r^2 - 2\xi_r \xi_t - \xi_t^2 \left[1 - \ell(\ell+1) \right] \right\}}{\int_0^{R_*} \rho r^2 \left[\xi_r^2 + \ell(\ell+1) \xi_t^2 \right] dr}.$$
 (47)

The presence of a weak magnetic field in a pulsating white dwarf also destroys the frequency degeneracy, but at variance with the case of rotation, the degeneracy is only partially lifted. In this case it can be shown that, after applying the perturbative approach and assuming a simple configuration for the magnetic field of the star, each eigenfrequency is split into $(\ell+1)$ components:

$$\sigma_{k\ell m}(B) = \sigma_{k\ell}(B=0) + \sigma'_{k\ell}(B), \tag{48}$$

where the correction $\sigma'_{k\ell}$, which involves complex mathematical expressions, depends on $B^2 = |\mathbf{B}|^2$, and also on m^2 instead m (Jones et al. 1989). We note that, in the presence of a magnetic field, even the component m=0 can be shifted. This is at variance with the case of rotation. Also, we mention that generally g-modes are more affected than p-modes by the presence of a magnetic field.



7.5 Mode identification

Mode identification consists in assigning the indices k, ℓ , and m to a given observed pulsation mode. This is the first step in an asteroseismological analysis because it connects the models to observations. It is generally a very difficult task, in particular in the case of the radial order k, because it is not an observable quantity. Traditionally, identification of ℓ and m in white dwarfs has been performed through rotational mode splitting. Due to the presence of rotation, each frequency appears as a multiplet containing $(2\ell+1)$ components (Sect. 7.4). Thus, a triplet of modes corresponds to dipole ($\ell = 1$) modes, a quintuplet corresponds to quadrupole ($\ell = 2$) modes, and so on. In some cases, it is possible to assign m to each component of the multiplets. Another way to obtain the value of ℓ of a series of pulsation modes is using the period spacing. The idea is to compare the observed mean period spacing between adjacent modes $(\overline{\Delta \Pi_k} = \overline{\Pi_{k+1} - \Pi_k})$ and the asymptotic period spacing $(\Delta \Pi_\ell^a)$, which, for g-modes, is dependent on ℓ —see Eq. 38 in Sect. 7.2. Thus, by matching the observed period spacing with the theoretically predicted value of $\Delta \Pi_{\ell}^{a}$, the value of ℓ can be inferred. The observation of $\overline{\Delta \Pi_k}$ also is employed to infer the stellar mass of white dwarfs (see Sect. 8.1 below).

The two above-mentioned methods have been applied successfully to the DOV stars PG 1159-035 (Winget et al. 1991) and PG 2131+066 (Kawaler et al. 1995), and to the DBV white dwarf GD 358 (Winget et al. 1994). This has been possible thanks to the long and continuous time-series photometry obtained with the WET array, which allowed the rotation multiplet structure to be resolved and a large number of modes to be detected, which allowed the period spacing to be derived. However, in spite of the employment of the WET, it has not been possible to achieve the same success for any DAV star. This is due to the small number of periods detected and/or the complex and changing structure of the pulsation spectrum characterizing DAVs. Robinson et al. (1995) devised a method for mode identification that applies even in cases in which a very reduced number of periods are detected. The method is based on the effects of limb-darkening on the pulsation amplitudes. A nonradial g-mode in a white dwarf manifests itself as perturbations in the temperature which, in turn, create bright and dark regions on the stellar surface. Nonradial modes of each ℓ value experience geometrical cancelation due to the presence of these regions with opposing phases. At short wavelengths, limb-darkening is stronger, reducing the effects of cancelation on modes with high values of ℓ . As a result, the amplitudes of pulsations are sensitive to ℓ (and are insensitive to m), and then it is possible to derive the harmonic degree. Use of this method (called time-resolved ultraviolet spectroscopy) allowed Robinson et al. (1995) to infer that the largest-amplitude mode of the DAV G 117-B15A had $\ell = 1$, van Kerkwijk et al. (2000) employed this method and found that the pulsations in the DAVs G 226-29 and G 185-32 are consistent with $\ell = 1$. Nitta et al. (1998) also used this method for the DBV white dwarf GD 358 but were only able to rule out the presence of modes with $\ell > 2$.

A variant of the above-mentioned method to identify ℓ was proposed by van Kerkwijk et al. (2000) and Clemens et al. (2000) and applied to the DAV white dwarf G 29-38. The method, called time-resolved optical spectroscopy, is based on the



dependence of the amplitudes of nonradial pulsation modes within the Balmer lines at visual wavelengths only. They found that for this star several modes are consistent with $\ell=1$, and that one mode is characterized by $\ell=2$. Kotak et al. (2002a) studied the DAV HS 0507+0434B, and Kotak et al. (2003) studied the DBV GD358. In both cases they found $\ell=1$ for most of the modes present in these stars. Kotak et al. (2004) also studied G 117–B15A, and by comparing the fractional wavelength dependence of the pulsation amplitudes (chromatic amplitudes) with models, they confirmed a previous report that the strongest mode, at 215 s, has $\ell=1$. The chromatic amplitude for the 272-s mode, on the other hand, is very puzzling, showing an increase in fractional amplitude with wavelength that cannot be reproduced by the models for any ℓ at optical wavelengths. Recently, Thompson et al. (2008) revisited the case of G 29-38 and confirmed several ℓ identifications and added four new values, including an additional $\ell=2$ and a possible $\ell=4$.

8 Asteroseismological tools

When a rich spectrum of nonradial *g*-modes of a variable white dwarf is available, and the eigenmodes have been correctly identified, asteroseismology can be applied to infer the fundamental parameters of the star. Obviously, the larger the number of independent periods detected, the larger the amount of information that can be inferred. Below, we describe the asteroseismological methods currently employed to probe the interiors of pulsating white dwarfs. They can provide information about the stellar mass, the internal chemical stratification, the rate of rotation, the existence of magnetic fields, the cooling timescale and core composition, and the outer convection zone.

8.1 Period spacing: determination of the stellar mass

The stellar mass of a pulsating white dwarf can be obtained from the observed period spacing once the harmonic degree ℓ is identified. From Eq. 33 or Eq. 40 it is clear that the Brunt-Väisälä frequency is directly proportional to the gravity. Thus, the period spacing is inversely proportional to the gravity through Eq. 38, and to the stellar mass. Therefore, by measuring the period spacing in a real star, the total mass can be inferred. This is particularly true for DOVs and PNNVs stars, because in these cases the periods and period spacings depend almost exclusively on the stellar mass, and to a much smaller extent, on the luminosity and the thickness of the He-rich outer envelope. This was first recognized by Kawaler (1987). The method, however, is not directly applicable to DBVs and DAVs, because for those stars the periods and period spacings are sensitive to the thickness of the He and/or H envelopes, in addition to the stellar mass. The approach consists in computing the asymptotic period spacing for white dwarf models of different effective temperatures, corresponding to evolutionary sequences of different stellar masses. By adopting the effective temperature of the target star as derived from spectroscopy, the observed period spacing can be matched to the asymptotic period spacing. This procedure is illustrated in Fig. 18 for the case of DOV stars. Specifically, in this figure we show the asymptotic period spacing $(\Delta \Pi_{\ell}^{\rm a})$ for



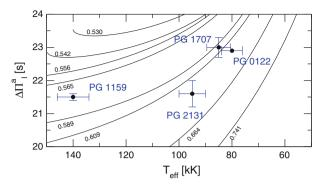


Fig. 18 The dipole ($\ell=1$) asymptotic period spacing ($\Delta \Pi_\ell^a$) for different stellar masses in terms of effective temperature. *Numbers* along each curve denote the stellar mass (in solar units) of the PG 1159 evolutionary sequences. The plot also shows the location of the high-gravity, low-luminosity GW Vir stars PG 0122+200, PG 1159-035, PG 2131+066, and PG 1707+427

 $\ell=1$ corresponding to PG 1159 evolutionary sequences of different stellar masses. In addition, selected low-luminosity, high-gravity pulsating PG 1159 stars have been included by using their observed $T_{\rm eff}$ and $\Delta \Pi$ values. The value of the stellar mass for each star can be obtained by simple linear interpolation.

The method described above is computationally inexpensive and has been widely used in the past because it does not involve pulsational calculations. However, we must emphasize that the derivation of the stellar mass using the asymptotic period spacing may not be entirely reliable in pulsating white dwarfs that have modes characterized by low and intermediate radial orders. This is because Eq. 38, which describes the asymptotic behavior of the period spacing, is strictly valid only in the limit of very high radial order (long periods) and for chemically homogeneous stellar models, while white dwarf stars are expected to be chemically stratified and characterized by strong chemical gradients built up during the progenitor star life (Sect. 4.1). Generally, this method can lead to overestimation of the stellar mass, except for stars that pulsate with very high radial orders, such as PNNV stars (Althaus et al. 2008a).

A more realistic approach to infer the stellar mass of PG 1159 stars is to compare the observed period spacing with the average of the computed period spacings. The average of the computed period spacings is computed as $\overline{\Delta \Pi_\ell} = (n-1)^{-1} \sum_k^n \Delta \Pi_k$, where $\Delta \Pi_k = \Pi_{k+1} - \Pi_k$ are the calculated period spacings and n is the number of computed periods lying in the range of the observed periods. Figure 19 illustrates this method for the case of PG 0122+200. In this case, the curves (notably jagged and irregular) correspond to $\overline{\Delta \Pi_\ell}$ for each PG 1159 evolutionary sequence with different stellar masses. Again, the location of the target star is given by the observed $T_{\rm eff}$ and $\Delta \Pi$ values, and the stellar mass of the target star can be inferred by simple interpolation. This method is more reliable for estimating the stellar mass of PG 1159 stars than that described above because, provided that the average of the computed period spacings is evaluated at the appropriate range of periods, the approach is adequate for regimes of short, intermediate, and long periods (i.e., for all k). When the average of the computed period spacings is taken over a range of periods characterized by high k values, then the predictions of the present method become closer



to those of the asymptotic period spacing approach. On the other hand, the present method requires detailed period computations, in contrast to the method described above. Note that, in the case of PG 0122+200, employment of the asymptotic period spacing overestimates the stellar mass, as compared with the inference from the average of the computed period spacing (0.62 versus $0.565\,M_\odot$) Finally, we note that the methods described in this section for assessing the stellar mass rely on the spectroscopic effective temperature, and the results are unavoidably affected by its associated uncertainty.

8.2 Mode trapping: hints about the chemical stratification

The period spectrum of chemically homogeneous stellar models is characterized by a constant period separation, given very accurately by Eq. 38. However, current evolutionary calculations predict that white dwarfs must have one or more composition gradients in their interiors (Sect. 4.1). The presence of one or more abrupt chemical transitions strongly modifies the character of the resonant cavity in which modes should propagate as standing waves. Specifically, chemical interfaces act as reflecting boundaries that partially trap certain modes, forcing them to oscillate with larger amplitudes in specific regions (bounded either by two interfaces or by one interface and the stellar center or surface) and with smaller amplitudes outside those regions. The requirement for a mode to be trapped is that the wavelength of its radial eigenfunction matches the spatial separation between two interfaces or between one interface and the stellar center or surface. This mechanical resonance, known as mode trapping, was first studied by Winget et al. (1981) and has been the subject of intense study in the context of stratified DA and DB white dwarfs—see, e.g., Brassard et al. (1992a) and Córsico et al. (2002a). In the field of PG 1159 stars, mode trapping has been extensively explored by Kawaler and Bradley (1994) and Córsico and Althaus (2006).

There are (at least) two ways to identify trapped modes in a given stellar model. First, we can consider the oscillation kinetic energy. Because the amplitude of eigenfunctions is arbitrarily normalized at the surface of the model, values of the kinetic energy are useful only in a relative sense. The oscillation kinetic energy is proportional to the integral of the squared amplitude of eigenfunctions, weighted by the density. Thus, modes propagating in the deep interior of the white dwarf, where densities are very high, will exhibit larger values than modes which are oscillating in the low-density, external regions. When only a single chemical interface is present, modes can be classified as modes trapped in the outer layers, modes confined in the core regions, or simply "normal modes"—which oscillate everywhere in the star—characterized by low, high, and intermediate values of kinetic energy, respectively (Brassard et al. 1992a).

A second (and more important from an observational point of view) consequence of mode trapping is that the period spacing $\Delta \Pi_k$, when plotted in terms of the pulsation period Π_k , exhibits strong departures from uniformity. The period difference between an observed mode and its adjacent modes ($\Delta k = \pm 1$) is an observational diagnostic of mode trapping, at variance with the kinetic energy, whose value is very difficult to estimate only from observation. For stellar models characterized by a single chemical



interface, local minima in $\Delta \Pi_k$ usually correspond directly to modes trapped in the outer layers, whereas local maxima in $\Delta \Pi_k$ are associated with modes confined to the core region.

Diagrams of $\Delta \Pi_k$ versus Π_k contain valuable information about the structure of the outer layers and the thickness of the outer envelope of a white dwarf. In particular, the difference of period between successive trapped modes (successive minima), or "cycle of trapping," is inversely proportional to the thickness of the outer envelope where the modes are trapped. On the other hand, the amplitude of the variation of $\Delta \Pi_k$, or "amplitude of trapping," is a measure of the thickness of the chemical transition region. The potential use of mode trapping to measure the thicknesses of the outer envelopes in DA and DB white dwarfs led several groups of researchers to derive a relation between the period of modes trapped in the outer envelope and the location of the transition region responsible for such a trapping, the so-called trapped modeperiod relation—see Kippenhahn and Weigert (1990) and Brassard et al. (1992a) for DAVs, Brassard et al. (1993) for DBVs, and Kawaler and Bradley (1994) for DOVs.

This method for estimating the thickness of the outer envelopes in white dwarfs, although very appealing and extremely useful from an asteroseismological point of view, relies on two important assumptions: (1) the existence of a unique relevant composition gradient in the interior of the star, that is, the most external one (He/H in DAVs, C/He in DBVs), thus neglecting other possible chemical interfaces located at the core regions; and (2) the assumption of diffusive equilibrium in the trace element approximation (Tassoul et al. 1990) to model the chemical transition regions. Córsico et al. (2001a, 2002a,b) published a series of pulsation studies based on detailed evolutionary DA white dwarf models characterized by outer chemical interfaces modeled through time-dependent element diffusion, and the chemical structure at the deep regions of the core resulting from the progenitor evolution. They showed that the mode-trapping features produced by the outer chemical transition region are actually much less important than previously thought, due to the fact that chemical profiles shaped by chemical diffusion are very smooth as compared with the predictions of the trace element approximation. In addition, these studies demonstrated that the chemical structure of the core regions can be a relevant source of mode trapping/confinement, in particular for modes of low radial order.

Thus, the rather simple picture of mode trapping in simplified models characterized by only one chemical interface becomes markedly complex when the stellar model is characterized by several chemical composition gradients, in particular for the regime of low order modes (short periods), where it is very difficult to disentangle which specific chemical interface is responsible for a given feature of mode trapping. In addition, Montgomery et al. (2003) have found an intrinsic degeneracy in the way that pulsation modes sample the core and the envelope of white dwarfs, which can potentially lead to an ambiguity in the asteroseismologically inferred locations of internal chemical structures. Figure 20 shows the period spacing and the kinetic energy for a realistic evolutionary DB white dwarf model with $M_* = 0.565 \, M_{\odot}$ and $T_{\rm eff} = 28,400 \, {\rm K}$. In this case, strong mode-trapping features are found even at high-order modes (long periods). Note that modes trapped in the outer He-rich envelope, which are characterized by minima of kinetic energy, do not correspond to minima in period spacing. The dashed line corresponds to the asymptotic period spacing. The chemical structure



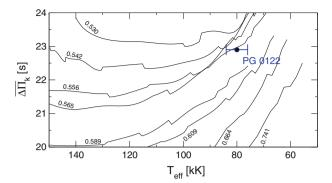


Fig. 19 Same as Fig. 18, but for the average of the computed period spacings $(\overline{\Delta \Pi_{\ell}})$

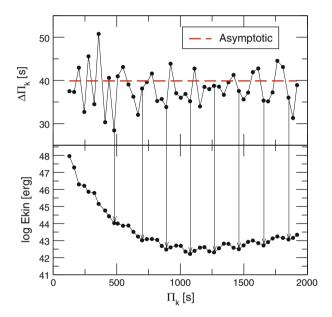


Fig. 20 The forward period spacing $\Delta \Pi_k$ (upper panel) and the pulsation kinetic energy (lower panel) in terms of the pulsation periods for a typical DB white dwarf model. Modes trapped in the outer He-rich envelope correspond to minima in $E_{\rm kin}$

of this model is plotted in the central panel of Fig. 17. The model has three different chemical transition regions, which combined produce the complex pattern of mode trapping displayed in Fig. 20.

In summary, when realistic evolutionary models of white dwarfs are considered in pulsational studies, the potential of using mode trapping to infer the location of the chemical interfaces (and the thickness of the envelope) is strongly weakened and becomes almost useless. Instead, all we can infer is that white dwarfs are in fact chemically stratified stars, thus confirming the predictions of the stellar evolution theory.



8.3 Frequency splitting: constraining the rotation rate and/or the magnetic field

We have seen in Sect. 7.4 that slow, solid-body rotation of a star produces a set of equally spaced frequencies, with a separation between each component of the multiplet given by $\delta \sigma_{k\ell m} = m \ (1 - C_{k\ell})\Omega$. This rotational splitting of frequencies is found in a large number of pulsating white dwarf stars. This fact can be exploited to estimate the rotation period of the star $(P_R = 2\pi/\Omega)$, as well as to identify the harmonic degree ℓ and the azimuthal order m of the modes. In practice, generally there are one or more components missing in the observed multiplets, and frequently the components that are present can have very different amplitudes. The mechanism of selection operating here is at present unknown (Winget and Kepler 2008). As an illustration of the inference of the rotation period in white dwarfs, we consider the prototypical star PG 1159–035. For this star, 20 triplets ($\ell = 1, m = -1, 0, +1$) and 8 quintuplets ($\ell = 2, m = -2, -1, 0, +1, +2$) have been identified (Winget et al. 1991). By computing the average of the frequency spacings between the components of multiplets ($\ell = 1, m = -1, 0, +1$) arotation period of $\ell = 1, m = -1, 0, +1$ arotation period of $\ell = 1, m = -1, 0, +1$ and 8 quintuplets ($\ell = 1, m = -1, 0, +1$) and 8 quintuplets ($\ell = 1, m = -1, 0, +1$) and 8 quintuplets ($\ell = 1, m = -1, 0, +1$) and 8 quintuplets ($\ell = 1, m = -1, 0, +1$) and 8 quintuplets ($\ell = 1, m = -1, 0, +1$) and 8 quintuplets ($\ell = 1, m = -1, 0, +1$) and 8 quintuplets ($\ell = 1, m = -1, 0, +1$) and 8 quintuplets ($\ell = 1, m = -1, 0, +1$) and 8 quintuplets ($\ell = 1, m = -1, 0, +1$) and 8 quintuplets ($\ell = 1, m = -1, 0, +1$) and 8 quintuplets ($\ell = 1, m = -1, 0, +1$) and 8 quintuplets ($\ell = 1, m = -1, 0, +1$) and 8 quintuplets ($\ell = 1, m = -1, 0, +1$) and 8 quintuplets ($\ell = 1, m = -1, 0, +1$) and 8 quintuplets ($\ell = 1, m = -1, 0, +1$) and 8 quintuplets ($\ell = 1, m = -1, 0, +1$) and 8 quintuplets ($\ell = 1, m = -1, 0, +1$) and 8 quintuplets ($\ell = 1, m = -1, 0, +1$) and 8 quintuplets ($\ell = 1, m = -1, 0, +1$) and 9

Employing a more self-consistent approach, Charpinet et al. (2009) recently revised the issue of the stellar rotation of PG 1159–035. On the basis of the asteroseismological model of Córsico et al. (2008) for that star, Charpinet et al. (2009) carried out detailed analysis of the individual multiplets by assuming solid-body and also differential internal rotation profiles, arriving at the firm conclusion that the star is rotating as a solid body with a rotation period of $P_{\rm R} = 33.61 \pm 0.59 \, \rm h$, in very good agreement with the previous result by Winget et al. (1991).

Finally, pulsating white dwarfs can exhibit magnetic frequency splitting. In this case, we have seen in Sect. 7.4 that a magnetic field can lead to a mode characterized by harmonic degree ℓ splitting into $\ell+1$ components, compared with the $2\ell+1$ components resulting from rotational splitting. Since the frequency separation of the multiplets depends on B^2 , by measuring the frequency separation, the magnitude of the magnetic field can be, in principle, estimated. Historically, the prototypical pulsating white dwarf showing magnetic splitting (doublets of frequency) is the DAV star R 548. However, solid arguments lead to the conclusion that the supposed magnetic doublets of this star may actually be rotational triplets with the central component m=0 having very small amplitude (Fontaine and Brassard 2008).

8.4 Rate of period changes: clues to the core chemical composition

The rates of period change of pulsation *g*-modes in white dwarfs are a very important observable quantity that can yield information about the core chemical composition. As a variable white dwarf evolves, its oscillation periods vary in response to evolutionary changes in the mechanical structure of the star. Specifically, as the temperature in the core of a white dwarf decreases, the plasma increases its degree of degeneracy so the Brunt-Väisälä frequency—the most important physical quantity in *g*-mode pulsations—decreases, and the pulsational spectrum of the star shifts to longer periods. On the other hand, residual gravitational contraction (if present) acts in the opposite direction, thus shortening the pulsation periods. Competition between the increasing



degeneracy and gravitational contraction gives rise to a detectable temporal rate of change of periods ($\dot{\Pi} \equiv d\Pi/dt$). Roughly, the rate of change of the pulsation period is related to the rates of change of the temperature at the region of the period formation, \dot{T} , and of the stellar radius, \dot{R}_* (Winget et al. 1983):

$$\frac{\dot{\Pi}}{\Pi} \approx -a\frac{\dot{T}}{T} + b\frac{\dot{R}_*}{R_*},\tag{49}$$

where a and b are constants whose values depend on the details of the white dwarf modeling (however, both a and $b \approx 1$). The first term in Eq. 49 corresponds to the rate of change in period induced by the cooling of the white dwarf, and it is a positive contribution; the second term represents the rate of change due to gravitational contraction, and it is a negative contribution. In principle, the rate of change of the period can be measured by observing a pulsating white dwarf over a long time interval when one or more very stable pulsation periods are present in their light curves. In the case of pulsating DA white dwarfs, cooling dominates over gravitational contraction, in such a way that the second term in Eq. 49 is negligible, and only positive values of the rate of change of period are expected. For the high effective temperatures characterizing the DOV/PNNV instability strip, gravitational contraction is still significant, to such a degree that its influence on $\dot{\Pi}$ can overcome the effects of cooling. In this case the second term in Eq. 49 is not negligible anymore and, consequently, either positive or negative values of $\dot{\Pi}$ are possible. For these hot pre-white-dwarfs, what determines whether $\dot{\Pi}$ is positive or negative is the character of the mode: if the pulsation period corresponds to a mode confined to the deep regions of the star, then a positive value of Π is expected, while if the mode is a mode trapped mostly in the outer layers, we would expect a negative value of $\dot{\Pi}$ (Kawaler and Bradley 1994). As for DBV stars, in which the influence of gravitational contraction on $\dot{\Pi}$ is negligible, it is found from theoretical evolutionary calculations that the expected rate of period change should be positive.

As an illustrative example of the temporal drift of periods in a white dwarf, Fig. 21 shows the evolution of periods with the effective temperature corresponding to a PG 1159 model before (left panel) and after (right panel) the model reaches the turning point in the Hertzsprung-Russell diagram (Fig. 15). Pulsation periods decrease in stages in which the model is still approaching its maximum effective temperature $(T_{\rm eff} \approx 176,600 \, {\rm K})$. When the model has already settled into the cooling phase, the periods increase. Note in the left panel of Fig. 21 that, when $T_{\rm eff} < 176,600 \, \rm K$, the loworder periods ($\Pi_k \lesssim 200 \text{ s}$) exhibit a behavior reminiscent of the well-known "avoided" crossing." When a pair of modes experiences avoided crossing, the modes exchange their intrinsic properties (Aizenman et al. 1977). These are modes with mixed character, that is, modes that behave as g-modes in certain zones of the star and as p-modes in other regions. Finally, we have included in Fig. 21 two thin dashed vertical lines that define three different regimes for the theoretical rate of period change: models exhibit negative (positive) rates of period change for effective temperatures to the left (right) of the red (blue) line, and positive and negative rates between the two lines (Córsico et al. 2008). Thus, we expect a pulsating PG 1159 star located in the region of the evolutionary knee to exhibit a mix of positive and negative values of $\dot{\Pi}$. A very



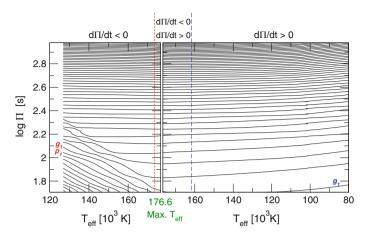


Fig. 21 The evolution of the $\ell=1$ pulsation periods Π in terms of the effective temperature, corresponding to the sequence of PG 1159 models with $M_*=0.5895\,M_\odot$. The *left panel* depicts the situation before the models reach the maximum value of effective temperature, and the *right panel* shows the situation when the models have already passed through this stage. Note that the orientation of the $T_{\rm eff}$ axis in the *left panel* is opposite to that of the *right panel*

recent study (Costa and Kepler 2008) suggests that the prototype star PG 1159–035 could be located precisely at the evolutionary knee in the Hertzsprung–Russell diagram, making it an excellent target to test the evolutionary models of pulsating white dwarfs.

What can be learned from the rate of period change? Observational measurements of $\dot{\Pi}$ can provide a sensitive probe of the structure and evolution of white dwarf stars. As shown by Winget et al. (1983), a measurement of the rate of period change of a pulsating white dwarf constitutes, particularly for DAV and DBV white dwarfs (which evolve at almost constant radius), a direct measurement of the cooling rate of the star. This, in turn, provides valuable information about the core chemical composition. For a given mass and internal temperature distribution, the rate of period change increases if the mean atomic weight of the core is increased. The mean atomic weight of the core of a white dwarf can be inferred, in principle, by comparing the observed value of $\dot{\Pi}$ with theoretical values from evolutionary sequences of white dwarfs with cores made of C and O (or heavier species such as Ne, Mg, etc.) with different mass fractions. A simple relation can be obtained by using the Mestel cooling law (Sect. 2.5.2). The result is $\dot{\Pi} = (3-4) \times 10^{-15} (A/14)$ [s/s] (van Kerkwijk et al. 2005).

The measured $\dot{\Pi}$ can also be used to detect the presence of planets orbiting around pulsating white dwarfs. If a planet is orbiting around a star, its distance to the Sun will change periodically as the star orbits around the center of mass of the system. If the star is a stable pulsator, then the orbital motion will change the pulse arrival times as seen from Earth, as compared with a constant period. The variation of the pulse arrival times is given by

$$\tau = \frac{a_{\rm p} m_{\rm p} \sin i}{M_* c},\tag{50}$$



where $a_{\rm p}$ and $m_{\rm p}$ are the orbital semi-axis and the mass of the planet, M_* is the total mass of the host star, c is the speed light, and i is the inclination of the orbit to the line of sight. Recently, Mullally et al. (2008) studied 15 DAVs. For the star GD 66 ($T_{\rm eff}=11,980~{\rm K}$, $\log g=8.05$) they found evidence (${\rm d}\Pi/{\rm d}t=1.35\times10^{-12}~{\rm s/s}$) of the presence of a planet with mass of $m_{\rm p}=2M_{\rm J}$, orbital semi-axis of $a_{\rm p}=2.35~{\rm AU}$, and orbital period of 4.5 years. In comparison, the rate of period change by cooling (${\rm d}\Pi/{\rm d}t\sim1\times10^{-15}~{\rm s/s}$) and by proper motion (${\rm d}\Pi/{\rm d}t\sim1\times10^{-16}~{\rm s/s}$) are much smaller. If the existence of a planet orbiting around GD 66 is confirmed, it would indicate that a planet can survive the expansion in the giant phase of its host star.

In addition, the measurement of $\dot{\Pi}$ in variable white dwarfs can be employed to set constraints on particle physics. McGraw et al. (1979) were the first to suggest that hot pulsating white dwarfs could be employed to determine the effect of neutrino cooling as a star becomes a white dwarf; see also Winget et al. (1983). The influence of neutrino energy loss on $\dot{\Pi}$ was discussed in detail by Kawaler et al. (1986b) for the case of DBV and DOV white dwarfs; see also Winget et al. (2004). In addition, Isern et al. (1992), Córsico et al. (2001b), and Bischoff-Kim et al. (2008b) have explored the effect on the rate of period change of DAV stars of a hypothetical axion emissivity. Finally, O'Brien and Kawaler (2000) have discussed the possibility of inferring limits on the theoretically determined plasmon-neutrino emission rates by employing DOV white dwarfs.

8.5 Period-to-period fits: the asteroseismological models

In this approach we seek pulsation models that best match the individual pulsation periods of the target pulsating white dwarf. To measure the goodness of the match between the theoretical pulsation periods $(\Pi_k^{\rm T})$ and the observed individual periods $(\Pi_i^{\rm O})$, a "quality function" is used:

$$\chi^{2}(M_{*}, T_{\text{eff}}) = \frac{1}{n} \sum_{i=1}^{n} \min \left[(\Pi_{i}^{O} - \Pi_{k}^{T})^{2} \right], \tag{51}$$

where *n* is the number of observed periods. For each star of interest, the model that shows the lowest value of χ^2 is adopted as the best-fit model.

Figure 22 illustrates this procedure, where the quantity $(\chi^2)^{-1}$ in terms of the effective temperature for different stellar masses is displayed for the pulsating PG 1159 star PG 0122+200, together with the corresponding spectroscopic effective temperature. The quantity $(\chi^2)^{-1}$ is preferred instead of χ^2 because it emphasizes those models that provide good agreement between the observed and theoretical periods. Obviously, the lower the value of χ^2 , the better the period match. Note the strong maximum of the inverse of the quality function in Fig. 22 for the case $M_* = 0.556 \, M_\odot$ and $T_{\rm eff} = 81,500 \, {\rm K}$. The associated PG 1159 model is adopted as the best-fit model for PG 0122+200. The quality of the period fit can be quantitatively measured by the average of the absolute period differences, $\overline{\Delta \Pi_i} = (\sum_{i=1}^n |\Delta \Pi_i|)/n$, where $\Delta \Pi_i = \Pi_i^O - \Pi_k$, and by the root-mean-square residual, $\sigma_{\Delta \Pi_i} = \sqrt{(\sum |\Delta \Pi_i|^2)/n}$. In the



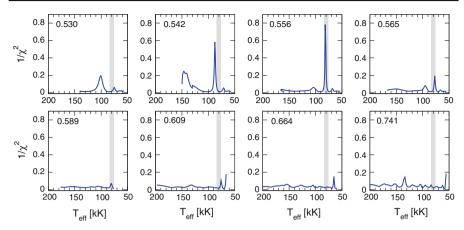


Fig. 22 The inverse of the quality function of the period fit in terms of the effective temperature. Each panel corresponds to a given value of stellar mass. The vertical *grey strip* indicates the spectroscopic value of $T_{\rm eff}$ and its uncertainties. Note the strong maximum of the inverse of the quality function for the case $M_* = 0.556 \, M_{\odot}$ and $T_{\rm eff} = 81,500 \, \rm K$, corresponding to the best-fit model for the pulsating PG 1159 star PG 0122+200 (from Córsico et al. 2007b)

example considered here for PG 0122+200, $\overline{\Delta \Pi_i}=0.88\,\mathrm{s}$ and $\sigma_{\Delta\Pi_i}=1.27\,\mathrm{s}$ were obtained (Córsico et al. 2007b). It is worth mentioning that, in some cases, it is possible to get a stellar model (the best-fit model) that nicely reproduces the period spectrum observed in pulsating stars without artificially tuning the value of structural parameters, which instead are kept fixed at the values predicted by the evolutionary calculations. This is the case of the asteroseismological studies on PG 1159 stars carried out by Córsico et al. (2007a,b, 2008, 2009b).

We close this section by noting that the period-fit approach described here yields an asteroseismological model from which one can infer, in addition to M_* , the luminosity, radius, gravity, and distance of the target star. In addition, the period-fit approach does not require—in principle—external constraints such as the spectroscopic value of $T_{\rm eff}$, i.e., the method works "by letting the pulsation modes speak for themselves"—see Metcalfe (2005) for an interesting discussion about this issue.

8.6 Nonlinear light-curve fits: constraining convection?

Light curves of pulsating white dwarfs exhibit a variety of shapes, in some cases being very simple and nearly sinusoidal, and in other cases exhibiting complex, strongly nonlinear features that frequently are variable with time—see Figs. 17–19 of Fontaine and Brassard (2008). In the last case, the Fourier transform contains many frequencies that are not genuine eigenfrequencies (that is, they cannot be labeled with numbers ℓ , m, and k), but instead they are just linear combinations and harmonics of real eigenfrequencies. As such, they do not carry information about the interior of the star. However, they can be exploited to extract information regarding the surface layers. As such, the study of nonlinearities in the light curve of a pulsating white dwarf can be considered as another (albeit nonconventional) asteroseismological tool.



Assuming that nonlinearities in the light curves appear as a result of the nonlinear response of the convection zone, Montgomery (2005) proposed a new technique for fitting observed nonsinusoidal light curves to study convection in white dwarfs, allowing inference of the depth of the outer convection zone and how the thickness of the convection zone changes as a function of effective temperature. Also, this technique allows constraints to be placed on mode identifications for the pulsation modes. Montgomery (2005) has been able to reproduce the pulse shape of a large-amplitude mode in the DAV G 29–38 and in the DBV star PG 1351+489. More recently, Montgomery (2008) improved and extended his technique and applied it to the multiperiodic DBV star GD 358, and also re-examined the case of PG 1351+489. His results indicate that GD 358 must have a thicker convection zone than PG 1351+489.

We stress that the technique of Montgomery (2005) assumes that the nonlinearities in the light curves of pulsating white dwarfs are due exclusively to the nonlinear response of the convection zone to the sinusoidal temperature perturbation entering at its base. Adopting a different point of view, Brassard et al. (1995) assumed that the nonlinearities in the light curve are due to the nonlinear response of the emergent radiative flux to a perturbation of the temperature. Brassard et al. (1993) and Fontaine and Brassard (1994) have been able to explain the presence of eight nonlinear peaks (harmonic and cross-frequencies of the three eigenmodes) in the light curve of the DAV star G 117—B15A, without the necessity of the existence of a convection zone, a fact that is not crucial in the theory developed by Brassard et al. (1995). This does not mean in any way that convection does not affect the nonlinearities in the light curve of a star, but instead that there must be nonlinear effects due exclusively to the nonlinear response of the emergent radiative flux, irrespective of the presence or not of an outer convective region.

9 The various families of white dwarf pulsators

Below, we review our knowledge of asteroseismology of the different classes of pulsating white dwarfs, and we summarize the most recent results.

9.1 ZZ Ceti stars

Pulsating white dwarfs with H-rich atmospheres, the ZZ Ceti stars or simply DAVs, are the most numerous among the degenerate pulsators. ZZ Ceti stars are found within a very narrow interval of effective temperatures (10,500 K $\lesssim T_{\rm eff} \lesssim 12,500$ K). Their brightness variations, which reach up to 0.30 mag, are interpreted as being caused by spheroidal, nonradial g-modes of low degree ($\ell \leq 2$) and low and intermediate overtones k, with periods between 100 and 1,200 s. Radial modes ($\ell = 0$) and nonradial p-modes, although found to be overstable in a number of theoretical studies of pulsating DA white dwarfs—see, e.g., Vauclair (1971) and Saio et al. (1983)—have been discarded as the cause of variability in such stars, because the periods involved are shorter than 10 s. Observationally, these high-frequency signatures have not been detected thus far (Silvotti et al. 2007). With regard to the mechanism that drives pulsations, the κ - γ mechanism is the traditionally accepted one (Dolez and Vauclair



1981; Dziembowski and Koester 1981; Winget et al. 1982a). Nonetheless, Brickhill (1991) proposed the "convective driving" mechanism as being responsible for the overstability of *g*-modes in DAVs—see also Goldreich and Wu (1999). Although both mechanisms predict roughly the observed blue edge of the instability strip, none of them is able to explain the observed red edge, where pulsations of DA white dwarfs seemingly cease (Kanaan 1996; Kotak et al. 2002b; Mukadam et al. 2006).

9.1.1 Observations of DAVs: the purity of the instability strip

A fundamental observational problem related to DAVs is the quest for purity of the ZZ Ceti instability strip, that is, the question of whether all DAs located within the instability strip are variable, or whether there exist stars in this region that do not exhibit flux variations. This problem is of particular relevance because, if the instability strip is pure, all DA white dwarfs must experience a phase of pulsation instability. This implies that any information about the internal structure of DAVs inferred using asteroseismology is also valid for all DAs in general. The study of the purity of the DAV instability strip is sensitive to two factors: (1) the accuracy and sensitivity of the photometric observations, and (2) the accuracy of the determination of $T_{\rm eff}$ and $\log g$. Regarding the first point, in searching for photometric variations, a given star may be pulsating with amplitudes below the detection limit of the telescopes employed. This can render a pulsating star as nonvariable. Concerning the second point, if a nonpulsating star has its values of $\log g$ and $T_{\rm eff}$ poorly determined, it may appear within the instability strip very close to the genuine variables. Employing high-signal-to-noise spectra, Bergeron et al. (1995, 2004) and Gianninas et al. (2005, 2006) have found a pure instability strip for the brightest DAVs. On the other hand, there are about 20 DA stars located within the instability strip, for which pulsations are not detected (Mukadam et al. 2004). These stars suffer from poor determination of their surface parameters. On the other hand, Castanheira et al. (2007) have found low-amplitude variability for two stars previously reported as nonvariables. At present, there is solid evidence suggesting that the DAV instability strip is pure (Winget and Kepler 2008).

It is worth noting as well that a large number of DAVs are known, a fact that makes them a very attractive subject of study in the eyes of asteroseismology. Indeed, to date (late 2009) there are about 143 DAVs known, of which 83 were discovered in the SDSS since 2004 (Winget and Kepler 2008). This number is adequate to attempt a detailed study of the group properties of ZZ Ceti stars (Mukadam et al. 2006). The first steps in this direction have been done by Clemens (1993). The instability strip is populated by two categories of objects. The first group is composed by hot ZZ Ceti stars (or hDAVs) that are close to the blue edge. These stars are characterized by a very reduced number of periods, low amplitude of pulsations, and light curves which are almost sinusoidal and very stable in time. The second group is composed of cool ZZ Ceti stars (or cDAVs) which are close to the red edge, exhibit many periods, large amplitudes of pulsation, nonsinusoidal light curves which are very unstable on short timescales, and populated by many linear combinations and harmonics of genuine eigenfrequencies. Mukadam et al. 2006 suggest introducing a third class of ZZ Ceti stars, to be called the intermediate DAVs (iDAVs), which would form an evolutionary subclass adjoining the hDAVs and the cDAVs, showing a large range of pulsation



periods. Generally, there is a clear correlation between effective temperature and period: the cooler (hotter) the star, the longer (shorter) the periods (Mukadam et al. 2006). In addition, there is a (weaker) correlation between pulsation period and gravity (Fontaine and Brassard 2008).

9.1.2 DA white dwarf models and asteroseismological studies of DAVs

The first published complete set of DA and DB white dwarf models suitable for asteroseismology was that presented by Tassoul et al. (1990). A large parameter space was explored to carry out such a monumental study, and for a long time (since the early 1980s) this set of models represented the state of the art in the area. The pulsation properties of these models were thoroughly explored in a series of important papers by Brassard et al. (1991, 1992a,b). As important as these models were at that time, they suffer from a number of shortcomings: the core of the models is made of pure C, in opposition to the results of standard evolutionary calculations, which indicate that the cores of typical white dwarfs are made of a mixture of C and O; the C/He and He/H chemical interfaces are modeled on the basis of the assumption of the diffusive equilibrium in the trace element approximation, an approach that involves a quasidiscontinuity in the chemical profiles at the chemical interfaces which, in turn, leads to peaked features in the Brunt-Väisälä frequency, which produces excessive mode-trapping effects (Córsico et al. 2002a,b). These models were employed for asteroseismological inferences for the DAVs G 226-29 (Fontaine et al. 1992) and GD 154 (Pfeiffer et al. 1996).

The models presented by Bradley (1996) constituted a substantial improvement in the field. These models have carbon–oxygen cores in varying proportions, and the C–O/He and He/H chemical interfaces are more realistic. Maybe the most severe shortcoming of these models is the (unrealistic) ramp-like shape of the core carbon–oxygen chemical profiles. These DA models were the basis of the very important asteroseismological studies on the DAVs G 29–38 (Bradley and Kleinman 1997), G 117–B15A, and R 548 (Bradley 1998), GD 165 and L 19–2 (Bradley 2001), and G 185–32 (Bradley 2006).

The next step in improving the modeling of DAVs was provided by Córsico et al. (2002b) and Benvenuto et al. (2002), who employed evolutionary models characterized by He/H chemical interfaces resulting from a time-dependent element diffusion treatment (Althaus and Benvenuto 2000), and the core chemical structure extracted from the evolutionary calculations of Salaris et al. (1997). The employment of very smooth chemical interfaces, as shaped by chemical diffusion, revealed that the use of the trace element approximation is inappropriate in pulsational studies. This grid of models was employed in an asteroseismological study of G 117–B15A (Benvenuto et al. 2002). It is worth noting that the starting configurations for these sequences were obtained through an artificial procedure, and not as a result of evolutionary calculations of the progenitor stars.

Recently, Costa and Kepler (2008) and Castanheira and Kepler (2009) carried out an extensive asteroseismological study of DAVs employing DA white dwarf models similar to those of Bradley (1996), but with a simplified treatment of the core chemical structure. Specifically, they fixed the central abundances to 50% O and 50% C.



The He/H chemical interfaces adopted for these models are a parametrization of chemical profiles resulting from time-dependent element diffusion (Althaus et al. 2003). This study includes the "classical" DAVs and also the recently discovered SDSS DAVs. In total, 83 ZZ Ceti stars were analyzed. A very relevant result of these studies is that the thickness of the H envelopes inferred from asteroseismology is in the range $10^{-4} \gtrsim M_{\rm H}/M_* \gtrsim 10^{-10}$, with a mean value of $M_{\rm H}/M_* = 5 \times 10^{-7}$. This important result suggests that DA white dwarfs with envelopes substantially thinner than predicted by the standard theory of stellar evolution could exist. However, these results do not include the possible effects of realistic carbon-oxygen profiles on the fits. Almost simultaneously to the work of Costa and Kepler (2008); Castanheira and Kepler (2009), Bischoff-Kim et al. (2008a) performed a new asteroseismological study on G 117-B15A and R 548, employing DA white dwarf models similar to those used by Costa and Kepler (2008) and Castanheira and Kepler (2009), but with core chemical profiles similar to those of Salaris et al. (1997). The results of this work are in agreement with previous studies of these ZZ Ceti stars. Recently, the models and asteroseismological approach of Bischoff-Kim et al. (2008a) have been employed to infer the internal structure and seismological distance of the ZZ Ceti star KUV 02464+3239 (Bognár et al. 2009). Finally, Bischoff-Kim (2009) has presented results of an asteroseismological analysis of two DAVs with a rich period spectrum, G38-29 and R 808.

A summary of the asteroseismological inferences on individual ZZ Ceti stars performed so far is presented in Table 7 of Fontaine and Brassard (2008). As is evident from the preceding paragraphs, there is no asteroseismological study of DAVs to date based on fully evolutionary models (generated from the zero age main sequence (ZAMS)) that considers physically sound treatments to model the chemical interfaces at the core *and* the envelope of white dwarfs. This would be an important point for future asteroseismological studies of ZZ Ceti stars. Realistic stellar models are crucial to correctly assess the adiabatic period spectrum and mode-trapping properties of the DAs, a very relevant aspect of white dwarf asteroseismology (Brassard et al. 1991, 1992a,b; Bradley 1996; Córsico et al. 2002a,b).

9.1.3 The paradigmatic ZZ Ceti star G 117-B15A

Now, we briefly revise some outstanding results in the field of DA white dwarf asteroseismology. In particular, we focus here on a very well studied ZZ Ceti star: G 117–B15A. This star is an otherwise typical DA white dwarf, the variability of which was discovered by McGraw and Robinson (1976), since when it has been monitored continuously. The mass and the effective temperature of this star have been the subject of numerous spectroscopic redeterminations. In particular, values of $0.59\,M_\odot$ and $11,620\,K$, respectively, have been derived by Bergeron et al. (1995). Koester and Allard (2000) reported a somewhat lower value for the mass, $M_*=0.53\,M_\odot$, and a higher effective temperature, $T_{\rm eff}=11,900\pm140\,K$. G 117–B15A has oscillation periods of 215.2, 271, and 304.4 s (Kepler et al. 1982). As mentioned, this star was one of the DAVs analyzed by Bradley (1998), who obtained two different structures according the k-identification of the modes exhibited by the star. If the periods at 215, 271, and 304s are associated with k=1, k=2, and k=3, this author obtains an asteroseismological model with $T_{\rm eff}=12,160\,K$, $M_*=0.55\,M_\odot$, $M_{\rm H}/M_*=$



 3×10^{-7} , and $M_{\rm He}/M_* = 10^{-2}$. If, instead, the periods have k = 2, k = 3, and k = 4, the asteroseismological model is characterized by $T_{\rm eff} = 12,530\,\rm K$, $M_* = 0.55\,M_\odot$, $M_{\rm H}/M_* = 1.5 \times 10^{-4}$, and $M_{\rm He}/M_* = 10^{-2}$. Note that there are three orders of magnitude of difference in the mass of the H envelope between the two possible (and equally valid) asteroseismological solutions. This degeneracy of seismological solutions for G 117–B15A has also been found by Benvenuto et al. (2002) on the basis of independent stellar and pulsation modeling. Finally, Bischoff-Kim et al. (2008a) also found two classes of solutions, one characterized by "thin" H envelopes and another associated with "thick" H envelopes, although their "thick" envelope solutions $(M_{\rm H}/M_* = 6 \times 10^{-7})$ are considerably thinner than those of the previous works.

G 117–B15A has a very remarkable property: its 215-s period is extremely stable, a fact that has enabled its rate of period change to be detected, after more than 30 years of observations. In particular, Kepler et al. (2005) have reported a value of $\dot{\Pi}=3.57\pm0.82\times10^{-15}\,\mathrm{s/s}$. This implies a variation of 1 s in $\sim9\times10^6\,\mathrm{years}$, making this star the most stable known optical clock. Theoretical models indicate that this mode is varying its 215-s period by virtue of cooling of the core. The inferred value of $\dot{\Pi}$ is compatible with a core made of carbon and oxygen in (as yet) unknown proportions. It is expected that the value of $\dot{\Pi}$ will be refined in the coming years, so that we will be able to obtain the fractions of carbon and oxygen in the core and thus place constraints on the cross-section of the reaction $^{12}\mathrm{C}(\alpha,\gamma)^{16}\mathrm{O}$. The most recent value for $\dot{\Pi}$ (215 s) reported by Kepler (2009) is somewhat larger: $4.77\pm0.59\times10^{-15}\,\mathrm{s/s}$.

As a further application of the measurement of $\dot{\Pi}$ for G 117–B15A, we briefly describe the attempts to put constraints on the axion mass, a weakly interacting particle whose existence (still not demonstrated) has been postulated to solve the CP symmetry problem in the standard model. Axions are very interesting particles because they are plausible candidates for dark matter. The theory of axions does not provide any clue about the value of the axion mass, although it is known that, the more massive the axion, the stronger their interaction with matter, and in turn, the larger the emissivity. Isern et al. (1992) devised the following ingenious method to infer the mass of the axion. They considered the evolution of white dwarfs with and without axion emissivity, and compared the theoretical values of $\vec{\Pi}$ for increasing masses of the axion with the observed rate of period change of G 117-B15A. Isern et al. (1992) obtained a value of 8.7 meV (assuming $\cos^2 \beta = 1$) on the basis of a semi-analytical treatment. Later, Córsico et al. (2001b) found an axion mass of 4 meV using a detailed asteroseismological model for G 117-B15A. Recently, Bischoff-Kim et al. (2008b) obtained an upper limit of 13.5-26.5 meV using an improved asteroseismological model for the star and a better treatment of the error bars on the calculated $\dot{\Pi}$ values. Since both the value of the measured $\dot{\Pi}$, as well as the modeling of DA white dwarfs, have been changing over the years, it is expected that these estimates for the axion mass could change in the near future (Isern et al. 2010).

9.2 DQVs

Hot DQ white dwarfs characterized by carbon-dominated atmospheres were recently discovered at effective temperatures of between \sim 18,000 K and \sim 24,000 K by



Table 3	Stellar parameters a	and pulsation	properties of the	three known DQV stars

Star	Mag.	T _{eff} (K)	log g (cgs)	M_* (M_{\odot})	П (s)	Magnetic?	References
SDSS J142625.70+575218.4	19.16	19 800	9	~1.2	320-418	Yes	1
SDSS J220029.08-074121.5	17.70	21 240	8	~0.6	255-578	Yes	2
SDSS J234843.30-094245.3	19.00	21 550	8	~0.6	417-1044	No	2

1 Montgomery et al. (2008) and Green et al. (2009), 2 Barlow et al. (2008) and Dufour et al. (2009a)

Dufour et al. (2007). This finding could be indicative of the existence a new evolutionary channel of white dwarf formation (Sect. 5.2). Shortly after the discovery of hot DQs, Montgomery et al. (2008) reported the finding of the first variable hot DQ star, SDSS J142625.70+575218.4 (with log $g \sim 9$ and $T_{\rm eff} \sim 19,800$ K), with a confirmed period $\Pi \approx 418 \,\mathrm{s}$. Shortly later, Barlow et al. (2008) reported the discovery of two additional variable hot DQ stars, SDSS J220029.08-074121.5 (log $g \sim 8$, $T_{\rm eff} \sim 21,240\,{\rm K}$) and SDSS J234843.30-094245.3 (log $g \sim 8$, $T_{\rm eff} \sim 21,550\,{\rm K}$), with periods $\Pi \approx 656 \,\mathrm{s}$ and $\Pi \approx 1052 \,\mathrm{s}$, respectively. The measured periodicities were interpreted as nonradial g-mode pulsations, similar to the well-studied pulsations of the GW Vir, V777 Her, and ZZ Ceti classes of white dwarf variables. The pulsation hypothesis, however, was defied by the possibility that these stars could be AM CVn systems, because of the similarity exhibited in the pulse shape of the light curves (Montgomery et al. 2008). On the other hand, a compelling argument against the interacting binary hypothesis is that it does not explain why all hot DO white dwarfs are grouped within the same range of temperatures, with none at higher or lower effective temperatures (Dufour et al. 2009a). Recently, the pulsating nature of the variable hot DO white dwarfs has been conclusively confirmed, at least for one of them (SDSS J142625.70+575218.4), by Green et al. (2009), who also discovered an additional period $\Pi \sim 319.7 \, \text{s}$ (apart from the already known at 418 s). On the other hand, Dufour et al. (2009b) have carried out additional observations of SDSS J220029.08-074121.5 and SDSS J234843.30-094245.3. They found evidence of two new periods at 254.7 s and 577.6 s for the former star, and also a probable period at 417s for the latter star. These authors also found evidence that SDSS J220029.08-074121.5 could have a magnetic field, as is the case of SDSS J142625.70+575218.4 (Dufour et al. 2008b), but not SDSS J234843.30-094245.3. Table 3 summarizes the properties of the known DQVs. The fifth column gives the spectroscopic mass derived from the evolutionary tracks of Althaus et al. (2009a).

The origin of variability in hot DQ stars was first addressed theoretically by Fontaine et al. (2008), following the hypothesis that the variability could be caused by pulsations. They found that g-modes can be excited in the range of temperature where real DQs are found (below $\sim 21,500\,\mathrm{K}$), but only if the models are characterized by substantial amounts of He ($X_{\mathrm{He}} \gtrsim 0.25$) in their carbon-rich envelopes. Dufour et al. (2008a) estimated the T_{eff} , log g, and C/He ratio of the nine known hot DQ stars and constructed a dedicated stellar model for each object using the same modeling as in Fontaine et al. (2008). Using a nonadiabatic approach, Dufour et al. (2008a) predicted that only SDSS J1426+5752 should exhibit pulsations, and failed to predict variability in SDSS J220029.08-074121.5 and SDSS J234843.30-094245.3. However,



it appears that the pulsation models of Fontaine et al. (2008) and Dufour et al. (2008a) are not entirely consistent with their proposed evolutionary picture for the formation of hot DQs. Indeed, the background models they assumed for their stability calculations are characterized by a He content several orders of magnitude higher than the content of He required for their evolutionary scenario to work (Dufour et al. 2008a). In fact, the bottom of the He-dominated envelope in their stellar models is located at a fractional mass depth of $\log q_{\rm env} \equiv \log(1-M_r/M_*) = -3$ (Fontaine et al. 2008).

Recently, Córsico et al. (2009d) presented a new pulsation stability analysis of carbon-rich hot DQ white dwarf stars with the aim of testing the convective-mixing picture for the origin of hot DQs (Dufour et al. 2007; Althaus et al. 2009b). This was done by studying their pulsational properties. Córsico et al. (2009d) employed the full evolutionary models of hot DQ white dwarfs developed by Althaus et al. (2009b), which consistently cover the entire evolution from the born-again stage to the DQ white dwarf stage. According to this study, overstable g-modes in hot DQ white dwarf models are primarily driven by the κ -mechanism caused by the strong destabilizing effect of the opacity bump due to the partial ionization of C, the role of the partial ionization of HeII being much less relevant. Also, the theoretical blue edge of DQVs is hotter for less massive models than for more massive ones (Fig. 23), which is at odds with the results of Fontaine et al. (2008) and Montgomery et al. (2008). In addition, the blue edge for DQV stars is hotter for smaller amounts of He in the envelopes. In summary, the calculations of Córsico et al. (2009d) support the diffusive/convective-mixing picture for the formation of hot DQs, and in particular, demonstrate that the diffusive/convective-mixing scenario is not only able to explain the origin of hot DQ white dwarfs but also accounts for the variability of these stars. We stress that the conclusions reached in Córsico et al. (2009d), and also the results of Fontaine et al. (2008) and Dufour et al. (2008a), especially those concerning the location of the blue edge of the DQV instability strip, could be altered substantially if a fully consistent treatment of the interaction between convection and pulsation were included in the stability analysis.

9.3 V777 Her stars

V777 Her (or DBV) stars are g-mode variable white dwarfs with He-rich atmospheres (DB) and intermediate effective temperatures ($T_{\rm eff} \sim 25,000\,\rm K$) that pulsate with periods between 100 and 1,100 s. The pulsating nature of DBVs was predicted almost three decades ago on theoretical grounds by Winget et al. (1982a) and confirmed observationally shortly thereafter by Winget et al. (1982b). Since then, considerable effort has been devoted to study these stars. In particular, the multiperiodic star GD 358, the most extensively studied member of the DBV class, has been the subject of numerous investigations devoted to disentangling its internal structure and evolution, initially by means of "hands on" asteroseismological procedures (Bradley and Winget 1994b) and later employing objective fitting techniques—see, e.g., Metcalfe et al. (2000, 2001, 2002). In particular, Metcalfe et al. (2001) applied genetic-algorithm-based procedures



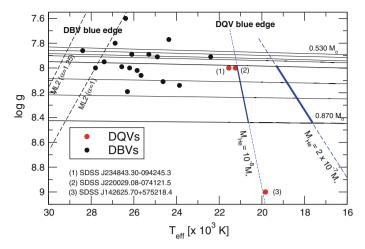


Fig. 23 $\log g - T_{\rm eff}$ diagram showing the location of the three known variable hot DQs (the DQVs) with red circles, and the known 17 DBVs (black circles). Evolutionary tracks corresponding to DB white dwarf models with stellar masses of 0.530, 0.542, 0.556, 0.565, 0.589, 0.664, 0.742, and 0.87 M_{\odot} (from top to bottom) are shown using solid curves. The blue edge of the theoretical DBV instability strip (taken from Córsico et al. 2009a), is displayed with black dashed lines. The blue edge of the DQV instability domain is drawn with thick blue solid segments for two values of $M_{\rm He}$. For illustrative purposes, these lines are extended to high and low gravities (blue dashed lines)

to place constraints on the 12 C(α , γ) 16 O reaction rate based on inferences for the abundance of central oxygen in GD 358.

9.3.1 Observations of DBVs and the presence of H

There are currently 20 known DBVs, 9 of which were discovered by Nitta et al. (2009) in the SDSS and 2 of which were reported by Kilkenny et al. (2009). Table 4 lists the main properties of all known DBVs. Although the number of DBVs has been considerably enlarged, it is still not sufficient to assess the group characteristics.

The issue of the purity of the instability strip also matters for DBVs, as in the case of DAVs. However, in addition to the sensitivity of the photometric observations and the accuracy of the determination of $T_{\rm eff}$ and $\log g$, for the DBVs the picture is further complicated by the possible presence of small quantities of H in the He-rich atmospheres of DBs. The presence of H is attributed mainly to accretion from the interstellar medium. It is expected that a modest accretion rate of about $10^{-19}-10^{-21}~M_{\odot}/{\rm year}$ could be enough to explain the presence of H in the DBs. The effective temperatures of DB stars derived from model atmospheres that contain H are considerably lower than those obtained in the case in which H is neglected (Beauchamp et al. 1999; Castanheira et al. 2006; Voss et al. 2007). Thus, the presence of (unknown) quantities of H in the He-rich atmospheres of DB stars has a strong impact on the determination of the effective temperature and gravity. Concerning the purity of the DBV instability strip, before arriving at a final conclusion, it is crucial to address first the three above-mentioned factors.



 Table 4
 Stellar parameters and pulsation properties of all known V777 Her (or DBV) stars

Star	Mag.	T _{eff} (K)	log g (cgs)	П (s)	References
KUV 0513+2605	16.70(V)	26,300	8.19	350-900	1
CBS 114	17.2(<i>B</i>)	26,200	8.00	230-670	1
PG 1115+158	16.1(<i>B</i>)	25,300	7.89	831-1072	1
PG 1351+489	16.4(<i>B</i>)	26,100	7.89	333-490	1
PG 1456+103	15.9(B)	22,400	7.91	423-854	1
GD 358	13.65(V)	24,900	7.91	423-810	1
PG 1654+160	16.2(<i>B</i>)	27,800	8.00	149-851	1
PG 2246+120	16.73(V)	27,200	7.89	256-329	1
EC 20058-5234	15.0(<i>B</i>)	28,400	7.86	195-540	1
SDSS J034153.03-054905.8	18.25(g)	25,087	8.02	942	2
SDSS J085202.44+213036.5	18.50(g)	25,846	8.02	951	2
SDSS J094749.40+015501.8	19.95(g)	23,453	8.13	255	2
SDSS J104318.45+415412.5	18.95(g)	26,291	7.77	420	2
SDSS J122314.25+435009.1	18.98(g)	23,442	7.84	544-687	2
SDSS J125759.03-021313.3	19.16(g)	25,820	7.57	532-729	2
SDSS J130516.51+405640.8	17.46(g)	24,080	8.14	658-912	2
SDSS J130742.43+622956.8	18.83(g)	23,841	8.14	890	2
SDSS J140814.63+003838.9	19.19(g)	26,073	7.98	258-335	2
EC 04207-4748	15.3(V)	27,300	7.8	223-448	3
EC 05221	16.6(V)	_	-	704–976	3

I Beauchamp et al. (1999) and Fontaine and Brassard (2008), 2 Nitta et al. (2009), 3 Kilkenny et al. (2009)

9.3.2 The theoretical blue edge

The pulsations in DBV stars are thought to be triggered by the $\kappa-\gamma$ mechanism acting on the partial ionization of He at the base of the outer convection zone. The observed instability strip of the DBV stars is located between $T_{\rm eff} \approx 28,400\,{\rm K}$ and $T_{\rm eff} \approx$ 22,500 K (Winget and Kepler 2008). All published stability analysis of DB models see, for instance, Bradley and Winget (1994a) and Beauchamp et al. (1999)—clearly indicates a strong dependence of the location of the theoretical blue (hot) edge of the DBV instability strip on the convective efficiency adopted in the envelope of the stellar models. At present, there is no general consensus between different authors regarding the correct convective efficiency in DB models in order to fit the observed blue edge. Córsico et al. (2009a) recently explored the impact of different convective efficiencies and also the presence of small amounts of H in the atmospheres of DB stars on the precise location of the theoretical blue edge of the DBV instability strip. They employed a new set of fully evolutionary DB white dwarf models that descend from the post-bornagain PG 1159 models (Miller Bertolami and Althaus 2006) recently presented in Althaus et al. (2009a). Details of these DB models are available in that paper. Córsico et al. (2009a) employed the following prescriptions of the mixing length theory (MLT), in



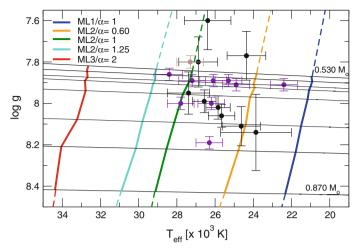


Fig. 24 The *blue* edge of the DBV instability strip for different prescriptions of the MLT. The location of most known DBV stars is included—*black dots*: Beauchamp et al. (1999), *violet dots*: Nitta et al. (2009), *brown dot*: Kilkenny et al. (2009). Only the ML2/ α = 1.25 prescription proposed by Beauchamp et al. (1999) is able to account for the location of all known DBVs

order of increasing efficiency: $ML1/\alpha = 1$, $ML2/\alpha = 0.60$, $ML2/\alpha = 1$, $ML2/\alpha = 1.25$, and $ML3/\alpha = 2$, α being the characteristic mixing length (Tassoul et al. 1990). The resulting theoretical blue edges of the DBV instability strip are shown in Fig. 24, where the case of atmospheres devoid of H is considered. Figure 24 also shows the complete set of DB evolutionary sequences (solid lines) on the $T_{\rm eff}$ -log g diagram, along with the location of the known DBV stars. Note that there is a clear dependence of the blue edge on the stellar mass. It is apparent that only the $ML2/\alpha = 1.25$ prescription is able to account for the location of all known DBVs. We warn that the nonadiabatic computations of Córsico et al. (2009a) assume the "frozen convection" approximation. Thus, the results for the DBV theoretical blue edge could somewhat change if the perturbation to the convective flux were taken into account in the stability analysis.

The shift of the effective temperature of DBVs towards lower values when some impurities of H are considered in the model atmospheres has a counterpart in the location of the theoretical blue edge of the V777 Her instability strip. Córsico et al. (2009a) performed fully nonadiabatic pulsation computations in DB models characterized by some presence of H in the almost He-pure envelopes. They restricted the analysis to the cases in which $M_* = 0.530~M_{\odot}$ and $M_* = 0.741~M_{\odot}$. For these two values of the stellar mass, they explored the cases in which $X_{\rm H} = 0.0001$, 0.001, and 0.01, corresponding to $\log(n_{\rm H}/n_{\rm He}) = \log(4X_{\rm H}/X_{\rm He}) = -3.4$, -2.4, and -1.44, respectively. The results are depicted in Fig. 25. When $X_{\rm H} = 0.0001$, there is no appreciable effect on the location of the blue edge of instability. However, if $X_{\rm H} = 0.001$, the blue edge is shifted to lower effective temperatures by $\sim 800~{\rm K}$ (for ML3/ $\alpha = 2$) and $\sim 300~{\rm K}$ (for ML1/ $\alpha = 1$). Finally, for $X_{\rm H} = 0.01$, the shift is $\sim 3000~{\rm K}$ (for ML3/ $\alpha = 2$) and $\sim 1200~{\rm K}$ (for ML1/ $\alpha = 1$).



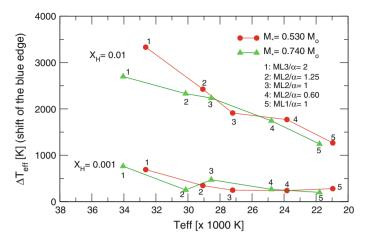


Fig. 25 The shift (in $T_{\rm eff}$) of the blue edge as a result of the presence of H in the He-rich atmospheres of DBVs. A fractional abundance of H of 0.01 (0.001) is able to shift the blue edge towards lower $T_{\rm eff}$ by about 3,000 K (800 K) for the case of ML3. The shifts are substantially smaller (but nonnegligible) for less efficient convection

9.4 GW Vir stars

Pulsating PG 1159 stars, or GW Vir variable stars (after the prototype of the spectral class and the variable type, PG 1159-035 or GW Vir), are very hot H-deficient post-AGB stars with surface layers rich in He (\sim 30–85%), carbon (\sim 15–60%), and oxygen (~2–20%) (Werner and Herwig 2006) that exhibit multiperiodic, low-degree $(\ell \le 2)$, high-radial-order $(k \ge 18)$ g-mode luminosity variations with periods in the range from about 300 to 3,000 s. As mentioned earlier, some GW Vir stars are still embedded in a planetary nebula and are then commonly called PNNVs, GW Vir stars without nebulae are usually called DOV stars. PNNV stars are characterized by much higher luminosity than DOV stars. GW Vir stars are particularly important to infer fundamental properties about pre-white-dwarfs in general, such as the stellar mass and the surface compositional stratification (Kawaler and Bradley 1994; Córsico and Althaus 2006). In addition, pulsating PG 1159 stars have been shown by Córsico and Althaus (2005) to be valuable tools to constrain the occurrence of extra mixing episodes in their progenitor stars. PG 1159 stars are believed to be the evolutionary connection between post-AGB stars and most H-deficient white dwarfs. For details about the origin and evolution of PG 1159 stars, see Sect. 5.

9.4.1 Observations

There exist numerous studies in the literature focused on observational aspects of PG 1159 stars. In particular, we draw the attention of the reader to the excellent review article by Werner and Herwig (2006), which summarizes numerous spectroscopic studies and also theoretical aspects about the formation of these stars. Table 5 shows the main properties of GW Vir stars. There are 16 members of the class known to date, of which



Table 5	Stellar parameters	and pulsation p	properties of all	known pulsatin	g PG 1159 sta	rs and pulsating
[WC] sta	ars					

Star	T _{eff} (kK)	log g ^a (cgs)	<i>M</i> _* ^b (<i>M</i> _⊙)	Class	PN?	П (s)	ΔΠ (s)
Longmore 4	120	5.5	0.63	PG 1159	Yes	831 - 2325 ^c	_
Abell 43	110	5.7	0.53	PG 1159, H	Yes	$2380 - 6075^{d}$	_
NGC 7094	110	5.7	0.53	PG 1159, H	Yes	$2000 - 5000^{\mathrm{e}}$	-
NGC 246	150	5.7	0.75	PG 1159	Yes	$1460 - 4348^{\mathrm{f}}$	-
NGC 5189	135	6.0	_	[WCE]	Yes	690 ^f	_
Sk 3	140	6.0	_	[WCE]	Yes	$929 - 2183^g$	-
NGC 2867	141	6.0	_	[WCE]	Yes	769 ^f	_
NGC 6905	141	6.0	_	[WCE]	Yes	$710 - 912^{\mathrm{f}}$	_
NGC 1501	134	6.0	_	[WCE]	Yes	$1154 - 5235^{\mathrm{h}}$	$22.3\pm0.3^{\text{h}}$
HE 1429-1209	160	6.0	0.66	PG 1159	No	919 ⁱ	_
RX J2117.1+3412	170	6.0	0.72	PG 1159	Yes	$694 - 1530^{j}$	$21.48 \pm 0.04^{\text{j}}$
HS 2324+3944	130	6.2	0.53	PG 1159, H	No	$2005 - 2569^{k}$	_
NGC 2371-2	135	6.3	_	[WC]-PG 1159	Yes	$923 - 1825^{\mathrm{f}}$	_
K 1-16	140	6.4	0.54	PG 1159	Yes	$1500 - 1700^{l}$	_
Jn 1	150	6.5	0.55	PG 1159	Yes	454 ^m	_
VV 47	130	7.0	0.53	PG 1159	Yes	$261 - 4310^{\mathrm{m}}$	24.21 ^r
NGC 6852	_	_	-	PG 1159	Yes	$1096 - 5128^{\mathrm{m}}$	_
PG 1159-035	140	7.0	0.54	PG 1159	No	$339 - 982^n$	$21.5\pm0.1^{\text{n}}$
PG 2131+066	95	7.5	0.55	PG 1159	No	$339 - 598^{\circ}$	$21.6\pm0.4^{\text{s}}$
PG 1707+427	85	7.5	0.53	PG 1159	No	$335 - 909^p$	$23.0 \pm 0.3^{\text{p}}$
PG 0122+200	80	7.5	0.53	PG 1159	No	$336 - 612^{q}$	$22.9 \pm 0.0^{\mathrm{q}}$

^a Werner and Herwig (2006), ^b Miller Bertolami and Althaus (2006), ^c Bond and Meakes (1990), ^d Vauclair et al. (2005), ^e Solheim et al. (2007), ^f Ciardullo and Bond (1996), ^g Bond and Ciardullo (1993), ^h Bond et al. (1996), ⁱ Nagel and Werner (2004), ^j Vauclair et al. (2002), ^k Silvotti et al. (1999), ^l Grauer et al. (1987), ^m González Pérez et al. (2006), ⁿ Costa et al. (2008), ^o Kawaler et al. (1995), ^p Kawaler et al. (2004), ^q Fu et al. (2007), ^r Córsico et al. (2009c), ^s Reed et al. (2000)

10 are PPNVs and 6 are DOVs. The table also includes stars that share the pulsation properties of GW Vir stars but do not formally belong to the PG 1159 spectroscopic class; they are five Wolf–Rayet Central Stars of Planetary Nebula ([WCE]) type. Note that NGC 2371–2 is a transition object. We have included PG 1159 stars and [WCE] stars in the same table because the physics of mode excitation in both spectroscopic classes is the same. At least five GW Vir stars (RX J2117.1+3412, PG 1159–035, PG 1707+427, PG 2131+066, and PG 0122+200) have been intensively observed by the WET global instrument and so are particularly interesting for asteroseismology (Sect. 9.4.4).

9.4.2 Evolutionary models for PG 1159 stars

A large variety of H-deficient models have been employed in the past for pulsation studies of PG 1159 stars. We can roughly classify these pulsation models into three



main categories: static envelope models (Starrfield et al. 1983, 1984, 1985; Bradley and Dziembowski 1996; Cox 2003; Quirion et al. 2004, 2007), simplified evolutionary models (Kawaler et al. 1986b; Kawaler 1988; Stanghellini et al. 1991; Kawaler and Bradley 1994; Saio 1996; Gautschy 1997), and full evolutionary models (Gautschy et al. 2005; Córsico et al. 2006). Here, we restrict ourselves to briefly describing the set of models employed in the study of Córsico et al. (2006) (see Sect. 5 for details). These models were generated by Althaus et al. (2005a) and Miller Bertolami and Althaus (2006) by taking into account the complete evolutionary history of the progenitor stars. This is the only set of full evolutionary sequences that covers a wide range of stellar masses, rendering such models very suitable for asteroseismology. Althaus et al. (2005a) and Miller Bertolami and Althaus (2006) computed the complete evolution of model sequences with a stellar mass in the ZAMS between 1 and 3.75 M_{\odot} . All the sequences were computed by employing the LPCODE evolutionary code—see Althaus et al. (2005a) for details—and were followed from the ZAMS through the thermally pulsing and mass-loss phases on the AGB. After experiencing several thermal pulses, the progenitors departed from the AGB and evolved towards high effective temperatures. Mass loss during the departure from the AGB was arbitrarily fixed to obtain a final He shell flash during the early white dwarf cooling phase. After the born-again episode, the H-deficient, quiescent He-burning remnants evolved at constant luminosity to the domain of PG 1159 stars with surface chemical composition rich in He, carbon, and oxygen. The masses of the remnants span the range $0.530 - 0.741 M_{\odot}$. A very important result of the work of Miller Bertolami and Althaus (2006) is a new determination of the spectroscopic mass of PG 1159 stars. The mean mass obtained by these authors is $0.573 M_{\odot}$, i.e., $0.044 M_{\odot}$ lower than the previously accepted value.

9.4.3 Excitation of pulsations

A longstanding problem associated with GW Vir stars is related to the excitation mechanism, although at present, this problem appears to be solved. The early work by Starrfield et al. (1983) was successful in finding the correct destabilizing agent, namely the κ -mechanism associated with the partial ionization of the K-shell electrons of carbon and/or oxygen in the envelope of models. However, their models required a driving region very poor in He in order to be capable of exciting pulsations; even very low amounts of He could weaken or completely extinguish the destabilizing effect of carbon and oxygen (the so-called He poisoning effect). The latter requirement led to the conjecture that a composition gradient would exist to make the He-devoid driving regions compatible with the He-rich photospheric composition. Even modern detailed calculations still point out the necessity of a compositional gradient in the envelopes of models (Bradley and Dziembowski 1996; Cox 2003). The presence of a chemical composition gradient is difficult to explain in view of the fact that PG 1159 stars are still experiencing mass loss—for instance for PG 1159-035 the mass-loss rate is $\dot{M} \sim 10^{-8.1} \, M_{\odot} \, \text{year}^{-1}$ (Koesterke et al. 1998)—a fact that prevents the action of gravitational settling of carbon and oxygen, and instead, tends to homogenize the envelope of hot white dwarfs (Unglaub and Bues 2000).

Clearly at odds with the hypothesis of a composition gradient in the PG 1159 envelopes, calculations by Saio (1996); Gautschy (1997), and Quirion et al. (2004,



2007)—based on modern opacity OPAL data—demonstrated that *g*-mode pulsations in the correct ranges of effective temperatures and periods could be easily excited in PG 1159 models with uniform envelope composition. In particular, Quirion et al. (2004) found that the presence of nonvariable PG 1159 stars among GW Vir stars could be readily explained by the presence of an excessively large abundance of He. Hence, in contrast to the case of DAVs and DBVs, the GW Vir instability strip appears to be intrinsically impure.

As important as they are, the vast majority of the studies of pulsation driving in PG 1159 stars performed in the past relied on simplified stellar models. Indeed, the earliest works employed static envelope models and old opacity data. Even more modern works, although based on updated opacity data (OPAL), still use a series of static envelope models that do not represent a real evolutionary sequence, or evolutionary calculations based on simplified descriptions of the evolution of their progenitors. The only exception is the very important work of Gautschy et al. (2005), which employed equilibrium PG 1159 models that evolved through the AGB and born-again stages, beginning from a 2.7 M_{\odot} zero-age main-sequence model star. Gautschy et al. (2005) analyzed four model sequences, with 0.530, 0.55, 0.589, and 0.64 M_{\odot} . The 0.589 M_{\odot} sequence was derived directly from the evolutionary computations of Althaus et al. (2005a), whereas the other sequences were created from the 0.589 M_{\odot} one by artificially changing the stellar mass shortly after the end of the born-again episode.

The work of Córsico et al. (2006) constitutes one of the most complete and detailed studies on pulsation stability of PG 1159 stars performed so far. Specifically, Córsico et al. (2006) carried out detailed nonadiabatic pulsation computations on full PG 1159 evolutionary models with stellar masses in the range 0.530–0.741 M_{\odot} resulting from the complete evolutionary calculations of Althaus et al. (2005a) and Miller Bertolami and Althaus (2006). Numerous detailed investigations about pulsating PG 1159 stars have been performed on the basis of artificial stellar models. In spite of the fact that significant pulsation damping and driving occur in PG 1159 envelope stars, the employment of such simplified stellar configurations appears not to be well justified in the case of these stars. This is in contrast to the situation of their more evolved counterparts, white dwarf stars, whose thermomechanical structure has relaxed to the correct one by the time the domains of pulsational instability are reached. One of the main goals of the work of Córsico et al. (2006) is to assess to what degree the conclusions arrived at in previous studies on PG 1159 stars change when realistic stellar configurations are adopted. The study of Córsico et al. (2006) confirms many results already known from previous studies, namely: (1) g-modes in PG 1159 models are excited by the κ -mechanism due to partial ionization of carbon and oxygen, and no abundance gradients between the driving region and the stellar surface are necessary to drive g-mode pulsations at the correct effective temperature and period ranges; (2) there exists a well-defined instability domain with a blue edge which is strongly dependent on the stellar mass (Figs. 26, 28); (3) different surface He abundances lead to sizeable differences in the precise location of the theoretical blue edge of the instability domain; (4) the instability domain splits into two separate regions, one of them at high luminosities characterized by long periods and the other at low luminosities, corresponding to shorter periods (Fig. 26); (5) all pulsating PG 1159



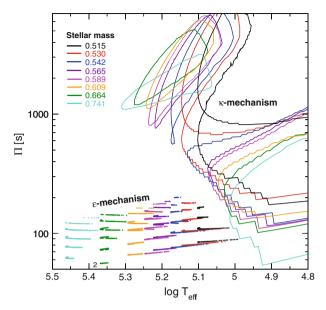


Fig. 26 The dipole ($\ell=1$) instability domains for overstable κ -destabilized g-modes, bounded with *lines of different colors* for the various stellar masses, according to Córsico et al. (2006). Short-period dipole unstable ε -destabilized g-modes (Sect. 9.4.6) are depicted with *dot* (plus) *symbols* for stages before (after) the evolutionary knee

stars lie in the predicted instability domain in the $\log(T_{\rm eff})$ – $\log g$ plane (Fig. 28); (6) there is very good agreement between the full period spectrum observed in GW Vir stars and the theoretical ranges of unstable periods; and (7) the pulsation periods of excited modes decrease with decreasing luminosity (increasing surface gravity), in line with the observational trend (Fig. 26). As for the new results, Córsico et al. (2006) found that there exists a red edge of the instability domain at the highluminosity (low-gravity) regime. This red edge is mass dependent. The border of the instability domains in the $\log T_{\rm eff}$ – $\log \Pi$ plane at the high-luminosity, long-period regime is well delineated (Fig. 26). Finally, Córsico et al. (2006) found that some nonvariables occupying the instability strip have standard He abundances and their presence among pulsators cannot be explained through the argument of Quirion et al. 2004.

A more recent stability study on GW Vir stars is that of Quirion et al. (2007), who carried out an impressive nonadiabatic survey of pulsating PG 1159 stars and confirmed their previous result that the extent of the instability domain in the $\log g$ - $T_{\rm eff}$ diagram is a strong function of the C and O content in the envelopes of these stars. Because the chemical composition of the envelope of PG 1159 stars varies from star to star, the blue edge of the GW Vir instability strip must necessarily be the superposition of several blue edges, i.e., a fuzzy edge. In the study of Quirion et al. (2007), the effects of varying the total mass, of adding H, and of changing the metallicity were investigated, and the expected ranges of excited periods under various conditions were provided.



9.4.4 Asteroseismological inferences on GW Vir stars

In recent years, considerable observational effort has been invested in studying pulsating PG 1159 stars. Particularly noteworthy are the works of Vauclair et al. (2002) on RX J2117.1+3412, Fu et al. (2007) on PG 0122+200, and Costa et al. (2008) and Costa and Kepler (2008) on PG 1159–035. These stars have been monitored through long-term observations carried out by the WET. On the theoretical front, recent important progress in the numerical modeling of PG 1159 stars (Althaus et al. 2005a; Miller Bertolami and Althaus 2006) has paved the way for unprecedented asteroseismological inferences for the mentioned stars (Córsico et al. 2007a,b, 2008, 2009b). In these studies, three different methods have been employed to infer the stellar mass of GW Vir stars (Sects. 8.1 and 8.5). With the first method, the stellar mass is obtained by comparing the observed period spacing with the asymptotic period spacing of the models. The second method consists in a comparison of the observed period spacing with the average of the computed period spacings. Finally, with the third method, models that best reproduce the individual observed periods of each star are sought, and if possible, a unique asteroseismological model is found. The period-to-period fits (the third method) performed in these studies are of unprecedented quality, and no artificial tuning of the values of structural parameters such as the thickness of the outer envelope, surface chemical abundances, or the shape of the core chemical profile is used. Instead, they are kept fixed at the values predicted by the evolutionary calculations. Also, for the first time, in this series of studies the same evolutionary tracks are used for both the asteroseismological and the spectroscopic derivations of the stellar mass. This remarkable refinement (as compared with previous works) leads to better agreement between asteroseismological and spectroscopic masses of GW Vir stars.

Table 6 summarizes the asteroseismological masses obtained for each star, along with the associated values of the spectroscopic mass. A graphical representation of these results is presented in Fig. 27. The internal (formal) errors (not plotted) of the asteroseismological mass determinations are $\leq 0.01\,M_\odot$. Note that there is good agreement between the asteroseismological and spectroscopic masses, except for the case of RX J2117.1+3412, where the spectroscopic mass is too large ($\sim 0.72\,M_\odot$) to be compatible with all three asteroseismological mass determinations ($\sim 0.56-0.57\,M_\odot$). This discrepancy could be due to large errors in the spectroscopic $T_{\rm eff}$ and/or g values. We also note that the asymptotic period spacing overestimates the stellar mass of the studied PG 1159 stars, as expected on the grounds that these stars (except RX J2117.1+3412) are not in the asymptotic limit of g-mode pulsations, and therefore that the asymptotic theory is not completely valid in such cases.

The main conclusion of the series of studies by Córsico et al. (2007b, 2008, 2009b) is that, for most well-observed pulsating PG 1159 stars (PG 0122+200, PG 1159-035, PG 2131+066, and PG 1707+427), it is possible to find a stellar model (the asteroseismological model) with M_* near the spectroscopic determinations to high internal accuracy. The next step is an assessment of the question of whether the asteroseismological models can provide more accurate masses for these objects. At first glance, the scatter in the masses derived from the different asteroseismological methods (Table 6) suggests that this will not be the case. In fact, when all asteroseismological methods are considered, the uncertainty in the seismological determination of the mass



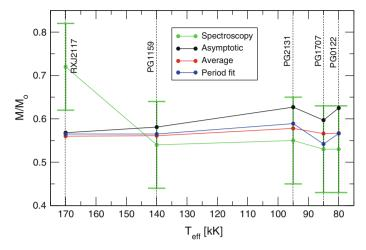


Fig. 27 Comparison between the stellar mass of GW Vir stars inferred from different approaches

Table 6 Stellar masses for all of the intensively studied pulsating PG 1159 stars, including also one pulsating [WCE] star. All masses are in solar units

Star	$\Delta \Pi_{\ell}^{\mathrm{a}}$	$\overline{\Delta \Pi_\ell}$	Approximate formula	Period fit	Pulsations (other works)	Spectroscopy
NGC 1501	0.571 ^a	0.576 ^a	0.530 ^a	_	$0.55^{\mathrm{j}} \left(\Delta \Pi_{\ell}^{\mathrm{a}}\right)$	0.56
RX J2117.1+3412	0.568^{b}	0.560^{b}	0.525 ^a	0.565 ^b	$0.56^{ m h}~(\Delta\Pi_\ell^a)$	0.72
PG 1159-035	0.577-0.585 ^d	0.561 ^d	0.570 ^a	0.565 ^d	$0.59^{\mathrm{i}} \ (\Delta \Pi_\ell^{\mathrm{a}})$	0.54
PG 2131+066	0.627 ^a	0.578^{a}	0.609^{a}	0.589 ^a	0.61 ^e (period fit)	0.55
PG 1707+427	0.597 ^a	0.566 ^a	0.587^{a}	0.542 ^a	$0.57^{\rm g}(\Delta\Pi_\ell^{\rm a})$	0.53
PG 0122+200	0.625 ^c	0.567 ^c	0.593 ^a	0.556 ^c	$0.69^{\rm f}\;(\Delta \Pi_\ell^{\rm a})$	0.53

^a Córsico et al. (2009b), ^b Córsico et al. (2007a), ^c Córsico et al. (2007b), ^d Córsico et al. (2008), ^e Reed et al. (2000), ^f Fu et al. (2007), ^g Kawaler et al. (2004), ^h Vauclair et al. (2002), ⁱ Costa et al. (2008), ^j Bond et al. (1996)

amounts to $\sim 0.05~M_{\odot}$, comparable to the spectroscopic one of $\sim 0.05-0.1~M_{\odot}$ (Werner et al. 2008a,b). However, it is worth noting that, when results based on the asymptotic period spacing—an approach that is not entirely correct for the high-gravity regime of PG 1159 stars, see Althaus et al. (2008b)—are not taken into account, the scatter in the derived masses is only $\sim 0.02~M_{\odot}$. It can be concluded that asteroseismology of PG 1159 stars is a precise and powerful technique which can determine the masses of GW Vir stars even more accurately than spectroscopy.

9.4.5 The rate of period change of PG 1159-035

Recently, Costa and Kepler (2008) measured the rate of period change for a large number of modes present in the star PG 1159–035. This study demonstrated that



some \dot{H} values are positive (periods increase with time), while other \dot{H} values are negative (periods decrease with time). This is at odds with the asteroseismological model for PG 1159–035 derived by Córsico et al. (2008). Also, the rates of period change measured by Costa and Kepler (2008) are 10 times larger than those predicted by the asteroseismological model. We stress that the PG 1159 evolutionary models employed in the series of asteroseismological studies of Córsico et al. (2007a,b, 2008, 2009b) are characterized by thick He-rich outer envelopes, as they are predicted by the standard theory for the formation of PG 1159 stars. However, Althaus et al. (2008b) have demonstrated that thinner He-rich envelopes (2–3 times thinner) solve the severe discrepancy between the measured rates of period change in PG 1159–035 and the theoretical values. In view of this important result, and to place it on a solid basis, it would be useful to recompute the asteroseismological models for all the pulsating PG 1159 stars (and, in particular, for PG 1159–035) analyzed in Córsico et al. (2007a,b, 2008, 2009b) with noncanonical models characterized by thinner He-rich envelopes.

9.4.6 Short period g-modes driven by the ε -mechanism?

A recent stability study on PG 1159 star models carried out by Córsico et al. (2009c) revealed the presence of unstable short-period g-modes destabilized by the He-burning shell through the ε -mechanism. This work, which covers a broad range of stellar masses and effective temperatures, confirms and extends the pioneering studies of Kawaler et al. (1986b), Saio (1996), and Gautschy (1997) on this topic. The main results of this study can be summarized as follows: There exists a separate, well-defined theoretical PG 1159 instability strip in the $\log T_{\rm eff}$ – $\log g$ diagram characterized by short-period g-modes excited by the ε -mechanism due to the presence of active He-burning shells. Notably, this instability strip partially overlaps with the already known GW Vir instability strip due to the κ -mechanism acting on the partial ionization of carbon and/or oxygen in the envelope of the PG 1159 stars, as can be seen in Fig. 28. At variance with the classical κ -mechanism, responsible for the intermediate/long-period GW Vir pulsations, the ε -mechanism should be efficient even in PG 1159 stars with low carbon and oxygen content in their envelopes. The ε -driven g-modes probably have enough time to reach observable amplitudes before the star leaves the instability strip. VV 47 is the only PG 1159 star for which observational evidence of the presence of short-period g-modes exists (González Pérez et al. 2006). The stability analysis of Córsico et al. (2009c) provides very strong support to the idea that the physical origin of the short periodicities of VV 47 could be the ε -mechanism powered by the active He-burning shell, whereas the long-period branch of the period spectrum of this star should be due to the κ -mechanism acting on the region of partial ionization of carbon and oxygen. If true, this could indicate that VV 47 should have a thick He-rich envelope able to support stable He-shell burning. However, the real existence of the short periods of VV 47 must be confirmed by follow-up observations. If this were done, this star could be the first known pulsating PG 1159 star undergoing nonradial g-modes destabilized by the ε -mechanism. Moreover, VV 47 could be the first known pulsating star in which both the κ -mechanism and the ε -mechanism of mode driving are operating simultaneously.



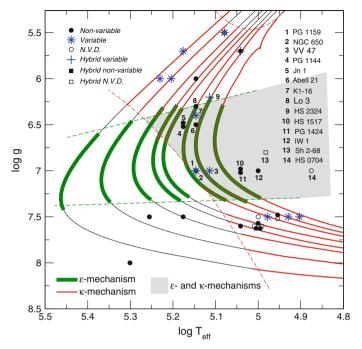


Fig. 28 The PG 1159 evolutionary tracks (thin solid lines) of Althaus et al. (2005a); Miller Bertolami and Althaus (2006) and Córsico et al. (2006), with stellar masses of (from right to left): $M_* = 0.515, 0.530, 0.542, 0.565, 0.589, 0.609, 0.664, 0.742 M_{\odot}$. The location of models having $\ell = 1$ (dipole) κ-destabilized modes according to Córsico et al. (2006) is displayed with solid red curves along the tracks, and models harboring short-period ε-destabilized modes according to Córsico et al. (2009c) are shown with thick solid curves. The superposition of both types of curves corresponds to stellar models with both ε- and κ-destabilized modes (shaded area). The location and designation of relevant PG 1159 stars are also shown

10 Conclusions

There are several reasons that make white dwarfs reliable cosmic clocks and laboratories to study different kinds of problems. Indeed, they constitute the final evolutionary stage for the vast majority of stars. They are a homogeneous class of stars with a narrow mass distribution and well-known structure with slow rotation rates and low magnetic fields. Most importantly, their evolution, as we have shown, is relatively simple and can be described in terms of a cooling problem. Additionally, their pulsational properties can be well described, and the excellent observational data gathered over the years provide strong constraints to the theory, allowing refinement of theoretical models. However, there are still some open questions regarding the evolutionary history of white dwarf progenitors, the physics of white dwarf cooling, and their pulsational properties that need to be addressed. Once this is done, white dwarfs will constitute the best studied class of stars, allowing the astronomical community to use them as tracers of the evolution of the Galaxy.



Acknowledgements Part of this work was supported by the AGENCIA grant BID 1728/OC-AR, by MCINN grants AYA2008–04211–C02–01 and AYA08–1839/ESP, and by AGAUR grants SGR1002/2009 and SGR15/2009 of the Generalitat de Catalunya. LGA also acknowledges the AGAUR of the Generalitat de Catalunya for a PIV grant.

References

- Abrikosov AA (1961) Some properties of strongly compressed matter. Soviet Phys JETP 12:1254–1259
- Adams WS (1915) The spectrum of the companion of Sirius. Publ Astronom Soc Pac 27:236-237
- Adams WS (1925) The relativity displacement of the spectral lines in the companion of Sirius. Proc Natl Acad Sci 11:382–387
- Aizenman M, Smeyers P, Weigert A (1977) Avoided crossing of modes of non-radial stellar oscillations. Astron Astrophys 54:41–46
- Alcock C, Allsman RA, Alves D et al. (1995) First observation of parallax in a gravitational microlensing event. Astrophys J Lett 454:L125–L128
- Alcock C, Allsman RA, Alves D et al (1997) The MACHO project large magellanic cloud microlensing results from the first two years and the nature of the Galactic dark halo. Astrophys J 486:697–726
- Alcock C, Allsman RA, Alves D et al. (2000) Binary microlensing events from the MACHO project. Astrophys J 541:270–297
- Althaus LG, Benvenuto OG (2000) Diffusion in helium white dwarf stars. Mon Not R Astron Soc 317:952–964
- Althaus LG, Serenelli AM, Benvenuto OG (2001) Diffusion and the occurrence of hydrogen-shell flashes in helium white dwarf stars. Mon Not R Astron Soc 323:471–483
- Althaus LG, Serenelli AM, Córsico AH, Montgomery MH (2003) New evolutionary models for massive ZZ Ceti stars. I. First results for their pulsational properties. Astron Astrophys 404:593–609
- Althaus LG, Serenelli AM, Panei JA, Córsico AH, García-Berro E, Scóccola CG (2005a) The formation and evolution of hydrogen-deficient post-AGB white dwarfs: the emerging chemical profile and the expectations for the PG 1159-DB-DQ evolutionary connection. Astron Astrophys 435:631–648
- Althaus LG, Miller Bertolami MM, Córsico AH, García-Berro E, Gil-Pons P (2005b) The formation of DA white dwarfs with thin hydrogen envelopes. Astron Astrophys 440:L1–L4
- Althaus LG, Córsico AH, Kepler SO, Miller Bertolami MM (2008a) On the systematics of asteroseismological mass determinations of PG 1159 stars. Astron Astrophys 478:175–180
- Althaus LG, Córsico AH, Miller Bertolami MM, García-Berro E, Kepler SO (2008b) Evidence of thin helium envelopes in PG 1159 stars. Astrophys J Lett 677:L35–L38
- Althaus LG, Panei JA, Miller Bertolami MM et al. (2009a) New evolutionary sequences for hot H-deficient white dwarfs on the basis of a full account of progenitor evolution. Astrophys J 704:1605–1615
- Althaus LG, García-Berro E, Córsico AH, Miller Bertolami MM, Romero AD (2009b) On the formation of hot DQ white dwarfs. Astrophys J Lett 693:L23–L26
- Althaus LG, Córsico AH, Torres S, García-Berro E (2009c) On the origin of white dwarfs with carbon-dominated atmospheres: the case of H1504+65. Astron Astrophys 494:1021–1024
- Althaus LG, Córsico AH, Bischoff-Kim A, Romero AD, Renedo I, García-Berro E, Miller Bertolami MM (2010a) New chemical profiles for the asteroseismology of ZZ Ceti stars. Astrophys J 717:897–907
- Althaus LG, García-Berro E, Renedo I, Isern J, Córsico AH, Rohrmann RD (2010b) Evolution of white dwarf stars with high-metallicity progenitors: the role of ²²Ne diffusion. Astrophys J 719:612–621
- Anderson W (1929) Gewöhnliche materie und strahlende energie als verschiedene Phasen eines und desselben Grundstoffes. Z Phys 54:433-444
- Baglin A, Schatzman E (1969) Low-luminosity stars. Gordon and Breach Science Publishers, New York 385
- Barlow BN, Dunlap BH, Rosen R, Clemens JC (2008) Two new variable Hot DQ stars. Astrophys J 688:L95 Barstow MA (2006) The importance of UV observations for the study of white dwarfs and the local interstellar medium. The Ultraviolet Universe. Stars from Birth to Death. IAU Joint Discussion 4 XXVI IAU General Assembly, Prague, 39
- Beauchamp A, Wesemael F, Bergeron P, Fontaine G, Saffer RA, Liebert J, Brassard P (1999) Spectroscopic studies of DB white dwarfs: the instability strip of the pulsating DB (V777 Herculis) stars.. Astrophys J 516:887–891



- Becker AC, Rest A, Stubbs C et al. (2005) The SuperMACHO microlensing survey. IAU Symp 225:357–362 Bedin LR, King IR, Anderson J, Piotto G, Salaris M, Cassisi S, Serenelli AM (2008) Reaching the end of the white dwarf cooling sequence in NGC 6791. Astrophys J 678:1279–1291
- Benvenuto OG, De Vito MA (2005) The formation of helium white dwarfs in close binary systems-II. Mon Not R Astron Soc 362:891–905
- Benvenuto OG, Córsico AH, Althaus LG, Serenelli AM (2002) Time-dependent diffusion in pulsating white dwarf stars: asteroseismology of G117-B15A. Mon Not R Astron Soc 332:399–408
- Bergeron P, Wesemael F, Fontaine G (1991) Synthetic spectra and atmospheric properties of cool DA white dwarfs. Astrophys J 367:253–269
- Bergeron P, Wesemael F, Lamontagne R, Fontaine G, Saffer RA, Allard NF (1995) Optical and ultraviolet analyses of ZZ Ceti stars and study of the atmospheric convective efficiency in DA white dwarfs. Astrophys J 449:258–279
- Bergeron P, Leggett SK, Ruiz M-T (2001) Photometric and spectroscopic analysis of cool white dwarfs with trigonometric parallax measurements. Astrophys J Suppl 133:413–449
- Bergeron P, Fontaine G, Billères M, Boudreault S, Green EM (2004) On the purity of the ZZ Ceti instability strip: discovery of more pulsating DA dhite dwarfs on the basis of optical spectroscopy. Astrophys J 600:404–408
- Bischoff-Kim A (2009) Asteroseismological Analysis of rich pulsating white dwarfs. Am Inst Phys Conf Ser 1170:621
- Bischoff-Kim A, Montgomery MH, Winget DE (2008a) Fine grid asteroseismology of G117-B15A and R548. Astrophys J 675:1505–1511
- Bischoff-Kim A, Montgomery MH, Winget DE (2008b) Strong limits on the DFSZ axion mass with G117-B15A. Astrophys J 675:1512–1517
- Bognár Zs, Paparó M, Bradley PA, Bischoff-Kim A (2009) Characterizing the pulsations of the ZZ Ceti star KUV 02464+3239. Mon Not R Astron Soc 399:1954–1963
- Bond HE, Ciardullo R (1993) 403: NATO ASI Series,. Kluwer, Dordrecht OSC 491
- Bond HE, Meakes MG (1990) The pulsating nucleus of the planetary nebula Longmore 4. Astron J 100:788–792
- Bond HE, Kawaler SD, Ciardullo R et al. (1996) Asteroseismological observations of the central star of the planetary nebula NGC 1501. Astron J 112:2699–2711
- Bradley PA (1996) Theoretical models for asteroseismology of DA white dwarf stars. Astrophys J 468:350–368
- Bradley PA (1998) Asteroseismological constraints on the structure of the ZZ Ceti stars G117-B15A and R548 . Astrophys J Suppl 116:307–319
- Bradley PA (2001) Asteroseismological constraints on the structure of the ZZ Ceti stars L19-2 and GD 165. Astrophys J 552:326–339
- Bradley PA (2006) Preliminary seismology of the DA white dwarf G 185-32. Mem Soc Astron Italiana 77:437-438
- Bradley PA, Dziembowski WA (1996) A theoretical analysis of pulsation driving in PG 1159 Stars. Astrophys J 462:376–385
- Bradley PA, Kleinman SJ (1997) 214: White dwarfs. Kluwer, Dordrecht OSC 445
- Bradley PA, Winget DE (1994a) Hot or not? Theoretical blue edges for DA and DB white dwarfs models. Astrophys J 421:236–244
- Bradley PA, Winget DE (1994b) An asteroseismological determination of the structure of the DBV white dwarf GD 358. Astrophys J 430:850–857
- Bradley PA, Winget DE, Wood MA (1993) The potential for asteroseismology of DB white dwarf stars. Astrophys J 406:661–673
- Branch D, Livio M, Yungelson L, Boffi F, Baron E (1995) In search of the progenitors of type IA supernovae. Publ Astron Soc Pac 107:1019–1029
- Brassard P, Fontaine G, Wesemael F, Kawaler SD, Tassoul M (1991) Adiabatic properties of pulsating DA white dwarfs. I the treatment of the Brunt-Vaisala frequency and the region of period formation. Astrophys J 367:601–611
- Brassard P, Fontaine G, Wesemael F, Hansen CJ (1992a) Adiabatic properties of pulsating DA white dwarfs. II—mode trapping in compositionally stratified models. Astrophys J Suppl 80:369–401
- Brassard P, Pelletier C, Fontaine G, Wesemael F (1992b) Adiabatic properties of pulsating DA white dwarfs. III—a finite-element code for solving nonradial pulsation equations. Astrophys J Suppl 80:725–752



- Brassard P, Fontaine G, Wesemael F, Talon A (1993) 403: White dwarfs: advances in observation and theory. Kluwer, Dordrecht OSC 485
- Brassard P, Fontaine G, Wesemael F (1995) The modeling of energy distributions and light curves of ZZ Ceti stars. 1: basic theory and semianalytic expressions for the emergent flux. Astrophys J Suppl 96:545–580
- Brickhill AJ (1991) The pulsations of ZZ Ceti stars. III—the driving mechanism. Mon Not R Astron Soc 251:673–680
- Brown TM, Gilliland RL (1994) Asteroseismology. Annu Rev Astron Astrophys 32:37-82
- Camacho J, Torres S, Isern J, Althaus LG, García–Berro E (2007) The contribution of oxygen-neon white dwarfs to the MACHO content of the Galactic halo. Astron Astrophys 471:151–158
- Casewell SL, Dobbie PD, Napiwotzki R, Burleigh MR, Barstow MA, Jameson RF (2009) High-resolution optical spectroscopy of Praesepe white dwarfs. Mon Not R Astron Soc 395:1795–1804
- Castanheira BG, Kepler SO (2008) Seismological studies of ZZ Ceti stars—I. The model grid and the application to individual stars. Mon Not R Astron Soc 385:430–444
- Castanheira BG, Kepler SO (2009) Seismological studies of ZZ Ceti stars—II. Application to the ZZ Ceti class. Mon Not R Astron Soc 396:1709–1731
- Castanheira BG, Kepler SO, Handler G, Koester D (2006) Analysis of IUE spectra of helium-rich white dwarf stars. Astron Astrophys 450:331–337
- Castanheira BG, Kepler SO, Costa AFM et al. (2007) Towards a pure ZZ Ceti instability strip. Astron Astrophys 462:989–993
- Catalán S, Isern J, García-Berro E, Ribas I (2008) The initial-final mass relationship of white dwarfs revisited: effect on the luminosity function and mass distribution. Mon Not R Astron Soc 387:1693–1706
- Chandrasekhar S (1931) The maximum mass of ideal white dwarfs. Astrophys J 74:81–82
- Chandrasekhar S (1939) An introduction to the study of stellar structure. University of Cambridge, Cambridge
- Chanmugam G (1972) White dwarfs-pulsation periods explained in terms of non-radial oscillations and gravity modes. Nature 236:83–86
- Charpinet S, Fontaine G, Brassard P (2009) Seismic evidence for the loss of stellar angular momentum before the white-dwarf stage. Nature 461:501–503
- Ciardullo R, Bond HE (1996) A survey for pulsations in O VI nuclei of planetary nebulae. Astron J 111:2332–2348
- Clemens JC (1993) The pulsation properties of the DA white dwarf variables. Balt A 2:407
- Clemens JC, van Kerkwijk MH, Wu Y (2000) Mode identification from time-resolved spectroscopy of the pulsating white dwarf G29-38. Mon Not R Astron Soc 314:220–228
- Córsico AH, Althaus LG (2005) Can pulsating PG 1159 stars place constraints on the occurrence of core overshooting?. Astron Astrophys 439:L31–L34
- Córsico AH, Althaus LG (2006) Asteroseismic inferences on GW Virginis variable stars in the frame of new PG 1159 evolutionary models. Astron Astrophys 458:863–881
- Córsico AH, Althaus LG, Benvenuto OG, Serenelli AM (2001a) New DA white dwarf evolutionary models and their pulsational properties. Astron Astrophys 380:L17–L20
- Córsico AH, Benvenuto OG, Althaus LG, Isern J, García-Berro E (2001b) The potential of the variable DA white dwarf G117-B15A as a tool for fundamental physics. New Astron 6:197–213
- Córsico AH, Althaus LG, Benvenuto OG, Serenelli AM (2002a) The mode trapping properties of full DA white dwarf evolutionary models. Astron Astrophys 387:531–549
- Córsico AH, Benvenuto OG, Althaus LG, Serenelli AM (2002b) The effects of element diffusion on the pulsational properties of variable DA white dwarf stars. Mon Not R Astron Soc 332:392–398
- Córsico AH, Althaus LG, Miller Bertolami MM (2006) New nonadiabatic pulsation computations on full PG 1159 evolutionary models: the theoretical GW Virginis instability strip revisited. Astron Astrophys 458:259–267
- Córsico AH, Althaus LG, Miller Bertolami MM, Werner K (2007a) Asteroseismological constraints on the pulsating planetary nebula nucleus (PG 1159-type) RX J2117.1+3412. Astron Astrophys 461:1095– 1102
- Córsico AH, Miller Bertolami MM, Althaus LG, Vauclair G, Werner K (2007b) Asteroseismological constraints on the coolest GW Virginis variable star (PG 1159-type) PG 0122+200. Astron Astrophys 475:619–627



- Córsico AH, Althaus LG, Kepler SO, Costa JES, Miller Bertolami MM (2008) Asteroseismological measurements on PG 1159-035, the prototype of the GW Virginis variable stars. Astron Astrophys 478:869–881
- Córsico AH, Althaus LG, Miller Bertolami MM, García-Berro E (2009a) Revisiting the theoretical DBV (V777 Her) instability strip: the MLT theory of convection. J Phys Conf Ser 172:12075–12079
- Córsico AH, Althaus LG, Miller Bertolami MM, García-Berro E (2009b) Asteroseismology of hot prewhite dwarf stars: the case of the DOV stars PG 2131+066é9 and PG 1707+427, and the PNNV star NGC 1501. Astron Astrophys 499:257–266
- Córsico AH, Althaus LG, Miller Bertolami MM, González Pérez JM, Kepler SO (2009c) On the possible existence of short-period g-mode instabilities powered by nuclear-burning shells in post-asymptotic giant branch H-deficient (PG1159-Type) stars. Astrophys J 701:1008–1014
- Córsico AH, Romero AD, Althaus LG, García-Berro E (2009d) Hot C-rich white dwarfs: testing the DB-DQ transition through pulsations. Astron Astrophys 506:835–843
- Costa JES, Kepler SO (2008) The temporal changes of the pulsational periods of the pre-white dwarf PG 1159-035. Astron Astrophys 489:1225–1232
- Costa JES, Kepler SO, Winget DE et al. (2008) The pulsation modes of the pre-white dwarf PG 1159-035. Astron Astrophys 477:627–640
- Cowling TG (1941) The non-radial oscillations of polytropic stars. Mon Not R Astron Soc 101:367–375

Cowling TG, Newing RA (1949) The oscillations of a rotating star. Astrophys J 109:149-158

Cox JP (1980) Theory of stellar pulsation. Princeton University Press, Princeton

Cox AN (2003) A pulsation mechanism for GW virginis variables. Astrophys J 585:975–982

D'Antona F, Mazzitelli I (1989) The fastest evolving white dwarfs. Astrophys J 347:934–949

D'Antona F, Mazzitelli I (1990) Cooling of white dwarfs. Annu Rev Astron Astrophys 28:139-181

DeGennaro S, von Hippel T, Winget DE, Kepler SO, Nitta A, Koester D, Althaus LG (2008) White dwarf luminosity and mass functions from Sloan digital sky survey spectra. Astron J 135:1–9

- Deloye CJ, Bildsten L (2002) Gravitational settling of ²²Ne in liquid white dwarf interiors: cooling and seismological effects. Astrophys J 580:1077–1090
- Díaz-Pinto A, García-Berro E, Hernanz M, Isern J, Mochkovitch R (1994) The luminosity function of massive white dwarfs. Astron Astrophys 282:86–92
- Dolez N, Vauclair G (1981) Gravity modes instability in DA white dwarfs. Astron Astrophys 102:375–385 Domínguez I, Straniero O, Tornambe A, Isern J (1996) On the formation of massive C-O white dwarfs: the lifting effect of rotation. Astrophys J 472:783–788
- Dreizler S, Heber U (1998) Spectral analyses of PG 1159 star: constraints on the GW Virginis pulsations from HST observations. Astron Astrophys 334:618–632
- Dreizler S, Werner K (1996) Spectral analysis of hot helium-rich white dwarfs. Astron Astrophys 314:217–232
- Dreizler S, Werner K, Heber U, Reid N, Hagen H (1997) The third conference on faint blue stars. L Davis, New York 303
- Driebe T, Schönberner D, Blöcker T, Herwig F (1998) The evolution of helium white dwarfs. I. The companion of the millisecond pulsar PSR J1012+5307. Astron Astrophys 339:123–133
- Dufour P, Liebert J, Fontaine G, Behara N (2007) White dwarf stars with carbon atmospheres. Nature 450:522–524
- Dufour P, Fontaine G, Liebert J, Schmidt GD, Behara N (2008a) Hot DQ white dwarfs: something different. Astrophys J 683:978–989
- Dufour P, Fontaine G, Liebert J, Williams K, Lai DK (2008b) SDSS J142625.71+575218.3: the first pulsating white dwarf with a large detectable magnetic field. Astrophys J Lett 683:L167–L170
- Dufour P et al. (2009a) A progress report on the carbon dominated atmosphere white dwarfs. J Phys Conf Ser 172:12012
- Dufour P, Green EM, Fontaine G, Brassard P, Francoeur M, Latour M (2009b) Follow-up observations of the second and third known pulsating hot DQ white dwarfs. Astrophys J 703:240–251
- Dziembowski W (1977) Light and radial velocity variations in a nonradially oscillating star. Acta Astron 27:203–211
- Dziembowski W, Koester D (1981) Excitation of gravity modes in white dwarfs with chemically stratified envelopes. Astron Astrophys 97:16–26
- Eisenstein DJ, Liebert J, Harris HC et al. (2006) A catalog of spectroscopically confirmed white dwarfs from the Sloan digital sky survey data release 4. Astrophys J Supp 167:40–58



- Faulkner J, Gribbin JR (1968) Stability and radial vibration periods of the Hamada-Salpeter white dwarf models. Nature 218:734–736
- Fontaine G, Brassard P (1994) White dwarf seismology: modeling of the light curves of ZZ Ceti stars. Astron Soc Pac Conf Ser, San Francisco 57:195–208
- Fontaine G, Brassard P (2008) The pulsating white dwarf stars. Pub Astron Soc Pac 120:1043-1096
- Fontaine G, Brassard P, Bergeron P, Wesemael F (1992) The case of G226-29—evidence for a pulsating DA white dwarf with a thick hydrogen layer?. Astrophys J 399:L91–L94
- Fontaine G, Brassard P, Bergeron P (2001) The potential of white dwarf cosmochronology. Pub Astron Soc Pac 113:409–435
- Fontaine G, Brassard P, Dufour P (2008) Might carbon-atmosphere white dwarfs harbour a new type of pulsating star?. Astron Astrophys 483:L1–L4
- Fowler RH (1926) On dense matter. Mon Not R Astron Soc 87:114-122
- Fu J-N, Vauclair G, Solheim J-E et al. (2007) Asteroseismology of the PG 1159 star PG 0122+200. Astron Astrophys 467:237–248
- Fujimoto MY (1977) On the origin of R-Type carbon stars: possibility of hydrogen mixing during helium flicker. Pub Astron Soc Pac 29:331–350
- Gänsicke BT, Koester D, Girven J, Marsh TR, Steeghs D (2010) Two white dwarfs with oxygen-rich atmospheres. Science 327:188–190
- García-Berro E, Hernanz M, Isern J, Mochkovitch R (1995) The rate of change of the gravitational constant and the cooling of white dwarfs. Mon Not R Astron Soc 277:801–810
- García-Berro E, Hernanz M, Mochkovitch R, Isern J (1988a) Theoretical white-dwarf luminosity functions for two phase diagrams of the carbon-oxygen dense plasma. Astron Astrophys 193:141–147
- García-Berro E, Hernanz M, Isern J, Mochkovitch R (1988b) Properties of high-density binary mixtures and the age of the universe from white dwarf stars. Nature 333:642–644
- García-Berro E, Torres S, Isern J, Burkert A (1999) Monte Carlo simulations of the disc white dwarf population. Mon Not R Astron Soc 302:173–188
- García–Berro E, Torres S, Isern J, Burkert A (2004) Monte Carlo simulations of the halo white dwarf population. Astron Astrophys 418:53–65
- García-Berro E, Althaus LG, Córsico AH, Isern J (2008) Gravitational settling of ²²Ne and white dwarf evolution. Astrophys J 677:473–482
- García-Berro E, Torres S, Althaus LG, Renedo I, Lorén–Aguilar P, Córsico AH, Rohrmann R, Salaris M, Isern J (2010) A white dwarf cooling age of 8Gyr for NGC 6791 from physical separation processes. Nature 465:194–196
- Gautschy A (1997) A further look into the pulsating PG 1159 stars. Astron Astrophys 320:811-822
- Gautschy A, Saio H (1995) Stellar pulsations across the HR diagram: part 1. Annu Rev Astron Astrophys 33:75–114
- Gautschy A, Saio H (1996) Stellar pulsations across the HR diagram: part 2. Annu Rev Astron Astrophys 34:551–606
- Gautschy A, Althaus LG, Saio H (2005) On the excitation of PG 1159-type pulsations. Astron Astrophys 438:1013–1020
- Gianninas A, Bergeron P, Fontaine G (2005) Toward an empirical determination of the ZZ Ceti instability strip. Astrophys J 631:1100–1112
- Gianninas A, Bergeron P, Fontaine G (2006) Mapping the ZZ Ceti instability strip: discovery of six new pulsators. Astron J 132:831–835
- $Goldman\ B,\ Afonso\ C,\ Alard\ Ch\ (2002)\ EROS\ 2\ proper\ motion\ survey:\ constraints\ on\ the\ halo\ white\ dwarfs$ $.\ Astron\ Astrophys\ 389:L69-L73$
- Goldreich P, Wu Y (1999) Gravity modes in ZZ Ceti stars. I. Quasi-adiabatic analysis of overstability. Astrophys J 511:904–915
- González Pérez JM, Solheim J-E, Kamben R (2006) A search for photometric variability of hydrogendeficient planetary-nebula nuclei. Astron Astrophys 454:527–536
- Grauer AD, Bond HE, Liebert J, Fleming TA, Green RF (1987) A search for pulsating stars similar to PG 1159-035 and K1-16. Astrophys J 323:271–279
- Green EM, Dufour P, Fontaine G, Brassard P (2009) Follow-up studies of the pulsating magnetic white dwarf SDSS J142625.71+575218.3. Astrophys J 702:1593–1603
- Guerrero J, García-Berro E, Isern J (2004) Smoothed particle hydrodynamics simulations of merging white dwarfs. Astron Astrophys 413:257–272



- Hansen BMS (1998) Old and blue white-dwarf stars as a detectable source of microlensing events. Nature 394:860–862
- Hansen BMS, Liebert J (2003) Cool white dwarfs. Annu Rev Astron Astrophys 41:465-515
- Hansen BMS, Phinney ES (1998) Stellar forensics. II—millisecond pulsar binaries. Mon Not R Astron Soc 294:569–581
- Hansen CJ, Cox JP, van Horn HM (1977) The effects of differential rotation on the splitting of nonradial modes of stellar oscillation. Astrophys J 217:151–159
- Hansen BMS, Brewer J, Fahlman GG et al. (2002) The white dwarf cooling sequence of the globular cluster Messier 4. Astrophys J Lett 574:L155–158
- Hansen BMS, Anderson J, Brewer J et al. (2007) The white dwarf cooling sequence of NGC 6397. Astrophys J 671:380–401
- Harper RVR, Rose WK (1970) Nonradial oscillations of white wwarfs, hot white dwarfs, and $10\,M_\odot$ models. Astrophys J 162:963–969
- Harris HC, Munn JA, Kilic M et al (2006) The white dwarf luminosity function from Sloan digital sky survey imaging data. Astron J 131:571–581
- Hernanz M, García-Berro E, Isern J, Mochkovitch R, Segretain L, Chabrier G (1994) The influence of crystallization on the luminosity function of white dwarfs. Astrophys J 434:652–661
- Herwig F, Blöcker T, Langer N, Driebe T (1999) On the formation of hydrogen-deficient post-AGB stars. Astron Astrophys 349:L5–L8
- Hügelmeyer SD, Dreizler S, Homeier D, Krzesiński J, Werner K, Nitta A, Kleinman SJ (2006) Spectral analyses of eighteen hot H-deficient (pre-) white dwarfs from the Sloan digital sky survey data release 4. Astron Astrophys 454:617–624
- Ibata R, Richer HB, Gilliland RL, Scott D (1999) Faint, moving objects in the Hubble deep field: components of the dark halo?. Astrophys J Lett 524:L95–L97
- Iben IJr, MacDonald J (1985) The effects of diffusion due to gravity and due to composition gradients on the rate of hydrogen burning in a cooling degenerate dwarf. I the case of a thick helium buffer layer. Astrophys J 296:540–553
- Iben IJr, MacDonald J (1986) The effects of diffusion due to gravity and due to composition gradients on the rate of hydrogen burning in a cooling degenerate dwarf. II dependence on initial metallicity and on buffer mass. Astrophys J 301:164–176
- Iben IJr, Kaler JB, Truran JW, Renzini A (1983) On the evolution of those nuclei of planetary nebulae that experience a final helium shell flash. Astrophys J 264:605–612
- Isern J, Hernanz M, Mochkovitch R, García-Berro E (1991) The role of the minor chemical species in the cooling of white dwarfs. Astron Astrophys 241:L29–L32
- Isern J, Hernanz M, García-Berro E (1992) Axion cooling of white dwarfs. Astrophys J Lett 392:L23–L25Isern J, Mochkovitch R, García-Berro E, Hernanz M (1997) The physics of crystallizing white dwarfs. Astrophys J 485:308–312
- Isern J, García-Berro E, Hernanz M, Mochkovitch R, Torres S (1998) The halo white dwarf population. Astrophys J 503:239–246
- Isern J, García–Berro E, Hernanz M, Chabrier G (2000) The energetics of crystallizing white dwarfs revisited again. Astrophys J 528:397–400
- Isern J, García-Berro E, Torres S, Catalán S (2008) Axions and the cooling of white dwarf stars. Astrophys J Lett 682:L109–L112
- Isern J, García-Berro E, Althaus LG, Córsico AH (2010) Axions and the pulsation periods of variable white dwarfs revisited. Astron Astrophys (RN) 512:A86–A89
- Itoh N, Hayashi H, Nishikawa A, Kohyama Y (1996) Neutrino energy loss in stellar interiors. VII. Pair, photo-, plasma, Bremsstrahlung, and recombination neutrino processes. Astrophys J Suppl 102:411–424
- Jones PW, Hansen CJ, Pesnell WD, Kawaler SD (1989) On the possibility of detecting weak magnetic fields in variable white dwarfs. Astrophys J 336:403–408
- Kanaan AN (1996) PhD Thesis. Univ Texas, Austin
- Kawaler SD (1987) The stellar seismology of hot white dwarfs and planetary nebula nuclei. The second conference on Faint Blue Stars. IAU Colloquium, vol 95. Davis, Schenectady, pp 297–307
- Kawaler SD (1988) The hydrogen shell game pulsational instabilities in hydrogen shell-burning planetary nebula nuclei. Astrophys J 334:220–228
- Kawaler SD (1993) Radial pulsations in DB white dwarfs?. Astrophys J 404:294–304



Kawaler SD, Bradley PA (1994) Precision asteroseismology of pulsating PG 1159 stars. Astrophys J 427:415–428

Kawaler SD, Weiss P (1990) Mode trapping in pulsating white dwarfs. Lecture notes in physics. Springer, Heidelberg 367:431

Kawaler SD, Winget DE, Iben IJr, Hansen CJ (1986a) Evolutionary period changes in variable helium-rich white dwarfs. Astrophys J 302:530–535

Kawaler SD, Winget DE, Hansen CJ, Iben IJr (1986b) The helium shell game - Nonradial g-mode instabilities in hydrogen-deficient planetary nebula nuclei. Astrophys J 306:L41–L44

Kawaler SD, O'Brien MS, Clemens JC et al. (1995) Whole earth telescope observations and seismological analysis of the pre-white dwarf PG 2131+066. Astrophys J 450:350–363

Kawaler SD, Potter EM, Vuĉković M et al. (2004) Whole earth telescope observations of the pulsating hot white dwarf PG 1707 + 427. Astron Astrophys 428:969–981

Kawka A, Vennes S (2009) A new extremely low-mass white dwarf in the NLTT catalogue. Astron Astrophys 506:L25–L28

Kepler SO (2009) New advances in helio- and asteroseismology. IAU Joint Discussion 11 XXVII IAU General Assembly, Rio de Janeiro

Kepler SO, Nather RE, McGraw JT, Robinson EL (1982) The pulsation periods of the pulsating white dwarf G117-B15A. Astrophys J 254:676–682

Kepler SO, Robinson EL, Koester D, Clemens JC, Nather RE, Jiang XJ (2000) Mode identification of pulsating white dwarfs using the Hubble space telescope. Astrophys J 539:379–391

Kepler SO, Costa JES, Castanheira BG et al. (2005) Measuring the evolution of the most stable optical clock G 117-B15A. Astrophys J 634:1311–1318

Kepler SO, Kleinman SJ, Nitta A, Koester D, Castanheira BG, Giovannini O, Costa AFM, Althaus LG (2007) White dwarf mass distribution in the SDSS. Mon Not R Astron Soc 375:1315–1324

Kilic M, Mendez RA, von Hippel T, Winget DE (2005) Faint blue objects in the Hubble deep field-south revealed: white dwarfs, subdwarfs, and quasars. Astrophys J 633:1126–1141

Kilkenny D, O'Donoghue D, Crause LA, Hambly N, MacGillivray H (2009) Two new pulsating DB Stars from the EC survey, EC 04207-4748 and EC 05221-4725. Mon Not R Astron Soc 397:453–457

Kippenhahn R, Weigert A (1990) Stellar structure and evolution. Springer, Berlin

Kirshnitz DA (1960) Soviet Phys JETP 11:365

Kleinman SJ, Harris HC, Eisenstein DJ et al. (2004) A catalog of spectroscopically identified white dwarf stars in the first data release of the Sloan digital sky survey. Astrophys J 607:426–444

Koester D (1972) Outer envelopes and cooling of white dwarfs. Astron Astrophys 16:459-470

Koester D (1978) Virial theorem, energy content, and mass-radius-relation for white dwarfs. Astron Astrophys 64:289–294

Koester D (2002) White dwarfs: recent developments. Astron Astrophys Rev 11:33-66

Koester D, Allard NF (2000) The ZZ Ceti instability strip revisited. Balt Astron 9:119-124

Koester D, Chanmugam G (1990) Physics of white dwarf stars. Rep Prog Phys 53:837–915

Koester D, Voss B, Napiwotzki R et al. (2009) High-resolution UVES/VLT spectra of white dwarfs observed for the ESO SNIa progenitor survey. III. DA white dwarfs. Astron Astrophys 505:441–462

Koesterke L, Dreizler S, Rauch T (1998) On the mass-loss of PG1159 stars. Astron Astrophys 330:1041–1046

Kotak R (2008) Progenitors of type Ia supernovae. Astron Soc Pac Conf Ser 401:150

Kotak R, van Kerkwijk MH, Clemens JC (2002a) Time-resolved optical spectroscopy of the pulsating DA white dwarf HS 0507 + 0434B. New constraints on mode identification and pulsation properties. Astron Astrophys 388:219–234

Kotak R, van Kerkwijk MH, Clemens JC, Bida TA (2002b) Pulsating or not? A search for hidden pulsations below the red edge of the ZZ Ceti instability strip. Astron Astrophys 391:1005–1012

Kotak R, van Kerkwijk MH, Clemens JC, Koester D (2003) A new look at the pulsating DB white dwarf GD 358: Line-of-sight velocity measurements and constraints on model atmospheres. Astron Astrophys 397:1043–1055

Kotak R, van Kerkwijk MH, Clemens JC (2004) A puzzling periodicity in the pulsating DA white dwarf G 117-B15A. Astron Astrophys 413:301–308

Lamb DQ, Van Horn HM (1975) Evolution of crystallizing pure C-12 white dwarfs. Astrophys J 200:306–323

Landolt AU (1968) A new short-period blue variable. Astrophys J 153:151-164



- Lasker BM, Hesser JE (1969) High-frequency stellar oscillations. II. G44-32: a new short-period blue variable star. Astrophys J Lett 158:L171–L173
- Lasker BM, Hesser JE (1971) High-frequency stellar oscillations.VI. R548, a periodically variable white dwarf. Astrophys J Lett 163:L89–L93
- Lasserre T, Afonso C, Albert JN et al. (2000) Not enough stellar mass Machos in the Galactic halo. Astron Astrophys 355:L39–L42
- Ledoux PJ (1951) The nonradial oscillations of gaseous stars and the problem of Beta Canis Majoris. Astrophys J 114:373–384
- Ledoux PJ, Sauvenier-Goffin E (1950) The vibrational stability of white dwarfs. Astrophys J 111:611–624 Liebert J, Bergeron P, Holberg J (2005) The Formation rate and mass and luminosity functions of DA white dwarfs from the Palomar green survey. Astrophys J Supp 156:47–68
- Lorén-Aguilar P, Isern J, García-Berro E (2009) High-resolution smoothed particle hydrodynamics simulations of the merger of binary white dwarfs. Astron Astrophys 500:1193–1205
- Luyten WM (1922) The mean parallax of early-type stars of determined proper motion and apparent magnitude. Pub Astron Soc Pac 34:156–160
- Madej J, Nalezyty M, Althaus LG (2004) Mass distribution of DA white dwarfs in the first data release of the Sloan digital sky survey. Astron Astrophys 419:L5–L8
- Marsh TR, Dhillon VS, Duck SR (1995) Low-mass white dwarfs need friends five new double-degenerate close binary stars. Mon Not R Astron Soc 275:828–840
- McGraw JT (1979) The physical properties of the ZZ Ceti stars and their pulsations. Astrophys J 229:203–211
- McGraw JT, Robinson EL (1976) High-speed photometry of luminosity-variable DA dwarfs: R808, GD 99, and G 117-B15A. Astrophys J Lett 205:L155–L158
- McGraw JT, Liebert J, Starrfield SG, Green R (1979) A new, hot, non-DA pulsating degenerate. White dwarfs and variable degenerate stars. University of Rochester, Rochester 377–381
- Méndez RA, Minniti D (2000) Faint blue objects on the Hubble deep field north and south as possible nearby old halo white dwarfs. Astrophys J 529:911–916
- Méndez RA, Ruiz MT (2001) The luminosity function of magnitude and proper-motion-selected samples: the case of white dwarfs.. Astrophys J 547:252–262
- Mestel L (1952) On the theory of white dwarf stars. I. The energy sources of white dwarfs. Mon Not R Astron Soc 112:583-597
- Metcalfe TS (2005) Lessons for asteroseismology from white dwarf stars. Astrophys J 26:273-281
- Metcalfe TS, Nather RE, Winget DE (2000) Genetic-algorithm-based asteroseismological analysis of the DBV white dwarf GD 358. Astrophys J 545:974–981
- Metcalfe TS, Winget DE, Charbonneau P (2001) Preliminary constraints on 12 C(α , γ) 16 O from white dwarf seismology. Astrophys J 557:1021–1027
- Metcalfe TS, Salaris ME, Winget DE (2002) Measuring 12 C(α , γ) 16 O from white dwarf asteroseismology. Astrophys J 573:803–811
- Miller Bertolami MM, Althaus LG (2006) Full evolutionary models for PG 1159 stars. Implications for the helium-rich O(He) stars. Astron Astrophys 454:845–854
- Miller Bertolami MM, Althaus LG, Córsico AH (2005) The formation of DA white dwarfs with thin hydrogen envelopes through a late thermal pulse. Bol Asoc Arg Astron 48:185–191
- Miller Bertolami MM, Althaus LG, Serenelli AM, Panei JA (2006) New evolutionary calculations for the born again scenario. Astron Astrophys 449:313–326
- Mochkovitch R (1983) Freezing of a carbon-oxygen white dwarf. Astron Astrophys 122:212-218
- Montgomery MH (2005) A new technique for probing convection in pulsating white dwarf stars. Astrophys J 633:1142–1149
- Montgomery MH (2008) What we can learn from the light curves of GD 358 and PG 1351+489. Commun Asteroseismol 154:38–48
- Montgomery MH, Metcalfe TS, Winget DE (2003) The core/envelope symmetry in pulsating stars. Mon Not R Astron Soc 344:657–664
- Montgomery MH, Williams KA, Winget DE, Dufour P, DeGennaro S, Liebert J (2008) SDSS J142625.71+575218.3: a prototype for a new class of variable white dwarf. Astrophys J Lett 678:L51–L54
- Mukadam AS, Mullally F, Nather RE et al. (2004) Thirty-five new pulsating DA white dwarf stars. Astrophys J 607:982–998



- Mukadam AS, Montgomery MH, Winget DE, Kepler SO, Clemens JC (2006) Ensemble characteristics of the ZZ Ceti stars. Astrophys J 640:956–965
- Mullally F, Winget DE, DeGennaro S, Jeffery E, Thompson SE, Chandler D, Kepler SO (2008) Limits on planets around pulsating white dwarf stars. Astrophys J 676:573–583
- Muraki Y, Sumi T, Abe F et al. (1999) Search for Machos by the MOA collaboration. Prog Theor Phys Suppl 133:233–246
- Nagel T, Werner K (2004) Detection of non-radial g-mode pulsations in the newly discovered PG 1159 star HE 1429-1209. Astron Astrophys 426:L45–L48
- Nather RE, Winget DE, Clemens JC, Hansen CJ, Hine BP (1990) The whole earth telescope a new astronomical instrument. Astrophys J 361:309–317
- Nitta A, Kepler SO, Winget DE et al (1998) HST observation of GD 358. Balt Astron 7:203-209
- Nitta A, Kleinman SJ, Krzesinski J et al. (2009) New pulsating DB white dwarf stars from the Sloan digital sky survey. Astrophys J 690:560–565
- O'Brien MS (2003) Old pulsators: white dwarfs and their immediate precursors. Astrophys Space Sci 284:45–52
- O'Brien MS, Kawaler SD (2000) The predicted signature of neutrino emission in observations of pulsating pre-white dwarf stars. Astrophys J 539:372–378
- Ostriker JP, Tassoul J-L (1968) Pulsation periods of rotating white dwarf models. Nature 219:577-579
- Pekeris CL (1938) Nonradial oscillations of stars. Astrophys J 88:189-199
- Pfeiffer B, Vauclair G, Dolez N et al. (1996) Whole earth telescope observations and seismological analysis of the cool ZZ Ceti star GD 154. Astron Astrophys 314:182–190
- Prada Moroni PG, Straniero O (2009) Very low-mass white dwarfs with a C-O core. Astron Astrophys 507:1575–1583
- Quirion P-O, Fontaine G, Brassard P (2004) On the driving mechanism and the coexistence of variable and nonvariable stars in the domain of the pulsating PG 1159 stars. Astrophys J 610:436–441
- Quirion P-O, Fontaine G, Brassard P (2007) Mapping the instability domains of GW Vir stars in the effective temperature-surface gravity diagram. Astrophys J Suppl 171:219–248
- Raffelt GG (1996) Stars as laboratories for fundamental physics: the astrophysics of neutrinos, axions, and other weakly interacting particles. University of Chicago Press, Chicago
- Rauch T, Reiff E, Werner K, Herwig F, Koesterke L, Kruk JW (2006) On the Evolutionary status of extremely hot helium stars—are O(He) stars successors of RCrB stars?. Astron Soc Pac Conf Ser, San Francisco 348:194–196
- Reed MD, Kawaler SD, O'Brien MS (2000) PG 2131+066: a test of pre-white dwarf asteroseismology. Astrophys J 545:429–434
- Renedo I, Althaus LG, Miller Bertolami MM, Romero AD, Córsico AH, Rohrmann RD, García-Berro E (2010) New cooling sequences for old white dwarfs. Astrophys J 717:183–195
- Richer HB, Fahlman GG, Ibata RA et al (1997) White dwarfs in globular clusters: Hubble space telescope observations of M4. Astrophys J 484:741–760
- Richer HB, Anderson J, Brewer J, Davis S, Fahlman GG (2006) Probing the faintest stars in a globular star cluster. Science 313:936–940
- Ritossa C, García-Berro E, Iben IJr (1996) n the evolution of stars that form electron-degenerate cores processed by carbon burning. II. Isotope abundances and thermal pulses in a $10\,M_\odot$ model with an ONe core and applications to long-period variables, classical novae, and accretion-induced collapse. Astrophys J 460:489–505
- Ritossa C, García-Berro E, Iben IJr (1999) On the evolution of stars that form electron-degenerate cores processed by carbon burning. V. Shell convection sustained by helium burning, transient neon burning, dredge-out, URCA cooling, and other properties of an 11 *M*⊙ population I model star. Astrophys J 515:381–397
- Robinson EL, Nather RE, McGraw JT (1976) The photometric properties of the pulsating white dwarf R548. Astrophys J 210:211–219
- Robinson EL, Kepler SO, Nather RE (1982) Multicolor variations of the ZZ Ceti stars. Astrophys J 259:219–231
- Robinson EL, Mailloux TM, Zhang E, Koester D, Stiening RF et al. (1995) The pulsation index, effective temperature, and thickness of the hydrogen layer in the pulsating DA white dwarf G117-B15A. Astrophys J 438:908–916
- Rohrmann RD (2001) Hydrogen-model atmospheres for white dwarf stars. Mon Not R Astron Soc 323:699–712



- Rohrmann RD, Serenelli AM, Althaus LG, Benvenuto OG (2002) Improved synthetic spectra of helium-core white dwarf stars. Mon Not R Astron Soc 335:499–511
- Russell HN (1914) Relations between the spectra and other characteristics of the stars. Pop Astron 22:275–294
- Saio H (1996) Linear models for hydrogen-deficient star pulsations. Astron Soc Pac Conf Ser, San Francisco 96:361–373
- Saio H, Jeffery CS (2000) The evolution of a rapidly accreting helium white dwarf to become a low-luminosity helium star. Mon Not R Astron Soc 313:671–677
- Saio H, Winget DE, Robinson EL (1983) Pulsation properties of DA white dwarfs radial mode instabilities. Astrophys J 265:982–995
- Salaris M, Serenelli AM, Weiss A, Miller Bertolami MM (2009) Semi-empirical white dwarf initial-final mass relationships: a thorough analysis of systematic uncertainties due to stellar evolution models. Astrophys J 692:1013–1032
- Salaris M, Domínguez I, García-Berro E, Hernanz M, Isern J, Mochkovitch R (1997) The cooling of CO white dwarfs: influence of the internal chemical distribution. Astrophys J 486:413–419
- Salpeter EE (1961) Energy and pressure of a zero-temperature plasma. Astrophys J 134:669-682
- Sarna MJ, Antipova J, Ergma E (1999) Cooling curves and initial models for low-mass white dwarfs ($<0.25\,M_{\odot}$) with helium core. Astron Soc Pac Conf Ser, San Franciso 169:400–407
- Saumon D , Jacoboson SB (1999) Pure hydrogen model atmospheres for very cool white dwarfs. Astrophys J 511:L107–L110
- Saumon D, Bergeron P, Lunine JI, Hubbard WB, Burrows A (1994) Cool zero-metallicity stellar atmospheres. Astrophys J 424:333–344
- Sauvenier-Goffin E (1949) La stabilité dynamique des Naines blanches. Annales d'Astrophysique 12:39–51 Schmidt M (1959) The rate of star formation. Astrophys J 129:243–258
- Schönberner D (1979) Asymptotic giant branch evolution with steady mass loss. Astrons Astrophys 79:108–114
- Segretain L, Chabrier G, Hernanz M, García-Berro E, Isern J, Mochkovitch R (1994) Cooling theory of crystallized white dwarfs. Astrophys J 434:641–651
- Shaviv G, Kovetz A (1976) The cooling of carbon-oxygen white dwarfs. Astron Astrophys 51:383-391
- Siess L (2007) Evolution of massive AGB stars. II. Model properties at non-solar metallicity and the fate of Super-AGB stars. Astron Astrophys 476:893–909
- Silvotti R, Dreizler S, Handler G, Jiang XJ (1999) The photometric behaviour of the peculiar PG 1159 star HS 2324+3944 at high frequency resolution. Astron Astrophys 342:745–755
- Silvotti R, Fontaine G, Pavlov M, Marsh TR, Dhillon VS, Littlefair SP (2007) Search for p-mode pulsations in DA white dwarfs with VLT-ULTRACAM. Astron Soc Pac Conf Ser, San Francisco 372:593
- Solheim J-E, Vauclair G, Mukadam AS, Janulis R, Dobrovolskas V (2007) Abell 43: longest period planetary nebula nucleus variable. Astron Astrophys 468:1057–1061
- Stanghellini L, Cox AN, Starrfield S (1991) Post-asymptotic giant branch nonradial instability strips. Astrophys J 383:766–778
- Starrfield S, Cox AN, Hodson SW, Pesnell WD (1983) The discovery of nonradial instability strips for hot, evolved stars. 268:L27–L32
- Starrfield S, Cox AN, Kidman RB, Pesnell WD (1984) Nonradial instability strips based on carbon and oxygen partial ionization in hot, evolved stars. Astrophys J 281:800–810
- Starrfield S, Cox AN, Kidman RB, Pesnell WD (1985) An analysis of nonradial pulsations of the central star of the planetary nebula K1-16. Astrophys J Lett 293:L23–L27
- Stevenson DJ (1980) A eutectic in carbon-oxygen white dwarfs?. J Phys Colloq 41: C2/61-64
- Stoner EC (1930) The equilibrium of dense stars. Philos Mag 9:944–963
- Straniero O, Domínguez I, Imbriani G, Piersanti L (2003) The chemical composition of white dwarfs as a test of convective efficiency during core helium burning. Astrophys J 583:878–884
- Tassoul M (1980) Asymptotic approximations for stellar nonradial pulsations. Astrophys J Suppl 43:469–490
- Tassoul M, Fontaine G, Winget DE (1990) Evolutionary models for pulsation studies of white dwarfs. Astrophys J Suppl 72:335–386
- Thompson SE, van Kerkwijk MH, Clemens JC (2008) Deciphering the pulsations of G 29-38 with optical time series spectroscopy. Mon Not R Astron Soc 389:93–101
- Tisserand P, Le Guillou L, Afonso C et al. (2007) Limits on the Macho content of the Galactic Halo from the EROS-2 Survey of the Magellanic Clouds. Astron Astrophys 469:387–404



- Torres S, García–Berro E, Isern J (1998) Neural network identification of halo white dwarfs. Astrophys J Lett 508:L71–L74
- Torres S, García–Berro E, Burkert A, Isern J (2001) The impact of a merger episode in the galactic disc white dwarf population. Mon Not R Astron Soc 328:492–500
- Torres S, García–Berro E, Burkert A, Isern J (2002) High-proper-motion white dwarfs and halo dark matter. Mon Not R Astron Soc 336:971–978
- Torres S, Camacho J, Isern J, García–Berro E (2008) The contribution of red dwarfs and white dwarfs to the halo dark matter. Astron Astrophys 486:427–435
- Udalski A, Szymanski M, Kaluzny J, Kubiak M (1994) The optical gravitational lensing experiment. Journal of the 1993 Season Observatioin. Acta Astron 44:1–20
- Unglaub K, Bues I (2000) The chemical evolution of hot white dwarfs in the presence of diffusion and mass loss. Astron Astrophys 359:1042–1058
- Unno W, Osaki Y, Ando H, Saio H, Shibahashi H (1989) Non-radial oscillations of stars. University of Tokyo Press, Tokyo
- van Horn HM (1968) Crystallization of white dwarfs. Astrophy J 151:227-238
- van Kerkwijk MH, Clemens JC, Wu Y (2000) Surface motion in the pulsating DA white dwarf G29-38. Mon Not R Astron Soc 314:209–219
- van Kerkwijk MH et al. (2005) Optical studies of companions to millisecond pulsars. Astron Soc Pac Conf Ser, San Franciso 328:357–370
- Vauclair G (1971) Vibrational stability of DA white dwarfs. Astrophys Lett 9:161-164
- Vauclair G, Moskalik P, Pfeiffer B et al. (2002) Asteroseismology of RXJ 2117+3412, the hottest pulsating PG 1159 star. Astron Astrophys 381:122–150
- Vauclair G, Solheim J-E, Østensen RH (2005) Abell 43, a second pulsating "hybrid-PG 1159" star. Astron Astrophys 433:1097–1100
- Von Hippel T, Gilmore G (2000) The white dwarf cooling age of the open cluster NGC 2420. Astron J 120:1384–1395
- Von Hippel T, Jefferys WH, Scott J et al (2006) Inverting color-magnitude diagrams to access precise star cluster parameters: a Bayesian approach. Astrophys J 645:1436–1447
- Voss B, Koester D, Napiwotzki R, Christlieb N, Reimers D (2007) High-resolution UVES/VLT spectra of white dwarfs observed for the ESO SN Ia progenitor survey. II. DB and DBA stars. Astron Astrophys 470:1079–1088
- Vuille F (1998) PhD Thesis, Univ Capetown
- Warner B, Robinson EL (1972) White dwarfs-more rapid variables. Nature 239:2-7
- Weidemann V (2000) Revision of the initial-to-final mass relation. Astron Astrophys 363:647-656
- Werner K (2001) Properties of atmospheres and winds of H-deficient central stars and related objects. Astrophys Space Sci 275:27–39
- Werner K, Herwig F (2006) The elemental abundances in bare planetary nebula central stars and the shell burning in AGB stars. Publ Astron Soc Pac 118:183–204
- Werner K, Rauch T, Kruk JW (2008a) KPD0005+5106: hottest DO white dwarf much hotter than assumed. Astron Soc Pac Conf Ser, San Franciso 391:239–240
- Werner K, Rauch T, Kruk JW (2008b) Discovery of photospheric Ca X emission lines in the far-UV spectrum of the hottest known white dwarf (KPD 0005+5106). Astron Astrophys 492:L43–L47
- Winget DE (1988) Seismological investigations of compact stars. Advances in Helio- and Asteroseismology. Adv Helio-Asteroseismol IAU Symp 123:305–324
- Winget DE, Kepler SO (2008) Pulsating white dwarf stars and precision asteroseismology. Annu Rev Astron Astrophys 46:157–199
- Winget DE, van Horn HM, Hansen CJ (1981) The nature of the ZZ Ceti oscillations trapped modes in compositionally stratified white dwarfs. Astrophys J Lett 245:L33–L36
- Winget DE, van Horn HM, Tassoul M, Fontaine G, Hansen CJ, Carroll BW (1982a) Hydrogen-driving and the blue edge of compositionally stratified ZZ Ceti star models. Astrophys J Lett 252:L65–L68
- Winget DE, Robinson EL, Nather RD, Fontaine G (1982b) Photometric observations of GD 358 DB white dwarfs do pulsate. Astrophys J Lett 262:L11–L15
- Winget DE, Hansen CJ, van Horn HM (1983) Do pulsating PG1159-035 stars put constraints on stellar evolution? Nature 303:781–782
- Winget DE, Hansen CJ, Liebert J, Van Horn HM, Fontaine G, Nather RE, Kepler SO, Lamb DQ (1987) An independent method for determining the age of the universe. Astrophys J Lett 315:L77–L81



- Winget DE, Nather RE, Clemens JC et al. (1991) Asteroseismology of the DOV star PG 1159 035 with the whole earth telescope. Astrophys J 378:326–346
- Winget DE, Nather RE, Clemens JC et al. (1994) Whole earth telescope observations of the DBV white dwarf GD 358. Astrophys J 430:839–849
- Winget DE, Sullivan DJ, Metcalfe TS, Kawaler SD, Montgomery MH (2004) A strong test of electroweak theory using pulsating DB white dwarf stars as plasmon neutrino detectors. Astrophys J Lett 602:L109–L112
- Winget DE, Kepler SO, Campos F, Montgomery MH, Girardi L, Bergeron P, Williams K (2009) The physics of crystallization from globular cluster white dwarf stars in NGC 6397. Astrophys J Lett 693:L6–L10
- Xu ZW, Van Horn HM (1992) Effects of Fe/C phase separation on the ages of white dwarfs. Astrophys J 387:662–672
- Yoo J, Chanamé J, Gould A (2004) The end of the MACHO era: limits on halo dark matter from stellar halo wide binaries. Astrophys J 601:311–318
- York DG, Adelman J, Anderson JEJr et al (2000) The Sloan digital sky survey: technical summary. Astron J 120:1579–1587

